

Republic of the Philippines

COUNTRY STRATEGY AND PROGRAMME EVALUATION





Republic of the Philippines

Country Strategy and Programme Evaluation

Photos of activities supported by IFAD-financed projects in the Republic of the Philippines

Front cover: Community members in Bayyo Barangay, Bontoc Municipality, Mount Province, Cordillera Administrative Region, supported by the Second Cordillera Highland Agricultural Resource Management Project. An ancestral domain sustainable development and protection plan was prepared in this area.

Back cover: Mr Teodoro Cinco, president of Sta. Elena Irrigators Service Association: in the rice field in the communal irrigation system rehabilitated under IRPEP: Sta. Elena Barangay, Tanauan Municipality, Leyte Province, Region VIII (Eastern Visayas) (left); A bridge and farm-to-market road rehabilitated with support by CHARMP2. Bokod Municipality, Benguet Province, Cordillera Administrative Region (right).

©IFAD/Fumiko Nakai

This report is a product of staff of the Independent Office of Evaluation of IFAD and the findings and conclusions expressed herein do not necessarily reflect the views of IFAD Member States or the representatives to its Executive Board. The designations employed and the presentation of material in this publication do not imply the expression of any opinion whatsoever on the part of IFAD concerning the legal status of any country, territory, city or area or of its authorities, or concerning the delimitation of its frontiers or boundaries. The designations "developed" and "developing" countries are intended for statistical convenience and do not necessarily express a judgement about the stage reached by a particular country or area in the development process.

All rights reserved ©2017 by the International Fund for Agricultural Development (IFAD)

Foreword

This is the first country strategy and programme evaluation conducted by the Independent Office of Evaluation of IFAD in the Republic of the Philippines, covering the IFAD-Government partnership pursued under the two country strategies of 1999 and 2009.

Since 1978, IFAD has supported 15 projects and programmes in the Republic of the Philippines for a total cost of US\$771.5 million, of which IFAD contributed US\$243.7 million. IFAD's portfolio in the Philippines has been a mix of area-based projects with multi-sectoral components based on a participatory approach, and those with a sectoral focus (such as microenterprise development, irrigation and natural resources management) and with wider geographical coverage. The main target group has included upland farmers, indigenous peoples, agrarian reform beneficiaries and fishers.

The evaluation finds that IFAD-funded projects and programmes made notable achievements in crucial areas for rural poverty reduction, such as increasing crop yields through irrigated agriculture, and upgrading and rehabilitating rural infrastructure. The Philippines portfolio has actively been pursuing gender equality and women's empowerment by helping them diversify their income sources and encouraging their participation and leadership in grass-roots organizations. In general, the prospect for sustainability of benefits generated is favourable. Beyond the lending portfolio, there have been good practices in knowledge management, and effective partnerships with diverse government agencies, civil society organizations and research organizations beyond the projects and programmes.

On the other hand, the progress of the portfolio and its potential to achieve more have been held back mainly by delays in project processing and implementation. There is also room to enhance the quality of evidence from monitoring and evaluation across the portfolio, including better monitoring which groups of beneficiaries have actually been reached.

IFAD and the Government have fostered close and effective partnerships in their efforts to address rural poverty issues, and there have been achievements and good practices in some areas. But more can be done to improve performance and upgrade non-lending activities to achieve greater impact. In fact, it will be important to multiply efforts to enhance evidence-based analysis and learning to inform key policy issues and larger programmes so that good practices can be scaled up. It will also be important to strengthen partnerships with other development agencies.

This evaluation report includes the Agreement at Completion Point, which contains the evaluation's main recommendations and proposed follow-up actions, as agreed by the Government and IFAD. I hope that the results of this independent evaluation will be useful in strengthening even further the partnership for inclusive and sustainable rural development and poverty reduction in the Philippines.

Oscar A. Garcia Director

Independent Office of Evaluation of IFAD

us 5

Acknowledgements

This country strategy and programme evaluation was conducted by Fumiko Nakai, Senior Evaluation Officer, Independent Office of Evaluation of IFAD (IOE), with contributions from Derek Poate (IOE principal senior consultant – country programming and strategic issues), Maliha Hussein (IOE senior consultant – lending portfolio assessment) and Elmer Mercado (IOE consultant – natural resource management, local institutions and indigenous peoples' issues). Laure Vidaud, IOE Evaluation Assistant, provided administrative support. The evaluation benefited from an internal peer review within IOE.

IOE is grateful to IFAD's Programme Management Department – in particular, the Asia and the Pacific Division – for its collaboration in this evaluation. Deep appreciation is also due to the Government of the Philippines – particularly the National Economic Development Authority, the Departments of Agriculture, of Agrarian Reform and of Trade and Industry, and IFAD-financed project staff and partners – for the cooperation throughout the evaluation process, including organizational and logistical support for field visits by the evaluation mission, and co-organizing the national workshop held in Manila on 16 November 2016. IOE also thanks all other partners who spared time to meet with the evaluation team and share their views.

Contents

Curr	ency equivalent and measure	ii
Abbr	eviations and acronyms	ii
Мар	of IFAD-supported operations covered by the evaluation	iv
Мар	of IFAD-supported operations in the Republic of the Philippines since 1978	v
Exec	cutive summary	vi
Agre	ement at Completion Point	xvi
I.	Background A. Introduction B. Objectives, methodology and processes	1 1 1
II.	Country context and IFAD's strategy and operations for the CSPE period A. Country context B. IFAD's strategy and operations for the CSPE period	7 7 16
III.	The lending portfolio A. Project performance and rural poverty impact B. Other performance criteria C. Overall project portfolio	21 21 51 57
IV.	Non-lending activities A. Knowledge management B. Policy dialogue C. Partnership-building D. Grants E. Overall assessment	59 59 62 65 67 69
V.	Performance of partners A. IFAD B. Government	71 71 72
VI.	Synthesis of the country strategy and programme performance A. Relevance B. Effectiveness C. Overall assessment: country strategy and programme performance	75 75 78 82
VII.	Conclusions and recommendations A. Conclusions B. Recommendations	84 84 86
Anne	exes	
I. II. III.	Definition of the evaluation criteria used by IOE Ratings of IFAD lending portfolio in the Republic of the Philippines Ratings of the country strategy and programme: Republic of the	88 90
IV. V.	Philippines IFAD-supported lending operations approved since 1978 IFAD-supported grants in or covering the Philippines under implementation after 2010	91 92 93
VI. VII. VIII. IX.	Key policy and legislative framework 2009 COSOP Theory of Change 2009 COSOP Results Management Framework Analysis of IFAD investments in the 20 poorest provinces	96 98 99 102

Χ.	Overview of loan-financed projects basic information: target group,	
	objectives and components	106
XI.	Project status report ratings for selected projects 2011-2015	110
XII.	Philippines – loan-financed projects baseline studies, surveys and impact	
	assessments	115
XIII.	List of key persons met	123
XIV.	Bibliography	140

Currency equivalent and measure

Currency equivalent

Currency unit = Philippine Peso (PHP) US\$1 = PHP 47 (July 2016)

Measure

Metric system

Abbreviations and acronyms

ACPoR Annual Country Programme Review

ADB Asian Development Bank

ADSDPP ancestral domain sustainable development and protection plan

APR Asia and the Pacific Division

ARMM Autonomous Region of Muslim Mindanao
CADC certificate of ancestral domain claim
CADT certificate of ancestral domain title
CAR Cordillera Administrative Region

CHARM1 Cordillera Highland Agricultural Resource Management Project

CHARMP2 Second Cordillera Highland Agricultural Resource Management Project

CIS communal irrigation system

CONVERGE Convergence on Value Chain Enhancement for Rural Growth and

Empowerment Project

COSOP country strategic opportunities programme CSPE country strategy and programme evaluation

DAR Department of Agrarian Reform

DENR Department of Environment and Natural Resources

DTI Department of Trade and Industry

FAO Food and Agriculture Organization of the United Nations FishCORAL Fisheries, Coastal Resources and Livelihood Project

GDP Gross Domestic Product HDI Human Development Index

HH household

IFAD International Fund for Agricultural Development

INREMP Integrated Natural Resources and Environmental Management Project

IOE Independent Office of Evaluation of IFAD

IA Irrigators' Association
ICRAF World Agroforestry Centre
IPRA Indigenous Peoples' Rights Act

IRPEP Irrigated Rice Production Enhancement Project

IRRI International Rice Research Institute
KLM Knowledge and Learning Market

LGUs local government units
LIGs Livelihood Interest Groups
M&E monitoring and evaluation
MCS microfinance credit and support

MEPD microenterprise promotion and development

MTR mid-term reviews

NCIP National Commission on Indigenous Peoples
NEDA National Economic and Development Authority

NIA National Irrigation Administration

NMCIREMP Northern Mindanao Community Initiatives and Resource Management

Project

NRM natural resource management ODA Official Development Assistance

PCR project completion report
PDP Philippine Development Plan
PPA project performance assessment
PPE project performance evaluation

RaFPEP Rapid Food Production Enhancement Programme

RaSSFiP Rapid Seed Supply Financing Project
RIMS Results and Impact Management System
RuMEPP Rural Microenterprise Promotion Programme

SHGs Self-help groups

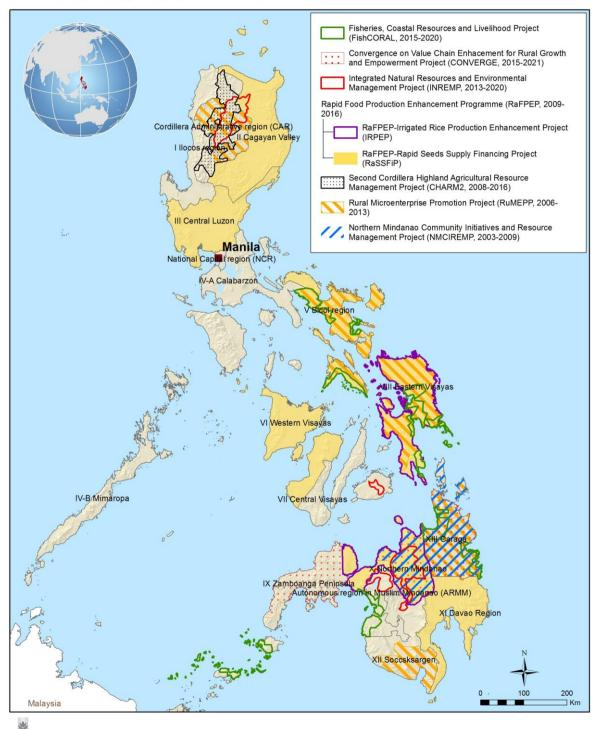
UNDP United Nations Development Programme

Map of IFAD-supported operations in the Philippines covered by the evaluation

Republic of the Philippines

IFAD-funded operations approved after 2000

Country strategy and programme evaluation



The designations employed and the presentation of the material in this map do not imply the expression of any opinion whatsoever on the part of IFAD concerning the delimitation of the frontiers or boundaries, or the authorities thereof.

IFAD Map compiled by IFAD | 25-02-2016

Map of IFAD-supported operations in the Philippines since 1978



The Philippines

IFAD-funded operations in the 70's and 80's

Magat River Multipurpose Project Stage II (Irrigation)

Smallholder Livestock Development Project

Communal Irrigation Development Project - Nationwide

Highland Agriculture Development Project

IFAD-funded operations in the 90's

Visayas Communal Irrigation and Participatory Project

Cordillera Highland Agricultural Resource Management Project

Rural Micro-Enterprise Finance Project -Nationwide

Western Mindanao Community Initiatives Project

IFAD-funded operations in the 2000's

Northern Mindanao Community Initiatives and Resource Management Project

Rural Microenterprise Promotion Programme

Second Cordillera Highland Agricultural Resource Management Project

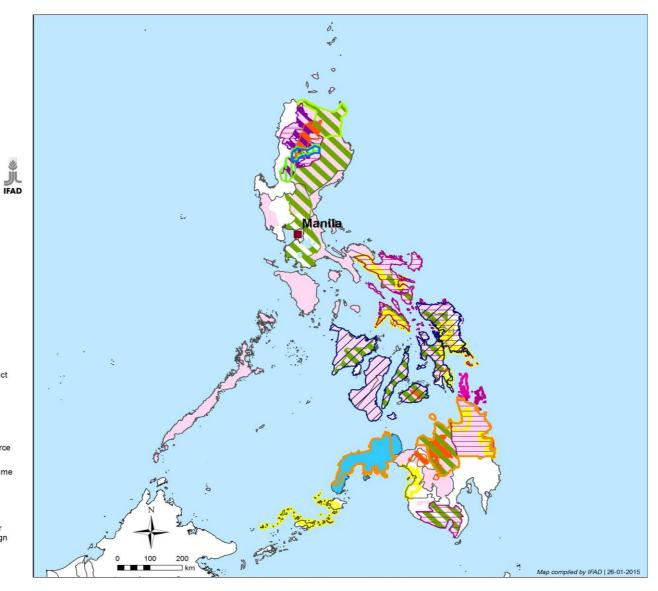
Rapid Food Production Enhancement Programme

IFAD-funded operations in the 2010's

Integrated Natural resources Management Programme

Convergence on Value Chain Enhancement for Rural Growth and Empowerment - Under Design

Fisheries, Coastal Resources and Livelihoods Project (FishCORAL) - Under Design



<

Executive summary

A. Background and context

- 1. In line with the International Fund for Agricultural Development (IFAD) Evaluation Policy (2011) and as approved by the 116th session of the IFAD Executive Board in December 2015, the Independent Office of Evaluation of IFAD (IOE) undertook the first country strategy and programme evaluation (CSPE) of the Republic of the Philippines in 2016.
- 2. Scope. The CSPE assessed the IFAD-Government partnership pursued under the country strategic opportunities paper/programmes (COSOPs) of 1999 and 2009. The evaluation covered the following areas to inform the overall assessment of the country strategy and programme performance: (i) the lending portfolio (seven loans that became effective between 2003 and 2015); (ii) non-lending activities (knowledge management, policy dialogue, partnership-building, and selected grants under implementation after 2010); and (iii) performance of IFAD and the Government.
- 3. **Objectives.** The CSPE has two main objectives: (i) to assess the results and performance of the IFAD-financed country strategy and programme; and (ii) to generate findings and recommendations for the future partnership between IFAD and the Republic of Philippines for enhanced development effectiveness and rural poverty eradication. The CSPE follows the IOE Evaluation Manual (second edition, published in 2015). The findings, lessons and recommendations from this CSPE will inform the preparation of the new COSOP scheduled for submission in 2017.
- 4. **CSPE process.** The CSPE was conducted in several phases. The preparatory stage involved a mission to the Philippines between 27 January and 5 February 2016 and the preparation of the CSPE approach paper. The main CSPE mission visited the Philippines from 29 March to 22 April 2016. It involved meetings in Manila, as well as field visits to eight provinces in four regions (Cordillera Administrative Region, Northern Mindanao, Western Visayas and Eastern Visayas). The project performance evaluation (PPE) mission for the Rural Microenterprise Promotion Programme (RuMEPP) conducted in January 2016 earlier covered two other regions (Caraga and SOCCSKSARGEN) in the field visits, apart from the Cordillera Administrative Region. The RuMEPP PPE findings provided inputs to the CSPE.
- 5. **IFAD in the Philippines.** Since 1978, IFAD has supported 15 loan-financed projects in the Philippines for a total project cost of US\$771.5 million. The total amount of IFAD lending to date is US\$241.9 million, out of which this evaluation covers seven IFAD loans in the amount of US\$153.4 million. In the earlier period, cofinancing of projects initiated by other international financial institutions used to be the main operating modality of IFAD in the Philippines, but this pattern has declined over the past decade. In its active portfolio, IFAD directly supervises all projects but one cofinanced with the Asian Development Bank. IFAD established its country presence in the Philippines in 2009.
- 6. IFAD prepared COSOPs in 1999 and 2009. All three pipeline projects included in the 2009 COSOP have experienced a long gestation period: one approved in December 2012 (with significant implementation delays) and the other two in 2015. IFAD's Philippines portfolio has been a mixture of area-based project with multi-sectoral components based on a participatory approach, and those with wide geographical coverage and a sectoral focus. The main target group has included upland farmers, indigenous peoples, agrarian reform beneficiaries and fisher folks. Geographical coverage has been extensive between different projects. The diversity of government agency partners in the loan-financed projects is a notable point in the portfolio.

7. With the presence of development partners with large resource envelopes, IFAD financing is a very minor part in the official development assistance in the Philippines (about 5 per cent in the agriculture sector).

B. The lending portfolio

- 8. **Relevance.** The project objectives and thrusts have generally been well aligned with the Government and IFAD strategies. However, one programme stands out in the portfolio: Rapid Food Production Enhancement Programme (RaFPEP) was conceived in response to the 2007-2008 food price crisis and in support of the Government's Rice Self-Sufficiency Plan, with two distinct sub-projects: one for short-term seed acquisition and distribution for the first year (cofinanced with the European Union), and the other for longer-term support for communal irrigation systems. While IFAD corporate documents emphasize the Fund's strategic role in supporting the transition from a short-term post-emergency response to medium-to long-term solutions, in this case the two sub-projects were largely disconnected even if financed by one loan.
- 9. The target group, the needs, constraints and opportunities of different groups, and differentiated strategies for reaching them were not always clearly identified. For example, "farmers on communal irrigation systems" were treated the same way in design, without recognizing differences between land owners, tenants and sharecroppers; or in microenterprise development support, it was not clear whether the focus was to be more on the smallest or larger microenterprises or both. On the positive side, there has been a strong focus on gender mainstreaming in the projects. Even when there was little reflection on this in design (e.g. irrigation sub-project under RaFPEP, RuMEPP), the proposed project activities have generally been highly relevant to women, demonstrating potential to contribute to their social and economic empowerment.
- 10. The overall thrusts of project activities are judged to be relevant to the needs of the rural poor. But in some cases there are areas of weakness in design for example, with wrong or uncertain assumptions, under-design, complex design or lack of clarity in impact pathways. Such instances included: (i) lack of clarity in purposes and roles of different types of beneficiary groups and organizations, with some positive exceptions such as irrigators' associations; (ii) support to land titling for indigenous peoples with insufficient reflection on different contexts, and coordination challenges with various agencies and legislations; and (iii) predominant focus on credit lines as a means to improve access to finance by microenterprises, overlooking the need and opportunities to enhance supply capacity of financial service providers.
- 11. **Effectiveness.** The achievements relative to the objectives have been most notable and visible in relation to support to irrigated agriculture, rural infrastructure, improved participation of communities in development planning and implementation and strengthening their organizations, although with varied performance for different types of organizations. The effectiveness of the groupbased approach pursued under some projects (e.g. enterprise groups) for increasing livelihoods opportunities has not been proven with convincing results and evidence.
- 12. RuMEPP had cases of significant contribution to the development of microenterprises. However, in the absence of comprehensive and reliable data, the extent of such successes among those who were reached by the programme, as well as the acceptable attrition rate, is not known with certainty.
- 13. The evidence is mixed for areas such as natural resources management and improved access to markets, also given that the focus on the latter is more recent. The earlier success hailed as a pioneer initiative in previous projects on supporting land tenure security for indigenous peoples has faced challenges in the Second Cordillera Highland Agricultural Resource Management Project (CHARMP2), partly

- due to changing or inconsistent interpretation and application of policies and regulations and also given different contexts in different geographical areas with little achievement in this regard against the set project objectives and targets.
- 14. Overall, an analysis of data on the number of beneficiaries or outreach has proved to be challenging. There are inconsistencies in the figures between different reports due to a number of factors, including: (i) double-counting of the same beneficiaries under different activities; (ii) difficulties in defining and recording direct or indirect beneficiaries; and (iii) differences in interpretation of how the number of beneficiaries should be calculated. While gender-disaggregated data are well recorded across the projects, consistent attention has not been given to differences within the overall target group.
- 15. **Efficiency.** There are a number of positive indications of efficiency, including relatively low proportion of project management costs compared to other countries, and overall high level of funds utilized despite initial delays. Except for one project, for which the actual project management cost was reported as 15 per cent, this figure is about 6 per cent for the other projects completed or close to completion.
- 16. The level of additional financing mobilization is also high: on average US\$2.66 for every dollar IFAD has invested, compared to the corporate target of US\$1.6. However, it should be noted that the project cofinanced by the Asian Development Bank with US\$100 million (Integrated Natural Resources and Environmental Management Project, INREMP) pushes up the figure significantly.
- 17. One of the weak areas with regard to efficiency has been considerable time lags between conceptualization/inception and effectiveness. However, the timeline from loan approval to effectiveness and the first disbursement is on average comparable to the average timelines of the IFAD Asia and the Pacific Division.
- 18. Another weak area has been delays in disbursement and implementation, especially in initial years. INREMP has been lagging far behind in disbursement and implementation progress.
- 19. **Rural poverty impact.** The most significant and consistent impact across the projects is the contribution to enhancing the way government agencies and local government units (LGUs) work on rural development initiatives and how they work with the rural poor, e.g. participatory approach, in tandem with the efforts to strengthen organizations of the rural poor to effectively participate in such processes. RuMEPP contributed to an increased focus of the Department of Trade and Industry on microenterprise development and led to the launching of a number of major initiatives. In broad terms, the projects have contributed to enhanced collaboration and "convergence" among different government agencies, LGUs and non-public actors.
- 20. The portfolio has achieved good impact on human and social capital and empowerment, especially in terms of individual skills and capacity for economic activities, as well as empowering the communities to participate in planning, implementing and monitoring development activities, infrastructure maintenance, integration of tribal leaders in local development councils where indigenous peoples are a minority, and strengthening of irrigators' associations. Impact on the capacity of beneficiaries' organizations to engage in productive, enterprise or marketing activities seems to be mixed, also depending upon various factors.
- 21. The impact on agricultural productivity and food security is visible in particular from support to irrigation but less clear from other interventions. While there are certainly cases of significant contribution to household incomes (e.g. through microenterprise development, income-generating activities), it is difficult to be conclusive on the extent and magnitude due to insufficient data.

- 22. **Sustainability of benefits.** For this criterion, the evaluation assesses the likely continuation of benefits that were generated by the projects beyond the phase of external funding support. The main areas for which the sustainability of benefits is assessed are: (i) collective capacity of beneficiaries and their organizations; (ii) physical infrastructure; and (iii) pro-poor institutions and approaches of partners to work with the rural poor.
- 23. With regard to collective capacity of beneficiaries, organizations such as irrigators' associations with a clear mandate and legal status have a high likelihood of growth and sustainability. Several factors work in favour with irrigator's associations: a clear institutional home (National Irrigation Administration, NIA), continuous supervision and support by NIA, regular incomes to support the operations and maintenance (irrigation service fees), and the centrality of irrigation systems to their livelihoods. On the other hand, the assessment of sustainability of larger and more formal community institutions and people's organizations is mixed, and that of much smaller informal groups supported by projects (e.g. self-help groups or livelihoods interest groups) is even less certain and more variable. For these smaller groups in particular, sustainability will be a challenging proposition if they do not have a fuller appreciation from the outset of the project (through the project approach and activities) of the longer-term livelihood and economic advantages that such membership can bring.
- 24. As for physical infrastructure, there is a very good prospect for the rehabilitated irrigation facilities to be maintained, given a growing trend of collection rates of irrigation service fees and improved institutional and governance capacity of irrigators' associations. Also for other types of public infrastructure, the likelihood of sustainability appears to be good. The positive factors include: (i) community ownership derived from the participatory planning and implementation process (needs identification and involvement in supervision of works); (ii) systems of fees collection where relevant (e.g. for domestic water supplies); and (iii) commitment by LGUs.
- 25. In general, the prospect for sustainability of pro-poor institutions and approaches supported by the projects is also favourable. In the CSPE's view, this is mainly due to the overall supportive policy, legislative and institutional framework in the country. This is also reflected in relatively high scores in the rural sector assessments conducted for IFAD's performance-based allocation system.
- 26. **Innovation and scaling up.** Innovation has benefitted ways of working on projects. It is worthwhile noting a couple of good examples of grant-loan interaction, where innovations which originated in regional grants have been taken up in loan-financed projects (e.g. farmer business schools, cataloguing and developing the value chain for heirloom rice varieties).
- 27. All innovations reported to have been scaled up or to have potential for scaling up are fairly small-scale and technical in nature and reflect what IFAD describes as "scaling up activities" rather than "scaling up results". Although the examples are fairly modest, they demonstrate effective use of project financing and knowledge management. On the other hand, linkage of innovations, scaling up and policy dialogue or engagement has been less effective.
- 28. **Gender equality and women's empowerment.** There have been visible efforts to promote gender equality and women's empowerment at the project level, resulting in notable achievements. This was the case even where the design documents were weak on gender issues (e.g. RuMEPP) and despite the fact that the situation of women in the Philippines is considered to be better than many other countries. The country programme as a whole has also been effective in highlighting the importance of gender issues through the IFAD Philippines Gender Network. In addition, as observed from the CSPE's field visits, many staff of project

- offices, main government agencies in the field and local government units are women.
- 29. The projects generally provided men and women with opportunities to participate in and benefit from economic activities. Women were in the majority in many groups and among microenterprises supported. For new female microentrepreneurs (start-ups) who had no or little stable income-generating opportunities, their participation in the project provided them with new or better sources of incomes.
- 30. Women's participation in decision-making processes in different fora has improved, whether membership organizations or community gatherings, due to a combination of encouragement of more participation, exposure and awareness raising, and better knowledge and skills. In CHARMP2, the proportion of women in leadership positions is reported to range between 45 and 50 per cent in different types of groups. Even in irrigators' associations, which used to be considered more as men's domain, along with increasing membership of women, there has been a notable increase in women in leadership positions: 32 per cent reported under the RaFPEP irrigation sub-project, surpassing the target of 30 per cent.
- 31. While no comprehensive data are available, women's increased involvement in productive activities has not brought up a concern about excessive workload for them. Indeed, women tend to be satisfied with improved opportunities to spend their time on income-generating activities, and it is reported that their husbands are generally supportive of the business activities of the wives and that they may also provide labour.
- 32. **Environment and natural resources management.** Among the four projects completed or at an advanced stage of implementation, two projects had a particularly strong focus on natural resources management: Northern Mindanao Community Initiative and Resource Management Project (NMCIREMP) and CHARMP2. According to the earlier project performance assessment on NMCIREMP, there were a number of achievements (e.g. improved management of natural resources for Lake Mainit), but more could have been done had activities related to natural resource management been initiated earlier in the project. On the other hand, under CHARMP2, while activities in reforestation and agro-forestry have progressed well in terms of planting activities, concrete benefits for households and communities from these are still to be realized.
- 33. **Adaptation to climate change.** The dimension of climate change adaptation was not explicitly identified in earlier projects, also because IFAD developed a Climate Change Strategy in 2010. Nonetheless, a number of activities undertaken are relevant. Such activities have included training and capacity-building of farmers on sustainable natural resources management practices, including soil and water conservation techniques, crop rotation and disaster risk reduction. There have also been cases of adapting the design of some rural infrastructure for stronger resilience.

c. Non-lending activities

34. **Knowledge management.** Knowledge management was well set out as an integrated part of the Philippines country programme. Various platforms have been instituted under the country programme. First, Annual Country Programme Review meetings, with representatives of active loans and selected grants, government departmental staff and IFAD staff, have helped reflect on and improve implementation and share lessons among loan and grant projects. Second, Knowledge and Learning Markets are annual, two-day public events that bring together stakeholders of the IFAD country programme in the Philippines and the general public and showcase the activities, accomplishments and products of IFAD-supported projects and assisted communities. Third, the IFAD Philippines Gender Network is a network of gender focal points from IFAD-funded projects, civil society organizations, and implementing agencies. The network was created mainly to

- provide a forum where gender focal points discuss and analyse gender issues and formulate recommendations.
- 35. All of these have contributed to experience sharing and cross fertilization. There have been cases of good linkages between the grant- and loan-financed projects, with the former generating experience and knowledge which have been taken up by the latter and have contributed to improving the effectiveness of the projects. The role of the country office in facilitating these and other knowledge management initiatives has been crucial. However, the main missing element has been a way of channelling findings to help inform policy discussions.
- 36. **Policy dialogue.** The original objectives for policy dialogue set by IFAD in the 2009 COSOP were overambitious, both in terms of the scope and envisaged approach and process, and relied too much on the expectation that issues emerging from the Annual Country Programme Reviews and the Knowledge and Learning Markets would be channelled into a higher-level dialogue. In the absence of a regular national forum, IFAD needed to identify or promote opportunities for wider or structured dialogue. The only example of this was the 2012 policy forum on food security. Without a routine mechanism, the policy linkage objectives in the COSOP were unrealistic.
- 37. The country programme has successfully brought forward some lessons from implementation experience in projects, which the knowledge management process was effective at disseminating. They were useful but largely reflect tools, techniques and activities rather than with results and lessons with implications on broader strategic and policy issues.
- 38. **Partnership-building.** The country programme has established extensive partnerships with a large number of government line departments and oversight agencies (in particular, the National Economic and Development Authority, NEDA, but also with the Department of Finance and the Department of Budget Management). The projects have tended to work through LGU. They have also contributed to strengthening the collaboration among many government line departments in support of the National Convergence Initiative.
- 39. Partnerships with civil society organizations have also been generally good, in particular through grants, Annual Country Programme Reviews and the Knowledge and Learning Market events.
- 40. On the other hand, partnerships with other bilateral and multilateral development agencies have been fewer than planned in the COSOP, and little has materialized with the private sector.
- 41. **Grants.** Since 2007, IFAD has financed 27 grants which covered the Philippines with a value of US\$28.66 million. Of these, two were grants directly cofinancing loans; six were country specific grants, including one grant of an exceptionally high amount (US\$4 million) for rehabilitation after typhoon Haiyan; and 19 were global or regional grants which covered multiple countries including the Philippines. Three country-specific grants and three regional grants were reviewed in more detail in the CSPE.
- 42. Good linkages were developed between two of the three regional grants reviewed in detail by the CSPE and the loan projects, arising from interaction at knowledge management platforms and events described earlier. The small country-specific grant to support results-based monitoring and evaluation (M&E) of government project implementing partners contributed to the emergence of a new national results-based M&E system developed between NEDA and the Department of Budget Management. On the other hand, the grant in response to Haiyan was not effective nor efficient in providing short-term post-emergency response: although the grant was processed quickly, implementation was significantly delayed due to a combination of slow procurement and disruption to government services following

the typhoon. Questions are also raised on the alignment of the grant with the IFAD policy on grant financing, or with the principle contained in the IFAD Guidelines for Disaster Early Recovery that synergies with other agencies and specialized (relief) organizations should be maximized and duplication of efforts avoided.

D. Performance of partners

- 43. **IFAD.** IFAD has been particularly strong with regard to actively supporting non-lending activities, facilitating grant-loan linkages, networking with government agencies and project partners, and direct supervision and implementation support. For these achievements, the IFAD country office and the role of the country programme officer have been instrumental. IFAD has effectively taken up the responsibilities for direct supervision and implementation support.
- 44. On the other side, there were a number of shortcomings, including the failure to develop coherent and useful strategic guidance for the country programme (COSOP). The 2009 COSOP was aligned with key policy and strategic frameworks and built on previous experiences to a fair degree. But the COSOP strategic objectives were narrowly focused on projects with little added value over and above individual loans, and the approach to targeting was not well thought through, mainly driven by geographical targeting of the "20 poorest provinces", which was in fact not practical since the list changed from year to year and the poverty assessment have a high degree of statistical error. Other shortcomings included some design weaknesses, inadequate attention to supporting project M&E, and questions on its response to emergency situation.
- 45. **Government.** A diverse range of government agencies and LGUs have been involved in the country programme and they have mostly proved to be valuable partners. The participation of NEDA in all supervision missions is an exemplary practice, indicating strong ownership by the Government. The availability of counterpart funding has been generally good, except for the challenges faced by LGUs to secure required counterpart funding for infrastructure sub-projects, which was initially set at a higher percentage. The key challenge in the country programme has been the lengthy review process for new project proposals.

E. Conclusions

- 46. The country programme presents a contrasting tale of innovation and delay; process has prevailed over progress. The IFAD country office enabled close follow-up on the country programme and excellent networking with partners in certain areas, which brought success to knowledge management. The attention to securing value added beyond financing investment projects has become even more relevant as IFAD seeks to find ways to effectively engage with middle-income countries such as the Philippines. But substantial delays in both implementation and the entry of new projects to the portfolio, as well as insufficient data and analysis on project results has diminished the learning to be fed into policy engagement processes and scaling up from IFAD's support.
- 47. The country programme was a good fit with national plans and IFAD's strategic frameworks. But project design details did not always match strategic intentions. Targeting relied heavily on the Government's list of "the poorest provinces", an aim that was in fact not practicable. Selection or monitoring of targeted beneficiaries lacked clarity. A number of projects have relied on working through beneficiaries' groups, but the roles and potential of such groups, for example, as an organizing conduit or to sustain a viable enterprise, were not always clear, with the exception of irrigators' associations. Widely spread geographical coverage, a multitude of activities and the low intensity of investment create potential challenges to demonstrate how poverty can be alleviated and generate lessons for policy and scaling up.

- 48. There are a range of noteworthy and visible achievements in some areas, albeit with long gestation periods, delayed implementation and imperfect or poor evidence about their contribution to outcomes. Highlights include support to irrigated agriculture, rural infrastructure, participation of communities in development planning and implementation and strengthening their organizations, greater involvement of indigenous peoples in local governance, and, to a lesser extent, microenterprise development.
- 49. Strengths of the country programme are evident particularly in the performance of knowledge management, collaboration between the loans and the grants, the promotion of gender equality and women's empowerment, the projects' support to empowerment of beneficiaries and their organizations, support to "convergence" and collaboration of different initiatives and government partners.
- 50. In general, non-lending activities played to the strengths in Philippines society. Close interaction and sharing of implementation experiences reflect a relatively strong civil society sector, good communications and well-educated middle managers. The presence and role of the IFAD county office has been instrumental in facilitating these activities. But the original objectives for policy dialogue were overambitious, and policy discussions were more about tools and techniques than higher-level strategic issues. There was insufficient engagement with other multilateral or bilateral agencies and little leverage over government systems. IFAD emerges as a small but trusted implementation partner for the Government, but not an animated advocate for a middle-income country.
- 51. Both monitoring and evaluation have under-performed at the project level. Monitoring has generated data about implementation, but in many projects there are inconsistences even over basic information such as number of beneficiaries. Evaluation studies have failed to deliver reliable findings about outcomes. Reports display a mixture of poor conceptualization, weak or inappropriate survey designs and inattention by management to fundamental issues such as incomes, equity and food security. Opportunities have been missed to use participatory planning as baseline data and to develop case studies of complex issues such as livelihood group experiences and natural resources management. More substantive findings could have changed the nature and scope of IFAD's policy engagement with higher levels of Government and other development partners.

F. Recommendations

- 52. Provided below are key recommendations for consideration by IFAD and the Government of the Philippines. All these recommendations are to be considered in in relation to the following contextual issues: the new Government in place as of July 2016 and its emerging new policy direction; the country's status as a middle-income country; the post-conflict situation in Mindanao; and the country's exposure to disaster risks.
- 53. Recommendation 1: Carefully reflect on IFAD's comparative advantage relative to the country's needs in the new country strategy. The process for strategy development should take into consideration the following: (i) the country is not particularly in need of external financing, but rather looks for knowledge; and (ii) in the presence of other partners with larger resource envelopes for the agriculture and rural sector, it is important to identify and agree on strategic issues and areas where IFAD's support and expertise could add value. The new country strategy should reflect IFAD's specificity and comparative advantage, in terms of the target group (e.g. indigenous peoples, fisher folks) and/or thematic areas with a clear pro-poor orientation, with a view to generating knowledge and lessons to inform investments by the Government and other partners for scaling up.
- 54. In terms of engagement with indigenous peoples, and taking into consideration earlier achievements and prevailing institutional challenges, there is an opportunity to revisit and strategically reflect on future support. Land tenure remains a

potential source of conflict and a key issue for the rural poor, and the new country strategy needs to consider ways to upgrade IFAD's support in this area - at ground level, as well as at policy level in collaboration with other partners. Furthermore, given the exposure of the country and the rural poor to natural disasters, the country strategy should include a vulnerability and risk assessment and a disaster preparedness country brief, relative to its strategic objectives and foreseen support.

- 55. The learning from project results and using information to support government policy should be an explicit element of the strategy. The strategy should discuss the opportunities for diverse types of support apart from investment financing, for example, reimbursable technical assistance and facilitating knowledge-sharing with other countries.
- Group and targeting. The new COSOP will be partly defined by the recent entries to the portfolio of Convergence on Value Chain Enhancement for Rural Growth and Empowerment Project (CONVERGE) and the Fisheries, Coastal Resources and Livelihood Project (FishCORAL). Within their target locations there is scope to improve the identification of potential beneficiaries and how to reach them. First, there should be good-quality diagnosis of different groups within the potential target population, a differentiated approach to reach them, and monitoring of the outreach, beneficiary profiles and the targeting performance. Issues of food security and inclusiveness should be more strongly built into targeting. Second, a more strategic approach to increase intensity of investment (either under a specific project or by creating synergies between projects) in targeted locations should be pursued where possible, to enhance the likelihoods of palpable impact. The latter might involve an agreement on some geographic focus in confined areas (building on experience in Mindanao, Visayas and Cordillera Administrative Region).
- 57. Recommendation 3: Strengthen leverage for policy engagement by improving the quality of knowledge and evidence. Building on generally good performance in knowledge management, an implementation strategy should be developed to improve the quality of evidence from M&E across the portfolio as a whole. This could include working more closely with NEDA and the Department of Budget Management in support of the national results-based M&E initiative, and supporting M&E by the implementing line departments as well as LGUs and other stakeholders at local level. Project designs should be accompanied by clear theories of change and should plan for analytical work and self-assessments. Consideration could be given to identifying and working with an organization to manage M&E and learning across the portfolio and bring consistency and rigour to evaluation design.
- 58. The established knowledge management platforms and processes should bring in other development partners and commission comparative analysis of implementation issues and performance beyond IFAD-supported projects. In addition, the IFAD country office should be resourced to increase support to national policy and strategy issues.
- 59. **Recommendation 4: Strengthen partnerships with other development partners to support the new Government.** Good performance to date in
 working with government agencies, research organizations and civil society should
 be consolidated and expanded to other development partners. Relationships with
 some of the grant recipients with clear potential for value addition and linkage
 should be brought into the mainstream of the country strategy and programme.
- 60. Closer links can be established with multilateral and bilateral agencies. This does not necessarily have to be in the form of cofinancing, also given the Government's recent policy on reviewing project proposals separately from possible financing sources. Working through the country office, IFAD should work with other development partners in the rural sector to strengthen the exchange of information

with the Government, with a focus on the areas of its comparative advantage and the Government's priorities. There are also opportunities for IFAD to work with other Rome-based agencies to provide advisory support on issues such as food production and food security, gender equality and women's empowerment in agriculture and rural development, and contingency planning for disaster risk reduction. Opportunities should be sought to develop schemes with the private sector to help support value chain investments by farmers.

Agreement at Completion Point

A. Introduction

- 1. This is the first country strategy and programme evaluation (CSPE) in the Republic of the Philippines conducted by the Independent Office of Evaluation of IFAD (IOE). The main objectives of the CSPE were to: (i) assess the results and performance of the IFAD-financed country strategy and programme; and (ii) generate findings and recommendations for the future partnership between IFAD and the Republic of Philippines for enhanced development effectiveness and rural poverty eradication.
- 2. The CSPE assessed the IFAD-Government partnership pursued under the country strategic opportunities paper/programmes (COSOPs) of 1999 and 2009. To inform the assessment, the CSPE covered: (i) the lending portfolio (US\$153.4 million across seven loans effective between 2003 and 2015); (ii) non-lending activities (knowledge management, policy dialogue, partnership-building, and selected grants); and (iii) performance of IFAD and the Government.
- 3. This agreement at completion point (ACP) contains recommendations based on the evaluation findings and conclusions presented in the CSPE report, as well as proposed follow-up actions as agreed by IFAD and the Government. The signed ACP is an integral part of the CSPE report in which the evaluation findings are presented in detail, and will be submitted to the IFAD Executive Board as an annex to the new country strategic opportunities programme for the Philippines. The implementation of the recommendations agreed upon will be tracked through the President's Report on the Implementation Status of Evaluation Recommendations and Management Actions, which is presented to the IFAD Executive Board on an annual basis by the Fund's Management.

B. Recommendations and proposed follow-up actions

- 4. Recommendation 1: Carefully reflect on IFAD's comparative advantage relative to the country's needs in the new country strategy. The new country strategy should reflect IFAD's specificity and comparative advantage, in terms of the target group (e.g. indigenous peoples, fishers) and/or thematic areas with a clear pro-poor orientation, with a view to generating knowledge and lessons to inform investments by the Government and other partners for scaling up.
- 5. Engagement with indigenous peoples in a proactive manner is one of the areas where IFAD has accumulated experience and comparative advantage, in the Philippines and at corporate level. Taking into consideration earlier achievements and prevailing institutional challenges, there is an opportunity to revisit and strategically reflect on future support. Land tenure remains a potential source of conflict and a key issue for the rural poor, and the new country strategy needs to consider ways to upgrade IFAD's support in this area. Furthermore, given the exposure of the country and the rural poor to natural disasters, the country strategy should include a vulnerability and risk assessment and a disaster preparedness country brief.
- 6. Learning from project results and using information to support government policy should be an explicit element of the strategy. The strategy should discuss the opportunities for diverse types of support apart from investment financing, such as reimbursable technical assistance and knowledge-sharing with other countries.

Proposed follow-up: IFAD and the Government agree with this recommendation.

Formulation of the IFAD country strategy (envisaged for presentation to the IFAD board by December 2017) will build on the Philippine Development Plan, selecting areas where IFAD can add most value. The Government has adopted a Revised Financing Framework that (i) prioritises programmes for Government support; (ii) determines whether they can be funded domestically; and (iii) selects any required financing partner based on technical and cost advantages. IFAD and NEDA shall dialogue closely to determine the development challenges that IFAD can best

contribute to - which included indigenous peoples' issues, land tenure, commercialising smallholder agriculture, and strengthening pro-poor value chains and rural enterprises.

In selecting future interventions and policy areas where IFAD can best support the Government, IFAD's Social, Environmental and Climate Procedures (SECAP) shall provide a foundation for prioritising environmental and natural resources management, climate change, and other developmental and social challenges.

7. **Recommendation 2: Enhance diagnostic analysis of the potential target group and targeting.** Within the target locations of investment projects, there is scope to improve the identification of potential beneficiaries and how to reach them. First, there should be good-quality analysis of the different groups within the potential target population, a differentiated approach to reach them, and monitoring of the outreach, beneficiary profiles and the targeting performance. Issues of food security and inclusiveness should be more strongly built into targeting. Second, a more strategic approach to increase intensity of investment (either under a specific project or by creating synergies between projects) in targeted locations should be pursued where possible, to enhance the likelihoods of palpable impact. The latter might involve an agreement on a geographical focus in confined areas (building on experience in Mindanao, Visayas and Cordillera).

Proposed follow-up: IFAD and the Government agree on the need for good diagnostics of the target group and to monitoring of targeting performance.

This will be founded on a Social, Environmental and Climate Procedures (SECAP) Study, which identifies key vulnerabilities in the country for different potential target groups in future programming. For ongoing projects, the target groups and targeting strategy have been approved by IFAD's Executive Board and the Government. IFAD supervision missions will support Government in assessing outreach and efficacy of targeting.

Opportunities for synergies are regularly reviewed during the IFAD Annual Country Programme Review (ACPoR). At these events, NEDA and government agencies, development partners, non-governmental and farmer organizations also discuss operational targets and outreach. Synergies are regularly identified and partnerships established between IFAD-funded loans and grants. To optimise efficiency and maximise returns, synergies between projects will continue to be sought.

IFAD and NEDA do not agree on confining IFAD assistance within a geographic focus. Different interventions, with different outcome targets, should be directed to areas where they are respond best to the needs of their respective target group. Because each geographic zone may have different specificities, focussing different projects into one zone is not certain to maximise impact. Instead, IFAD and NEDA may seek to intensify investments by designing larger-sized projects.

- 8. Recommendation 3: Strengthen leverage for policy engagement by improving the quality of knowledge and evidence. Building on generally good performance in knowledge management, an implementation strategy should be developed to improve the quality of evidence from monitoring and evaluation (M&E) across the portfolio. This could include working more closely with NEDA and the Department of Budget Management in support of the national results-based M&E initiative, and supporting M&E by the implementing line departments as well as LGUs and local stakeholders. Project designs should be accompanied by theories of change and should plan for analytical work and self-assessments. Consideration could be given to identifying and working with an organization to manage M&E and learning across the portfolio and bring consistency and rigour to evaluation design.
- 9. The established knowledge management platforms and processes should bring in other development partners and commission a comparative analysis beyond IFAD-

supported projects. In addition, the IFAD Country Office should be resourced to increase support to national policy and strategy issues.

Proposed follow-up: IFAD and the Government agree with this recommendation.

IFAD and NEDA have signed a Memorandum of Understanding in 2008 to support collaboration in results monitoring, and IFAD has supported capacity-building in NEDA M&E. The Memorandum of Understanding will be reviewed to strengthen joint actions on improving the M&E of IFAD supported projects in alignment with government M&E systems. Working with NEDA, IFAD will strengthen the annual KLM-Policy Engagement event by upgrading it into a more strategic and programmatic platform to build on learnings that can be turned into policy and program proposals. IFAD will explore options to engage a qualified research institute for impact studies of projects ready for scaling up. As part of strengthening knowledge sharing, the platform shall engage both IFAD-supported projects and non-IFAD projects in the country.

- 10. Recommendation 4: Strengthen partnerships with development partners to support the Government. Good performance to date in working with government agencies, research organizations and civil society should be expanded to other development partners. Relationships with grant recipients with clear potential for value addition and linkages should be mainstreamed in the country strategy.
- 11. IFAD should work more closely with other multilateral and bilateral development partners in the rural sector to strengthen the exchange of information with the Government. There are opportunities for IFAD to work with other Rome-based United Nations agencies to provide advice on issues such as food production and food security, gender equality and women's empowerment in agriculture and rural development, and disaster risk reduction. Opportunities should be sought for private sector partnerships that support value chain investments by farmers.

Proposed follow-up: IFAD and the Government agree with this recommendation.

IFAD will explore options for joint events with NEDA and the Asian Development Bank (ADB) on selected themes in agriculture and rural development where IFAD can feed its expertise into ADB programming for rural transformation and poverty reduction.

IFAD and NEDA shall continue knowledge exchange with World Bank projects, including the Philippines Rural Development Programme and the Inclusive Partnerships for Agricultural Competitiveness Project. The ICO shall support dissemination of knowledge from regional grants to the Government and partners.

Signed by:

Rolando G. Tungpalan

Undersecretary for Investment Programming National Economic Development Authority (NEDA)

Government of the Philippines

Date:

Mr. Perin Saint Ange

Associate Vice President, Programme Management Department

International Fund for Agricultural Development

Date:

Republic of the Philippines Country Strategy and Programme Evaluation

I. **Background**

Α. Introduction

- 1. In line with the International Fund for Agricultural Development (IFAD) Evaluation Policy¹ and as approved by the 116th session of the IFAD Executive Board in December 2015,² the Independent Office of Evaluation of IFAD (IOE) undertook the first country strategy and programme evaluation (CSPE) of the Republic of the Philippines in 2016. A CSPE is an evaluation of the results of partnerships between IFAD and the concerned government for reducing rural poverty and promoting inclusive rural transformation.
- 2. Since 1978 IFAD supported fifteen loan-financed projects in the Philippines for a total project cost of US\$771.5 million. The total amount of IFAD lending to date is US\$243.7 million, out of which this evaluation covers seven IFAD loans in the amount of US\$154 million. Reflecting the economic development of the country, the lending terms for the Philippines have progressed from highly concessional to intermediate, and to ordinary terms. The Philippines is classified as a lower middleincome country.

A snapshot of IFAD operations since 1978

Item	Details				
Number of loans-funded projects approved	15 (first loan in 1978)				
Total amount of IFAD financing	US\$243.7 million (US\$241.9 million loans, US\$1.8 million grants)				
Counterpart funding (Government, beneficiaries and domestic financial institutions)	US\$234.1 million				
Cofinancing amount	US\$293.7 million				
Total portfolio cost	US\$771.5 million				
Cofinancers	Asian Development Bank (ADB), European Union, Food and Agriculture Organization of the United Nations (FAO), Global Environment Facility, International Bank for Reconstruction and Development, OPEC Fund for International Development				
Country strategic opportunities paper/programme (COSOP)	1999 and 2009				
Country presence in the Philippines	Since 2009. Currently staffed with one country programme officer and one country programme assistant. Host Country Agreement not signed yet.				
Country programme managers	Omer Zafar (Jan 2016-), Benoit Thierry (Sep 2014-), Khalid El Harizi (May 2014-), Youqiong Wang (Feb 2011-), Sana Jatta (Apr 2002-)				
Main lead implementing agencies	Dept of Agriculture, Dept of Agrarian Reform, Dept of Trade and Industry, Dept of Environment and Natural Resources, National Irrigation Administration, Bureau of Fisheries and Aquatic Resources				

В. Objectives, methodology and processes

3. The objectives of this CSPE are to: (i) assess the results and performance of the IFAD-financed strategy and programme; and (ii) generate findings and recommendations for the future partnership between IFAD and the Government of the Philippines for enhanced development effectiveness and rural poverty eradication. The latter is expected to serve as building blocks for formulation of the

¹ IFAD (2011) Evaluation Policy.

² EB 2015/116/R.2

- forthcoming Philippines results-based COSOP, to be prepared by IFAD and the Government following the completion of the CSPE.
- 4. **Scope.** The CSPE assesses the results and performance of the partnership between IFAD and the Government pursued under COSOPs 1999 and 2009, while the latter is the main focus of the strategy assessment. The main unit of analysis of CSPEs is the country strategy and programme. The CSPE has a strategic focus building on the assessment of lending and non-lending activities. While recognizing that IFAD's assistance represents only a small segment of government actions in the agriculture and rural development sector, the CSPE seeks to analyse wider issues related to IFAD-government partnership, such as IFAD's strategic positioning in the country in relation to government priorities and the work of other development partners. The CSPE examines IFAD's role in contributing to institutional and policy transformation for better impact in the context of the country's positioning in the regional and global economy currently classified as a lower middle-income country. The evaluation also explores innovative scaling-up approaches to achieve sustainable and inclusive smallholder agriculture development.
- 5. The CSPE has been coordinated with the corporate-level evaluation on IFAD's decentralization experience conducted by IOE. A case study for the Philippines was conducted for the corporate-level evaluation in coordination with the CSPE team and it provided inputs also to this CSPE.
- 6. As for the **lending portfolio**, the CSPE covers the projects approved after the 1999 COSOP, hence, seven loans that became effective between 2003 and 2015. The loans/projects covered can be grouped as follows: (i) three projects that have been completed (NMCIREMP, RuMEPP, and RaFPEP); (ii) one project that is at an advanced stage of implementation (CHARMP2); and (iii) three projects which have either been delayed in execution or have recently been approved in September 2015: (a) INREMP; (b) CONVERGE and (c) FishCORAL. Table 2 provides basic information and the evaluation criteria covered for each project.

Table 2
Evaluability of projects covered by the 2016 CSPE

Project names [lending terms]	Implementation period	Disbursement rate (Feb 2016)	Evaluation criteria*	
Northern Mindanao Community Initiatives and Resource Management Project (NMCIREMP) [HC]	2003-2009	NA	All criteria (project evaluated by IOE earlier)	
Rural Microenterprise Promotion Programme (RuMEPP) [HC]	2006-2013	NA	All criteria (evaluated by IOE in 2016)	
Second Cordillera Highland Agricultural Resource Management Project (CHARMP2) [HC]	2008-2016	83	All criteria	
Rapid Food Production Enhancement Programme (RaFPEP) with two sub-projects [I]	2009-2016	94	All criteria	
Rapid Seed Supply Financing Project (RaSSFiP)	2009-2011	NA		
Irrigated Rice Production Enhancement Project (IRPEP)	2009-2015	NA		
Integrated Natural Resources and Environmental Management Project (INREMP) [I]	2013-2020	3	Relevance**	
Convergence on Value Chain Enhancement for Rural Growth and Empowerment Project (CONVERGE) [O]	2015-2021	0	Relevance**	
Fisheries, Coastal Resources and Livelihood Project (FishCORAL) [O]	2015-2020	0	Relevance**	

Lending terms: HC – highly concessional; I – intermediate; O – ordinary NA = Not applicable.

^{*} See annex I to this report for more information on the definition of the evaluation criteria.

^{**} Efficiency will be discussed in relation to project processing and implementation progress so far (the latter only for INREMP) but no rating will be provided.

- 7. Among these seven loans, RaFPEP presents a peculiar case. This project - or "programme" financed by an IFAD loan with a grant by the European Union included two sub-projects: Rapid Seed Supply Financing Project (RaSSFiP) and Irrigated Rice Production Enhancement Project (IRPEP). RaSSFiP was intended for an emergency situation and had a limited implementation period. The two subprojects were handled separately in supervision and implementation support, and were rated separately in project status reports prepared by the Asia and the Pacific Division (APR). Given the different objectives of these sub-projects, CSPE assessment will also make a distinction between them in assessment and provide separate ratings to arrive at consolidated ratings for the whole programme.
- 8. Annex V contains a comprehensive list of grants under implementation after 2010, including country grants and regional/global grants, which covered the Philippines to varied extent. As per the CSPE approach paper, six grants³ were reviewed closely to inform the assessment of the performance of non-lending activities, and also as part of the assessment of country strategy. These grants were selected in consultation with APR staff responsible for the Philippines country programme with a view to: (i) covering different types of grants (in terms of, for example, recipients, key themes/areas, country vs. regional); and (ii) looking into indications of linkages with the lending portfolio. The Rapid Response to Post Typhoon Haiyan Agriculture Rehabilitation Programme (HARP) was selected also because the grant amount is exceptionally high for a country grant with IFAD funding.
- 9. **Methodology.** The CSPE followed the IFAD Evaluation Policy⁴ and the IFAD IOE Evaluation Manual (second edition 2015). It adopts a set of internationally recognized evaluation criteria and a six-point rating scale (annex I). The approach paper for this CSPE served as a further and specific guidance for the exercise.
- Given the time and resource constraints, as is normally the case with CSPEs and as indicated in the approach paper, no large-scale quantitative survey was conducted for the CSPE. The evaluation has been undertaken with a combination of a desk review of existing documentation (project documents, data and information generated by the projects, available baseline and impact assessment survey reports, information and periodical reports on the country portfolio, country strategy, various knowledge products, available statistical data, and other reports), interviews and discussions with IFAD staff, relevant stakeholders (implementing agencies and implementing partners), beneficiaries and communities covered in the projects, interviews with key informants, and direct observations in the field. Evidence collected from different sources has been triangulated.
- The sites for field visits were selected based on prior consultations with project stakeholders and also based on a number of considerations such as coverage of diversities and different contexts balancing with time constraints, overlap of interventions under different projects (loans and grants), and security issues.
- In general terms, the principles of theory-based evaluation have been applied in an attempt to evaluate plausible causal relationships under the COSOP. At the stage of preparing the approach paper, a schematic theory of change logic model was developed from the text of the 2009 COSOP (see annex VII), supplemented by discussions with country office and project staff. The implicit theory of change in the 2009 COSOP is that direct investment in partnership with the Government of the Philippines, supported by some selected regional grants would deliver innovative programmes targeted at different target groups in poor rural communities. Structured annual programmes of knowledge management and joint programme reviews would provide substantive material for policy dialogue, with the aim of successful investments being scaled up by the government and/or development partners. It is a knowledge-driven partnership strategy with a

4 http://www.ifad.org/pub/policy/oe.pdf.

³ Three country grants, one to NEDA, HARP, and one to Atikha. Two grants to CGIAR: CURE (IRRI), FoodStart (CIP).

- discrete set of independent investments. This model was used to help construct specific evaluation guestions under the evaluation framework described below.
- 13. Evaluation frameworks and key issues. To guide the CSPE, an evaluation framework was developed as part of the CSPE approach paper. The evaluation questions, mostly derived from the IFAD IOE Evaluation Manual but some also adapted or added, guided data collection. In the context of IFAD's strategy and programme in the Philippines, the following issues were given particular attention for investigation: (i) coherence of the strategy and programme; (ii) delays to implementation process; and (iii) IFAD's role and added value given its small size in official development assistance in the Philippines.
- 14. **Evaluation process.** The CSPE was conducted in several phases. The preparatory stage involved the preparation of the CSPE approach paper, specifying the evaluation objectives, methodology, process, timelines, and key evaluation questions. Its preparation was informed by a desk review to contextualize the evaluation and the consultations with IFAD and the Government.
- 15. IOE fielded a CSPE preparatory mission (comprised the IOE lead evaluator and the IOE principal senior consultant) to the Philippines between 27 January and 5 February 2016 to consult with key stakeholders. On 27-28 January 2016, the CSPE team participated in the Annual Country Programme Review Workshop organized by the IFAD country team in Baguio. The participation in this workshop provided an opportunity for the CSPE team to meet with project staff and key stakeholders and to provide a briefing on the evaluation methodology, approach and process. It also served as an opportunity to develop better understanding of the county portfolio and implementation issues, and directly observe the efforts made for self-assessment and knowledge management. In addition to the participation in the Annual Country Programme Review Workshop, the CSPE preparatory mission interacted with key government agencies and development partners.
- 16. Overlapping the CSPE preparatory mission, IOE also conducted a project performance evaluation (PPE) mission for the Rural Microenterprise Promotion Programme (RuMEPP) in January 2016. The PPE provides an in-depth assessment of one programme that is part of this CSPE.
- 17. Between the preparatory and the main missions, the following activities were undertaken: (i) preparation of the approach paper, based on the comments on the draft by IFAD and the government; (ii) self-assessment of project performance (by project staff/government) and non-lending activities (by IFAD and the government); and (iii) consultations with project staff on field visits scheduling.
- 18. The main CSPE mission visited the Philippines from 29 March to 22 April 2016. It started off with a CSPE team meeting and a kick-off meeting convened by the National Economic and Development Authority (NEDA) with participation from relevant agencies in Manila on 29 March 2016. In the periods 30 March to 6 April and 8 to 15 April 2016, the team travelled to the Cordillera Administrative Region (CAR), Regions X (Northern Mindanao), VI (Western Visayas) and VIII (Eastern Visayas) to interact with project staff, local government officials and staff, service providers and rural community members and to visit project activities. In these four regions, eight provinces⁵ and 21 municipalities were visited. On some days, the team split into two and visited different regions or different areas within the same province. The field visits were mainly to cover two projects at an advanced stage of implementation (CHARMP2 and RaFPEP-IRPEP), also given that the PPE was conducted for RuMEPP prior to the CSPE mission. In Region X (Northern Mindanao), the team also visited some areas and communities that were covered in a project completed in 2009 (NMCIREMP).

⁵ Benguet, Mount Province and Kalinga in CAR, Antique in Region VI, Leyte and Samar in Region VIII, Bukidnon and Misamis Oriental in Region X.

- 19. On 7 April and during the week of 18 April 2016, the team had various meetings in Manila, including different government agencies, development partners, non-governmental organizations and international agricultural research institutions (regional grant recipients). Annex XIII presents a list of people met. The team presented emerging findings at a wrap-up meeting on 21 April 2016, which was chaired by NEDA Deputy Director-General and attended by representatives of relevant agencies.
- 20. Following the main mission, the team continued with a further documents review and analysis of primary and secondary data obtained, including data from field visits, programme M&E data as well as official statistical data. The resulting draft report was then peer reviewed within IOE. It was thereafter shared with IFAD's Asia and the Pacific Division and the Government of the Philippines. The comments by IFAD and the Government have been taken into account in the final report.
- **Sources of evidence.** The evidence for this CSPE was derived from multiple sources: (i) loan project-related documentation and records (e.g. project design review records, project design documents, supervision mission reports, mid-term reviews (MTRs), project completion reports (PCRs), M&E data, baseline survey and impact assessment reports where available, project status reports, project-specific knowledge products, loan data); (ii) documentation on selected grant projects (e.g. design reports, supervision reports, grant completion reports); (iii) country programme related documents (e.g. COSOPs, COSOP MTR, annual country programme review workshop reports, knowledge products); (iv) relevant IOE reports (in particular, NMCIREMP project performance assessment, RuMEPP PPE report, but also other evaluations); (v) country background documentation and research studies on relevant issues; (vi) statistical data from the Philippines Statistics Authority or statistics offices of line government departments; (vii) selfassessments; and (vii) findings and observations obtained during field visits, stakeholder meetings and interviews. The data from various sources have been triangulated to inform the CSPE assessment.
- 22. Limitations. In general, the projects have kept fair records on use of funds, activities and outputs. However, the availability and/or the quality of data on outcomes and impacts were found to be weak. The CSPE analysis was hampered by missing data and inconsistent data. Even the data on some basic parameters such as the number of beneficiaries presented uncertainties on their accuracy in some cases and different sources provided inconsistent data. Similarly, where survey reports are available (e.g. baseline, outcome survey, impact assessment), their reliability was also questionable. For example, there were inconsistencies between the results of different surveys for the same project. The CSPE has drawn data and information from different sources to the extent possible (other available data, interviews and discussions and direct observations) to be triangulated with the survey findings to make an informed assessment. When available and accessible, the CSPE also revisited and reviewed the project database and original raw data sets.
- 23. As is often the case in such evaluation, there was a limit to the extent field visits could be undertaken. The geographical areas covered by the projects are large and spread across different islands. Often the project sites are remote and not easily accessible. From the accounts of project staff, it is not uncommon that it requires a couple of hours of walk or even more, a ride in a tricycle, or a boat to get to the project sites, especially those in upland areas (covered in CHARMP2 and NMCIREMP). Furthermore, there were also security concerns, heightened even more just before the election on 9 May 2016. In some cases, the CSPE team had the opportunity to travel to somewhat less accessible areas, but it is acknowledged that there are many other much hard-to-reach places and it was not possible for the team to visit these places. Through discussions with project staff and stakeholders at local government units (LGUs), however, the team developed the appreciation about the challenges the project implementers face in day-to-day

operations and the difficulties faced by beneficiaries. In some places it was possible for the CSPE team to meet and interact with stakeholders from these areas in a different location.

Key points

- This is the first CSPE in the Philippines.
- The main purpose of this CSPE is to assess the results and performance of the IFAD-financed strategy and programme, and generate findings and recommendations for the future partnership between IFAD and the Government of the Philippines.
- The CSPE assesses the results and performance of the lending and non-lending activities, the performance of IFAD and the Government.
- Assessment was faced with the challenge of insufficient and inconsistent data, especially about outcomes and impacts. The CSPE team drew data from multiple sources, including revisiting project database and original raw data sets where possible, and triangulate them to inform the assessment.

II. Country context and IFAD's strategy and operations for the CSPE period

A. Country context

Geography, population, economy and political system

- 24. **Geography.** The Republic of the Philippines is an archipelago of over 7,100 islands with a total land area of 300,000 km², and is located 800 km from the Asian mainland between the islands of Taiwan and Borneo, surrounded by three seas the Philippines Sea, the South China Sea, and the Celebes Sea. The climate is tropical, temperatures ranging between 21-32°C, with a northeast monsoon in November-April and a southwest monsoon in May-October.
- 25. Philippines' islands are classified into three main geographical areas Luzon, Visayas, and Mindanao. With its topography consisting of mountainous terrains, dense forests, plains, and coastal areas, the Philippines is rich in biodiversity. It is considered as one of the mega biodiversity countries in the world with a high percentage of flora and fauna endemism.⁶
- 26. The country is significantly at risk and vulnerable to extreme weather events exacerbated by climate change. According to the report published in 2015 by the United Nations Economic and Social Commission for Asia and the Pacific, the Philippines was ranked third on a list of countries most exposed to natural disasters for the past 45 years. About 27.3 per cent of the total land area (8.34 million hectares) is considered to be vulnerable to drought, alternating with floods and typhoons on an annual basis. The country is annually struck by some 10 to 15 typhoons. The super-typhoon Haiyan in November 2013 killed over 6,000 people and displaced approximately four million people.
- 27. Agriculture, the sector on which two thirds of the poor depend for income and sustenance, is most vulnerable to vagaries of climate and weather. The Government estimates that between 2006 and 2013 disasters damaged over 6 million hectares of crops, with the total damage and losses in the agriculture sector of US\$3.8 billion, caused by 78 natural disasters (2 droughts, 24 floods, 50 typhoons/tropical storms, 1 earthquake and 1 volcanic eruption). 10
- 28. **Population.** The population of the Philippines was reported as 99.14 million in 2014, with 55 million living in rural areas (56 per cent of the total population). The average annual population growth rate was around 1.6 per cent in 2014. According to population projections, the Philippines' population will be 111.78 million by 2020. Indigenous peoples, recognized by the Philippines Constitution and the Indigenous Peoples' Rights Act (IPRA) of 1997, constitute around 10-15 per cent of the total population of the Philippines and live in 65 of the country's 78 provinces. Provinces.

⁹ ADB, Country Diagnostics Studies Philippines: Critical Development Constraints Economics and Research Department, 2007.

⁶ United Nations Development Programme (UNDP), country pages.

⁷ United Nations Economic and Social Commission for Asia and the Pacific. 2005. Overview of Natural Disasters and their Impacts in Asia and the Pacific 1970-2014.

⁸ After Vanuatu and Tonga.

Department, 2007.

10 Food and Agriculture Organization (FAO), The Impact of Natural Hazards and Disasters on Agriculture and Food Security and Nutrition: A Call for Action to Build Resilient Livelihoods, May 2015.

¹¹ According to the World Bank (World Development Indicators), total population is based on the de facto definition of population, which counts all residents regardless of legal status or citizenship, except for refugees not permanently settled in the country of asylum, who are generally considered part of the population of their country of origin.

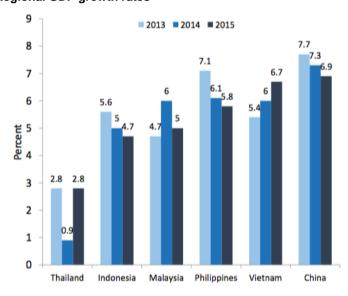
¹² World Bank, World Development Indicators.

¹³ Philippines Statistics Authority population projections.

¹⁴ An unofficial survey conducted by the National Commission on Indigenous Peoples (NCIP) estimates the population of indigenous peoples in the Philippines to be between 12-15 million. Main indigenous groups are collectively known as *Igorot* (northern mountains of Luzon), *Lumad* (southern island of Mindanao) and *Mangyan* (central islands and Luzon). (IFAD, *Country Technical Note on Indigenous Peoples' Issues*, 2005).

- 29. Filipino is the national language of the Philippines. In addition, there are more than 150 distinct indigenous languages and dialects. The official languages are Filipino and English. The population is predominantly Christian with 82.9 per cent Catholics, 5.4 per cent Protestants and 4.6 per cent Muslim.
- 30. **Economy.** The Philippines is among the fastest-growing economies in Southeast Asia. The country benefits from solid macroeconomic fundamentals, with strong growth, low and stable inflation, healthy current account surpluses, and more-than-adequate international reserves. The Gross Domestic Product (GDP) growth has been relatively strong and stable in recent years (figure 1 and table 3). The services sector has been the main engine of growth (table 3). Within South East Asia, the Philippines has the second value added in services as a percentage of GDP after Singapore. The GDP accounted for US\$284.6 billion in 2014. The Gross National Income per capita in 2014 was US\$3,500, hence the Philippines is classified as a lower middle income country.

Figure 1
Regional GDP growth rates



Source: World Development Indicators (WDI) and Bloomberg

Table 3

Philippines macro-economic indicators between 2008 and 2014

Indicator	2008	2009	2010	2011	2012	2013	2014
GDP growth (annual %)	4.3	1.2	7.6	3.7	6.7	7.1	6.1
Gross National Income per capita, Atlas method (current US\$)	2,240	2,490	2,750	2,640	3,000	3,340	3,500
Agriculture, value added (% of GDP)	13.2	13.1	12.3	12.7	11.8	11.2	11.3
Industry, value added (% of GDP)	32.9	31.7	32.6	31.4	31.3	31.2	31.4
Services, etc., value added (% of GDP)	53.9	55.2	55.1	55.9	56.9	57.6	57.3
Inflation, GDP deflator (annual %)	7.6	2.8	4.2	4.0	2.0	2.1	3.2

Source: World Bank. World Development Indicators.

¹⁵ 2000 Census of Population and Housing, conducted by the National Statistics Office.

¹⁹ World Bank, World Development Indicators.

8

¹⁶ Philippines Statistics Authority.

¹⁷ World Bank, *Philippine Economic Update Moving Full Speed Ahead: Accelerating Reforms to Create More and Better Jobs*, April 2016.

¹⁸ Organisation for Economic Cooperation and Development (OECD), *OECD Investment Policy Reviews: Philippines* 2016, *Philippine reform environment: Successes and challenges.*

- Although the economy of the Philippines has grown at a fast pace over last years, challenges to achieving more inclusive growth remain. Poverty afflicts about a quarter of the population and high rates of structural poverty remain, especially among households depending on agriculture.²⁰
- In terms of employment, the Philippines faces greater labour market challenges than its peers. The unemployment rate in the Philippines at around or above 7 per cent is higher than in the rest of the Association of Southeast Asian Nations (ASEAN)-5 countries.21
- South-East Asia is the world's most dynamic and diverse remittance market, with almost 13 million migrants living abroad. The Philippines ranks as the third biggest recipient of remittances in the world, having received US\$24.3 billion (over 10 per cent of GDP) in 2012, and accounts for over half of all remittances to South-East Asia. Personal remittances represented 9.8 per cent of GDP in 2013.²² The Commission on Filipinos Overseas estimated that as of December 2012, there were 10.49 million Filipinos overseas.²³
- **Public sector finance.** The fiscal health of the country has improved significantly over the past decade as a result of strong revenue collection, supported by the reforms of the value added tax and restrained spending. The main focus of public investment is on social services (e.g. health, education, social welfare). Agriculture and fisheries spending as part of total public increased more than twofold during 1998-2005, totalling PHP 47 billion in 2005.²⁴ A positive trend was also observed in recent years, with public expenditures for the sector increasing from 2.7 per cent in 2011 to 4.6 per cent in 2013. In 2015, PHP 89.1 billion went towards boosting agricultural production projects under the Department of Agriculture and its attached agencies.
- Political system. According to the 1987 constitution, the Philippines is a unitary presidential constitutional republic, with the President of the Philippines acting as the Head of State and the Head of Government, and functioning as the Commander-in-Chief of the Armed Forces. The President is elected by direct vote by people for a term of six years and may only serve for one term. The general elections were held on 9 May 2016 and the new administration took office on 1 July 2016.

Agriculture

- Despite the declining share in GDP, ²⁶ agriculture remains important for the country. In 2014 it accounted for 11.3 per cent of the national GDP and nearly 30 per cent of employment.²⁷ The total agricultural land area constitutes 42.7 per cent of the country's total land area. 28 Three-quarters of the cultivated area is devoted to subsistence crops and one-quarter to commercial crops, mainly for export.
- Crop, livestock/poultry and fishery subsectors. It was reported in 2014 that the crop subsector contributed 51.7 per cent of total agricultural production followed by fisheries (17.7 per cent), livestock (16.1 per cent) and poultry (14.5 per cent).²⁹ Main crops in order of value of production are: palay (paddy),

²¹ Indonesia, Malaysia, Singapore and Thailand. Organisation for Economic Cooperation and Development, Economic Outlook for Southeast Asia, China and India 2016: Enhancing Regional Ties, 2016.

²⁰ World Bank 2016.

²³ According to the Commission on Filipinos Overseas (2014), 4.93 million or 47 per cent of which are permanent migrants, 4.22 million or 40 per cent are temporary migrants and 1.34 million or 13 per cent are irregular migrants. ²⁴ World Bank, *Technical Working Paper: Philippines: Agriculture Public Expenditure* Review, 2007.

²⁵ Department of Budget and Management of the Republic of the Philippines, Sectoral distribution of Public Expenditures 2011-2013.

According to the World Bank, the share of agriculture GDP declined from 22 per cent in 1995 to 14 per cent in 2000.

World Bank, World Development Indicators.

²⁹ Philippines Department of Agriculture, Annual Report 2014.

- banana, corn, coconut, sugarcane, mango, cassava, rubber and pineapple. The Philippines is among the top producers of tropical fruit products in the world.³⁰
- Livestock production is undertaken mainly by subsistence or small-scale producers for domestic markets. The fishery sub-sector is largely export-oriented with products such as tuna, shrimps and prawns being among the top ten agricultural exports. At the same time, there are also many Filipinos dependent on fishing as a source of food and livelihoods, and poverty persists among these smallscale/marginal fisher folks. The sector is faced with complex problems (e.g. low coastal productivity, habitat and watershed degradation, illegal fishing practices. overfishing, lack of access to basic services) that threaten its resource base.
- Forestry subsector. Forest cover was estimated in 2003 at about 7.2 million ha, 39. or only 41 per cent of the amount of classified forest land. With an average reforestation rate of just 18,000 ha per year, increasing the density of forest cover remains a concern. ³¹ The continuing degradation of forests also contributes to low crop yields and the low rate of land utilization for agriculture, as it results in an inadequate water supply during the dry season and exacerbates damage to crops, fisheries, and rural infrastructure as a result of typhoons and increasing flooding during the wet season.
- Agricultural exports and imports. Philippine agricultural exports used to play a 40. prominent role in the economy by providing foreign exchange earnings and additional economic activities. However, with the increasing importance of nontraditional manufactured exports and the rapid growth of the service and industrial sectors, the share of agricultural exports to the country's GDP has reduced from 6 per cent in 1980 to 2 per cent in 2010, and from an exporter, the Philippines became a net importer of agricultural products. Top agriculture and fisheries exports include coconut oil (15 per cent), banana (14 per cent), tuna (11 per cent), pineapple and products (7 per cent). 32 The trade integration in the Association of Southeast Asian Nations will have important implication on Philippines agricultural sector, with increasing competition from other countries for certain commodities.
- Farms size. Philippine agriculture is mainly characterized by growing traditional 41. crops on small family-owned farms. The 2012 Census of Agriculture³³ reported 5.56 million farms/holdings covering 7.19 million hectares, hence an average area of 1.29 hectares per farm/holding. About 98 per cent of the total farms/holdings in the country in 2012 had size of 7 hectares and below. Of these, three in every five farms/holdings were below 1 hectare with an average area of 0.28 hectare per farm/holding. The decrease in total farm area is attributed to gradual conversion of farmlands to residential and commercial use. The land distribution exercise undertaken under the Comprehensive Agrarian Reform Program by the Government since 1993 also affected the decline in average farm size.

Poverty

It was estimated that 25.2 per cent of population lived below the national poverty line in 2012.³⁴ The same was reported as 26.6 per cent in 2006 and 26.3 per cent in 2009.³⁵ Although the proportion of poor families has been fairly constant between 2006 and 2012, due to the growing population, the number of poor families has risen from 3.8 million in 2006 to 4.2 million in 2012.³⁶ The proportion of Filipinos whose incomes fall below the food threshold (referred to as extreme poverty), was estimated at 10.5 per cent in the first semester of 2014.³⁷ It has

10

³⁰ Its share of the world's banana production was about 8 per cent in 2004, following only Thailand (24 per cent) and Brazil (9 per cent). It also accounts for 11 per cent of world production of pineapples. World Bank, Philippines Agriculture: Public Expenditure Review, 2007.

Asian Development Bank (ADB), Country Operations Business Plan: Philippines 2013-2015.

²⁰¹³ national statistics, http://countrystat.psa.gov.ph/?cont=3 (accessed February 2016).

33 Philippines Statistics Authorit, https://special Report-Highlights Of The 2012 Census Of Agriculture, 2012.

³⁴ Philippines Development Plan 2011-2016, Mid-Term Update (2014).

³⁵ 2012 Full Year Official Poverty Statistics, National Statistical Coordination Board, 2013.

³⁶ 2012 Full Year Official Poverty Statistics, National Statistical Coordination Board, 2013.

³⁷ Philippines Statistics Authority website. Accessed in February 2016.

- been noted that economic growth in the recent years has not been translated into poverty reduction in a significant way.³⁸ Relative to other countries in the region, the Philippines is considered to be lagging behind in poverty reduction efforts.³⁹
- 43. Furthermore, the most recent data on Gini coefficient (0.43) reveals high income inequality, suggesting that the economic growth has not been broad-based. This income disparity is one of the highest in Asia.⁴⁰ Inequality exists also within the country, with over 60 per cent of economic growth concentrated in only three administrative regions (National Capital Region, Central Luzon and Calabarzon).⁴¹
- 44. Beyond income poverty, the rate of multidimensional poverty⁴² was estimated to be 28.2 per cent in 2008. Disaggregating this number, deprivation is mainly characterized by deprivation in services, followed by deprivation in health.⁴³
- 45. Though a lower middle-income country, the Philippines has a food deficit, which is exacerbated by the combined effects of natural and man-made disasters and armed conflict. According to the 2015 Global Hunger Index, the food and nutrition situation in the Philippines is 'serious' despite steady improvements since the 1990s, positioning the country at 53 out of 104 countries. Prevalence of undernutrition remains an issue of public concern.⁴⁴
- 46. **Poverty in rural areas** is significantly higher (39.4 per cent) compared to urban areas (13.2 per cent), although urban poverty is also on the rise. ⁴⁵ Proportion of people living in poverty among fishermen and farmers has been consistently much higher than the average. ⁴⁶ Indigenous peoples, constituting 10-15 per cent of the country total population, are also considered to be among the poorest and most marginalised. In general, poverty is higher in regions where indigenous peoples are found or concentrated, in particular, Mindanao and Cordillera (in Luzon). ⁴⁷
- 47. The Philippines rural economy has been characterized by relatively poor performance of the agriculture sector. Factors include poorly developed infrastructure for transport, 48 a decline in the productivity and profitability of farming, smaller farm sizes, and degradation of natural resources. Access to improved agricultural technologies has been constrained by a weak extension system and high costs of inputs. Value chains for many commodities are underdeveloped, while product standards and quality systems have been ineffectively regulated. The result has been an under-investment by the private sector in agriculture.
- 48. Recurrent shocks and risks such as economic and frequent natural disasters, economic crisis and conflict are also factors for persistent poverty and inequality.

world Bank 2014; ADB 2009.

46 39.2 per cent (fishermen) and 38.3 per cent (farmers) compared to the national average of 25.2 per cent in 2012. National Statistical Coordination Board, press release "Fishermen, Farmers and Children remain the poorest basic sectors"

³⁸ ADB, Poverty in the Philippines: Causes, Constraints, and Opportunities, 2009. World Bank, Country Partnership Strategy for the Republic of the Philippines (2015-2018), 2014.

³⁹ With reference to the Millennium Development Goal of halving the poverty rate between 1990 and 2015, the Philippines has achieved a reduction of 38 per cent, compared to China of 80 per cent, Indonesia of 66 per cent, and Viet Nam of 73 per cent.

⁴⁰ For example, 0.38 in Indonesia, 0.36 in Viet Nam, while 0.42 for China (UNDP, *Human Development Report 2014*).
⁴¹ Ibid

⁴² The Multidimensional Policy Index (MPI) identifies poor and non-poor population based on the number of deprivations a person experiences with respect to education, health and living standards. The index, just like the Human Development Index (HDI), uses three broad dimensions of education, health and living standards.

⁴³ National Economic and Development Authority (NEDA), *Philippine Development Plan 2011-2016, Mid-Term Update*.

⁴⁴ World Food Programme (WFP), Country Brief, March 2016.

⁴⁵ World Bank 2014; ADB 2009.

⁴⁷ IFAD, Country Technical Note on Indigenous Peoples' Issues, 2005.

⁴⁸ Particularly roads, port facilities and inter-island shipping. About half of rural villages in the country lack all-weather access to the main transport system. Out of the overall road network of 196,686 km, gravel roads make up about 52 per cent, while 31 per cent are earth roads. Only some 17 per cent of the 121,442 km local (*barangay*) road network is paved. According to the World Economic Forum, in 2010 the quality of the Philippines' infrastructure ranked at the lower end among the Association of Southeast Asian Nations (ASEAN)-5, especially as regards transport.

- A study by the World Bank published in 2009⁴⁹ pointed out that while agriculture had significant roles to play in rural poverty reduction, its relative importance had reduced substantially over the past few decades and the relative role of nonagricultural and non-farm sectors grew. It suggested that the 'pathways' out of rural poverty diversified and that agricultural growth might not always be the primary engine of rural poverty reduction in some areas.
- Despite persistent poverty, the Philippines has fared relatively well in **Human** 50. **Development Index** (HDI), particularly in comparison to other Southeast Asian nations. It is classified as medium-HDI country and was ranked 117th out of 187 countries and territories in 2013.⁵⁰ In general, the HDI for the Philippines registered steady increase over the years. The HDI of 0.660 in 2013 is above the average of 0.614 for countries in the medium human development group but below the average of 0.703 for countries in East Asia and the Pacific.
- **Gender-related indicators** for the Philippines are overall favourable, although the ranking of the country varies greatly depending on the source and indicators. With regard to the Global Gender Gap, it was ranked 7th out of 145 countries (the region's highest).⁵¹ The 2014 Gender Development Index⁵² gives the country a score of 0.977, indicating high equality in HDI achievements between women and men (0.649 and 0.664). The Social Institutions and Gender Index,⁵³ which measures gender-based discrimination in social norms places the Philippines among countries with a medium level of discrimination in social institutions, ranked 58th out of 160 countries.
- 52. Despite relatively favourable situation and the gains achieved in the last years, women in the Philippines still face marginalization and situations of disadvantage, particularly in the world of work:⁵⁴ female participation in the labour market in 2014 is 51.1 per cent compared to 79.7 per cent for men. 55

Policy, legislative and institutional framework

- Over the past two decades, the Government of the Philippines has put poverty 53. reduction as one of its highest priorities. The **Philippine Development Plan** (PDP) 2011-2016 (updated in 2014) adopts a framework of inclusive growth, with good governance and anticorruption as the overarching theme of each and every intervention. The strategic objectives of the PDP are: (i) attaining a sustained and high rate of economic growth that provides productive employment opportunities; (ii) equalizing access to development opportunities for all Filipinos; and (iii) implementing effective social safety nets to protect and enable those who do not have the capability to participate in the economic growth process.
- 54. The Plan sets out a strategy for the agriculture sector, with three distinct goals: (i) improved food security and increased rural incomes; (ii) increased sector resilience to climate change risks; and (iii) enhanced policy environment and governance. One of the priorities of the Government in the sector has been self-

⁵⁵ UNDP, 2014.

⁴⁹ World Bank. 2009. Technical Working Paper: Land Reform, Rural Development and Poverty in the Philippines: Revising the Agenda.

⁵⁰ UNDP, Human Development Report, 2014.

⁵¹ The Global Gender Gap Index examines the gap between men and women in four fundamental categories: Economic Participation and Opportunity, Educational Attainment, Health and Survival and Political Empowerment. World Economic Forum, Global Gender Gap Report, 2015. The score is particularly high the categories of "educational attainment" and "health and survival". The country was found less performing in the "economic participation and opportunity" category (e.g. in terms of labour force participation and estimated earned income).

In the 2014 HDR, a new measure was introduced, the Gender Development Index, based on the sex-disaggregated HDI, defined as a ratio of the female to the male HDI. The Gender Development Index measures gender inequalities in achievement in three basic dimensions of human development: health, education, and command over economic resources. The closer the ratio is to 1, the smaller the gap between women and men. ⁵³ Organisation for Economic Cooperation and Development, Social Institutions and Gender Index (SIGI) 2014. The

SIGI covers five dimensions of discriminatory social institutions, spanning major socio-economic areas that affect women's lives: discriminatory family code, restricted physical integrity, son bias, restricted resources and assets, and restricted civil liberties. The SIGI's variables quantify discriminatory social institutions such as unequal inheritance rights, early marriage, violence against women, and unequal land and property rights.

International Labour Organization, Gender Equality in the Philippines, 2014.

sufficiency of food staples, in particular of rice.⁵⁶ Based on the sector underperformance in the period 2011-2013, the 2014 revised PDP strategies for the sector particularly focus on increasing productivity, forward linkage with the industry and services sectors, resilience to risks, including climate change.

- Key sectoral policy framework include the following (see also annex VI):
 - Comprehensive Agrarian Reform Program. Initiated in 1988, the Comprehensive Agrarian Reform Program aims to redistribute private and public agricultural lands to farmers and farmworkers who are landless for an equitable land ownership. Agrarian reform beneficiaries have been among the main target group for IFAD support.
 - The Agriculture and Fisheries Modernisation Act is a comprehensive legislation that provides blueprint for the sector's modernization and rural development.
 - The Indigenous Peoples Rights Act (IPRA) is a landmark legislation, which entered into force in 1997 to recognize, protect and promote the rights of indigenous peoples. The National Commission on Indigenous Peoples (NCIP) was created to establish implementing mechanisms and appropriate funds.
- As an overarching umbrella, the National Convergence Initiative (NCI) aims to 56. rationalise and improve the provision of agricultural services to farmers and provide a more broad-based approach to reduce rural poverty. The Government is pursuing the National Convergence Initiative to maximize resources available and synchronize the initiatives of the three departments engaged in rural development: Department of Agrarian Reform (DAR), Department of Agriculture and the Department of Environment and Natural Resources (DENR).
- The Local Government Code was enacted in 1991 to "provide for a more responsive and accountable local government structure". 57 Administratively, the country is composed of LGUs and one autonomous region, the Autonomous Region of Muslim Mindanao. 58 LGUs are divided into three levels: provinces, cities and municipalities, and barangays, the smallest political unit. Each level of LGU is headed by an elected chief executive (governor, mayor, or barangay captain) and has a legislative body or Sanggunian (composed of an elected vice-governor/vicemayor and council members). As of June 2015 the Philippines is organized in 81 provinces, 144 cities, 1,490 municipalities and 42,029 barangays.⁵
- Under the Local Government Code, many functions in the agricultural sector have been devolved from the Department of Agriculture to LGUs, and similar devolution took place in other Government agencies. LGUs are responsible for expenditures which used to be those of the Department of Agriculture and other national agencies. For instance, the provision of extension services at the provincial and municipal level is currently under responsibility of LGUs.
- The key **technical departments** involved in the agricultural and rural 59. development are the Department of Agriculture (and its attached agencies),60 DAR, DENR, and the Department of Trade and Industry (DTI). The key national oversight agencies that IFAD has worked with are the National Economic Development Authority (NEDA), the Department of Finance, the Department of

⁵⁶ Around 70 per cent of the operating expenses of the Department of Agriculture was for the crop-sector (between 2010 and 2012), and about 60 per cent of the operating expenses for the crop sub-sector was for rice programmes. (Aquino et al. 2013).

The Constitutions of the Republic of the Philippines.

This is an autonomous region of the Philippines, located in the Mindanao island group, which comprises five predominantly Muslim provinces and cities: the provinces of Basilan, Lanao del Sur, Maguindanao, Sulu and Tawi-Tawi, and the cities of Marawi and Lamitan. It was created by virtue of the Republic Act No. 6734 which signed into Law by the Late President Cory C. Aquino in 1989. Philippines Statistics Authority.

⁶⁰ Attached agencies include: Agricultural Credit Policy Council, Bureau of Fisheries and Aquatic Resources, Cotton Development Administration, Fertilizer and Pesticide Authority, Philippine Fiber Industry Development Authority Livestock Development Council, National Agricultural and Fishery Council, National Meat Inspection Service. Philippine Carabao Center, Philippine Center for Postharvest Development & Mechanization, Regional Offices.

Budget Management, the Commission of Audit, and the National Anti-Poverty Commission.

Governance and conflict

- 60. **Corruption and transparency.** Corruption is often cited as one of the major hindrances to development in the Philippines. The 2012 Conference of the States Parties to the United Nations Convention against Corruption indicated that the Philippines's regime is only partially in compliance with the standards and principles of the Convention. While a couple of laws have been adopted to implement the Convention, many areas still remain to be regulated in more detail. Enforcement of existing legislation was also found insufficient.⁶¹
- 61. In 2015, the Philippines ranked 95th among 168 countries in the Corruption Perceptions Index⁶² released by Berlin-based Transparency International. The country's ranking in 2015 declined from 2014 (85th) but notably improved from 2010 (134th). In fact, in the Southeast Asian region, the Philippines's ranking is better than the majority of the countries.⁶³
- 62. The Government has instituted reforms that are expected to allow for more transparency in its operations and in the use of public funds. Websites of Government agencies have been mandated to feature appropriated budget, public offerings, and project implementations status, for public access and scrutiny. The Department of Budget and Management has likewise built online infrastructure that provides citizens the opportunity to monitor the disbursement of public funds.
- 63. **Fragility and Conflict.** The Philippines has suffered ideological and territorial conflicts for the past 40 years, particularly from the Moro separatist movement in southern Philippines (Mindanao) and the communist insurgency more generalized throughout the country.
- 64. For over four decades, Mindanao has been the scene of armed conflict between the Philippine Government and the separatist groups known as the Moro National Liberation Front and the Moro Islamic Liberation Front. Overall, although religious differences have partly shaped the conflict, the roots of the conflict have been the clash of interests in land and other natural resources. ⁶⁴ This long-running conflict has seen the destruction of private property and social infrastructure, resulting in the deterioration of living standards and the country's highest level of poverty. Between 2000 and 2010, over 40 per cent of families in Mindanao were displaced at least once as a result of the conflict. ⁶⁵
- 65. In 2012 the Government of the Philippines and the Moro Islamic Liberation Front signed the Framework Agreement on the Bangsamoro, 66 which outlines the process of transition from the Autonomous Region of Muslim Mindanao to a new Bangsamoro autonomous political entity. A peace agreement was further signed in 2014 (Comprehensive Agreement on the Bangsamoro), paving the way for the Bangsamoro autonomous political entity.
- 66. The Communist Party of the Philippines and its New People's Army launched their armed struggle against the Philippine Government in 1968. The insurgency waged by the New People's Army over the years is reported to be one of the deadliest in the Philippines. The group is listed on the Foreign Terrorist Organization list of the United States State Department. Talks between the Communist Party of the

⁶¹ UN Convention Against Corruption Civil Society Review: Philippines, 2012.

⁶² The index measures the perceived levels of public sector corruption around the world, scoring zero for most corrupt territories and 100 for least corrupt countries. It is a composite index, drawing on corruption-related data from expert and business surveys carried out by a variety of independent and reputable institutions.

⁶³ The countries in the region ranked higher than the Philippines are: Malaysia (54th), Thailand (76th) and Indonesia (88th). Transparency International, corruption by county. http://www.transparency.org/country/%20-%20PHL DataResearch SurveysIndices#TLS.

⁶⁴ World Bank, *The Mindanao Conflict in the Philippines: Roots, Costs, and Potential Peace Dividend*, Paper 24, February 2005.

⁶⁵ World Food Programme.

⁶⁶ Framework Agreement on the Bangsamoro.

Philippines' political arm and the Government have been sporadic over the years. The most recent high-profile formal talks between the Government and the Communist Party of the Philippines were in Oslo in 2011. However, an agreement has yet to be reached.

67. Apart from the Moro National Liberation Front and the Moro Islamic Liberation Front, and the New People's Army, the peace and security in Mindanao, particularly in the Southern part, is complicated by the emergence of non-ideological armed groups. Prominent of these groups is the Abu Sayyaf Group, with leaders who split from the Moro National Liberation Front in early 1990s, that has engaged in kidnappings for ransom, bombings, assassinations and extortions.

Official Development Assistance (ODA)

68. NEDA reported that the Philippines' ODA portfolio in 2015 totalled US\$15.71 billion (81 per cent in loans). The share of the agriculture, agrarian reform and natural resources sector in the ODA portfolio was 12 per cent for loans and 18 per cent in grants. IFAD share was 7.2 per cent of the loan portfolio in the agriculture, agrarian reform and natural resources sector and 5.3 per cent of the combined portfolio of loans and grants in the sector.

Table 4

ODA portfolio (loans and grants)

	Number	Amount (US\$ m)	Main development partners	Amount – AARNR sector (US\$ m)	AARNR sector - % of total loan or grant
Loans	73	12 661	Japan (43%), World Bank (27%), ADB (25%)	1 522	12
Grants	460	3 051	United States of America (42%), Australia (19%), United Nations (12%), European Union (8%)	550	18
Total		15.71	Japan (35%), World Bank (22%), ADB (21%), United States of America (8%)	2 072	13

Source: NEDA, 2015. ODA Portfolio Review Report.
AARNR = Agriculture, agrarian reform and natural resource sector.

- 69. In 2015, the Japan International Cooperation Agency had the biggest share in the loans portfolio with US\$5.39 billion for 25 loans, followed by the World Bank (US\$3.38 billion) and the Asian Development Bank (ADB, US\$3.17 billion). Total assistance from the World Bank, Japan International Cooperation Agency, and ADB constitutes 94.3 per cent (US\$11.94 billion) of the loans portfolio.
- 70. Infrastructure sector has the largest share of the loans portfolio, followed by the social reform and community development, governance and institution development, agriculture, natural resources and agrarian reform, and industry, trade and tourism.
- 71. In terms of regional distribution (2015), the largest share of ODA targeted Luzon (45 per cent share of loans and grants), followed by Visayas (33 per cent) and Mindanao (22 per cent). The ODA share in Mindanao has seen an increase in the last years. Of the US\$4.1 billion country's ODA commitments in 2009 that were not nationwide or multiregional in coverage, Mindanao accounted for only 11 per cent. ODA commitment was then heavily skewed in favour of Luzon with its share of 81 per cent. 88
- 72. In 2013, the Government adopted a policy of reviewing and appraising development project proposals based on technical and financial merits first, separate from consideration of possible lenders/development partners. It is only when ODA is determined to be the appropriate source of financing that the

⁶⁸ NEDA, *Mindanao Strategic Development Framework 2010-2020.*

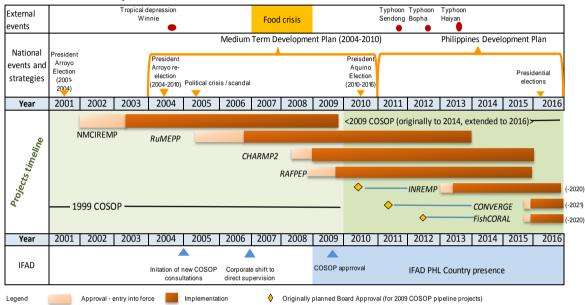
⁶⁷ NEDA, *ODA Portfolio Review Report*, 2015, Computed from table 2.11 on Regional Distribution.

Government (Department of Finance, NEDA, Department of Budget Management and relevant technical agency) are to lead exploratory discussions with potential development partners having the required foreign expertise/technology, while also taking into consideration the development partners' capacity to meet target implementation schedules, and the terms and conditions in financing the project.⁶⁹

B. IFAD's strategy and operations for the CSPE period Overview of IFAD operations

73. Figure below provides the timeline related to IFAD loans that are covered in this evaluation and key events.

Figure 2 National events and portfolio timeline



- 74. **Lending portfolio.** The main sub-sectors and focus of seven loan-financed projects covered in this CSPE include: community development, agriculture, natural resource management, micro/rural finance and enterprise, irrigation development, rural infrastructure, marketing and value chain development. The latest project (FishCORAL) is the first entry in the fisheries sub-sector, even though there were some earlier projects with fisheries and coastal management activities as part of community based natural resource management.
- 75. Figure 3 shows the total project costs (US\$401 million) by sub-component types⁷⁰ and figure 4 only the IFAD financing (US\$ 153 million) plus European Union grant (for RaFPEP) by categories. A couple of points are noted. First, either as a total of project costs or IFAD financing, the proportion of cost for project management or recurrent costs is relatively small. Second, the large proportion of investment on natural resource management (NRM) (figure 3) has been due to INREMP and especially the large cofinancing by ADB.
- 76. Projects have been a mixture of area-based ones with multi-sectoral components to be driven by participatory development planning processes (in Cordillera and Mindanao), and those with wide geographical coverage with sectoral focus (e.g. microenterprise, rural finance, irrigation development).

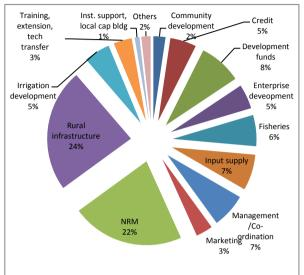
⁶⁹ Government of the Philippines. Memorandum dated 17 February 2013 by the Investment Coordination Committee titled "Proposed Revisions on Investment Coordination Committee Review/Evaluation Procedures and Parameters (Evaluating Proposals Separate from Source of Financing)".

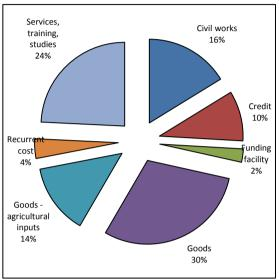
⁷⁰ Based on the IFAD database – Grants and Investment Projects System (GRIPS). Sub-component types defined therein were further grouped by the CSPE team in order not to have too many types. For example, "irrigation infrastructure" and "irrigation management" were both labelled under "irrigation development".

77. According to the IFAD's performance-based allocation system, the resource envelope for the Philippines in the period 2016-2018 is US\$79 million, the 6th in the Asia and the Pacific region in terms of the volume, after China, India, Bangladesh, Pakistan and Viet Nam, and about 7.7 per cent of the total allocation for the region. The financing amount in the active portfolio increased significantly in 2015 with the approval of two projects with the IFAD financing of US\$54 million.

Figure 3
Total project financing by sub-component types for seven projects covered in CSPE

Figure 4
IFAD financing by category types for seven projects covered in CSPE





Source: IFAD database

Source: Financing agreements and amendments Note: Original loan/grant categories were grouped by the CSPE team

- 78. The IFAD portfolio in the Philippines in the initial period had a very high proportion of projects initiated by other major financiers (ADB or the World Bank)⁷¹ compared to its portfolios in other countries in the region. Co-financing and supervision as cooperating institution by ADB or the World Bank used be the predominant modality of IFAD operations up to around 2000, but since then IFAD has had more projects without cofinancing by other international financial institutions and has also engaged in direct supervision, in line with the shift in the corporate policy on supervision. In the active portfolio, INREMP is the only project with significant cofinancing by ADB, which is also responsible for supervision.
- 79. The diversity of government agency partners in the loan-financed projects is a notable point in the IFAD portfolio in the Philippines. They include: Department of Agriculture, DAR, DTI, National Irrigation Administration (NIA), National Food Authority, Bureau of Fisheries and Aquatic Resources, NCIP, National Anti-Poverty Commission, NEDA, Department of Budget Management, Department of Finance and Commission of Audit.
- 80. **Grants.** IFAD has provided grants to cofinance loans and financed country-specific and regional grants which include the Philippines as benefitting country (see annex V for a list of grants under implementation after 2010). Among seven loan-financed projects approved after 2000, three included grants through IFAD as an integral part of the project design and financing agreements with the Government. Of these three, a sizable grant for RaFPEP came from the European Union (US\$13 million) at the time of food crisis in 2008.
- 81. The country specific grants not associated with loans since 2010 included a particular case approved by the Executive Board in 2014 in response to Typhoon

⁷¹ International Bank for Reconstruction and Development. Out of six projects approved before 1995, only one was initiated by IFAD.

- Haiyan with an exceptionally large amount over US\$4 million. Other countryspecific grants include those to Government agencies⁷² as well as nongovernmental organizations and academic institutions.⁷³
- Regional grants have included those with international agricultural research 82. institutions (i.e. International Potato Centre, World Agroforestry Centre [ICRAF], International Crops Research Institute for the Semi-Arid Tropics, International Rice Research Institute [IRRI]) relating to particular types of agricultural commodities or agricultural technologies, involving research and development, as well as regionwide support to strengthening farmer organizations (covering the Philippines and also with the main grant recipient located in the Philippines), grants to nongovernmental organizations with a focus on remittances.

IFAD country strategy in the Philippines

- IFAD has prepared two COSOPs, the first one in 1999, and after an extended 83. period, in 2009. The preparation of the 2009 COSOP was based on "a lengthy participatory process", ⁷⁴ which started in 2004. The 2009 COSOP was supposed to cover the period 2010-2014, but its mid-term review (MTR) in 2012 proposed an extension up to 2016 in order to have a "greater chance of achieving the strategic objectives" given the slow progress in the portfolio, as well as to align the COSOP completion date with the end of the PDP period (2011-1016). At the MTR, revisions were also made in the results management framework (see annex VIII).
- The strategic thrusts in both COSOPs largely remained similar, in terms of the main target group (i.e. upland dwellers/indigenous peoples, agrarian reform beneficiaries, fisher folks), intervention sub-sectors/areas (natural resource management, micro/rural finance, microenterprise and agri-business development community development, coastal management), as well as cross-cutting issues identified (i.e. local capacity-building, decentralization, resilience to shocks, etc.). But the geographic focus was somewhat broadened. The formats of these two COSOPs are different but key elements of both documents can be discerned and summarized in table 5.
- The 2009 COSOP proposed a geographic focus on the 20 poorest provinces, that 85. was largely in line with past projects and the anticipated pipeline. But in fact it was an impractical approach. Poverty assessments have a high degree of statistical error and the list of provinces in the poorest cluster change from year to year. This point is examined in more detail under relevance of the country strategy and programme in section VI.A.

⁷² For example, a grant of US\$200,000 approved in 2010 to the National Economic and Development Authority for technical assistance on institutional strengthening of results-based monitoring and evaluation for Government agencies. Including a grant managed by the IFAD Strategy and Knowledge Department to a national university to conduct an ex-post impact evaluation of RuMEPP. ⁷⁴ IFAD, Philippines 2009 COSOP.

Table 5 Key elements of 1999 and 2009 COSOPs

	COSOP 1999	COSOP 2009
Strategic objectives (SOs)	 "Key elements of IFAD strategy" (selected points) Focus on beneficiaries/areas which are jointly perceived by 'partners' as priorities Assess and prioritise the needs for 'asset control' by potential beneficiaries Monitor beneficiaries not only in terms of impact but susceptibility to external economic, social and environmental 'shock' both now and in the future Identify and include the stakeholders in any proposed initiative from initial stages, including the roles in implementation. Complementarity of resources and interventions of partners Focus on devolved/decentralised implementation Strengthen the capabilities of both service delivery institutions at LGU level and the beneficiaries Improving quality of life with comprehensive interventions 	1) Upland poor households in the 20 poorest provinces – particularly those of indigenous peoples and agrarian reform beneficiaries – have improved access to land and water resources and gainfully use these sustainably. 2) Entrepreneurial poor in selected rural areas, particularly in the Visayas, and northern and western, southern and eastern, and central Mindanao, have improved access to markets and rural financial services to improve the value chains of agribusiness systems benefiting poor farmers, livestock producers, fishers, marginalized groups, women and rural entrepreneurs*. 3) Selected marginalized and poor communities dependent on coastal resources in Bicol, eastern Visayas, northern Mindanao and the Autonomous Region for Muslim Mindanao have sustainable access to fisheries and other productive coastal resources, use sustainable management practices and diversify livelihood opportunities to meet their basic needs, in particular food.
Geographic focus and coverage	Regions V (Bicol), VII (Panay Island); VIII (Samar and Leyte); X (Northern Mindanao) and XIII (Caraga) as specific regions for "future interventions within "Mindanao and Visayas".	20 poorest provinces: Abra, Agusan del Sur, Apayao, Kalinga, Lanao del Norte, Lanao del Sur, Maguindanao, Masbate, Misamis Occidental, Mt. Province, Nigros Oriental, Northern Samar, Occidental Mindoro, Oriental Mindoro, Sarangani, Sulu, Surigao del Norte, Surigao del Sur, Tawi-tawi and Zamboanga del Norte (Regions covered: Autonomous Region of Muslim Mindanao (ARMM), CAR, IV-B, V, VI, VII, VIII, IX, X, XII, XIII).
Opportunities for innovation	Section on "Main opportunities for project interventions and innovation" discusses mainly the opportunities for interventions and not for innovation. For the former, the main elements include the following: • Support to strengthen the capacity of community organizations and LGUs • Enterprise and marketing development, developing capacity of individuals and groups. Skills training for enterprise development, development of private sector approaches, development of saving facilities • Community-based resource and environment management	 Access to land for indigenous peoples (e.g. certificate of ancestral domains) (SO1) Sustainable farming for upland areas (SO1) Agri-business and value chains development for the poor, microfinance, microenterprise (SO2) Coastal communities to be helped to identify ways of nurturing fragile environment maximise and diversify incomes. Coastal management (SO3) Harness remittances for productive purposes improving the coping strategies for climate change and natural or man-made calamities Rural financial and weather insurance, community-based participatory development approaches
Target group	Findings of the consultation workshops identified "upland groups (including indigenous peoples and agrarian reform beneficiaries), coastal fisher folk and landless groups" as the IFAD target group.	 Indigenous peoples and other marginalized groups such as woman-headed households and upland settlers Agrarian reform beneficiaries Small farmers Artisanal coastal fishers Landless labourers/farm workers Micro and small-scale entrepreneurs Local Government Units of poor communities
Policy dialogue	 Policy reform in the financial sector Roles of the private sector, state, local government and local communities, promoting the focus on rural empowerment, decentralization and good local governance Rural "asset" control (including land tenure issues) 	"Policy linkages": Land tenure issues for indigenous peoples and agrarian reform beneficiaries; policy/regulatory environment for microfinance and microenterprise promotion; decentralization; remuneration for (environmental) services provided by the indigenous peoples and others.

	COSOP 1999	COSOP 2009
Country programme		Country programme manager based in Rome supported by a country programme management facilitator/knowledge management officer, filled by a fixed-term consultant. NEDA to co-supervise all IFAD projects (may also lead some supervision missions). IFAD to be represented in each mission by staff or one or two internationally-recruited consultant.
Partnerships	Partnerships with non-governmental organizations mentioned under section "Outreach and Partnership Possibilities with non-governmental organization, National and Local Initiative". No mention of other partnership opportunities, except for local governments.	Government: NEDA, Department of Finance, Department of Agriculture, DENR, DAR & DTI. Donors: ADB, Canadian International Development Agency, European Commission, FAO, OPEC Fund for International Development, United Nations Development Programme (UNDP), United States Agency for International Development. Non-governmental organizations, academic, research organizations and the private sector (only in vague terms).
Knowledge management	No mention	Annual country programme review meetings; annual knowledge and learning markets; regular updating of PBAS scores; conducting studies and workshops/seminars. Communicating knowledge products through a supportive infrastructure comprising a national website Promoting knowledge sharing and learning culture within and among IFAD projects and partners.

^{*} The wording for Strategic Objective 2 changed slightly in the COSOP MTR report (see also section VI.A). The table contains the original wording.

Key points

- The Philippines is among the fastest growing economies in Southeast Asia. Economic growth has been relatively strong and stable in recent years. With the Gross National Income per capita of US\$3,500 in 2014, the country is classified as a lower middle income country. However, the economic growth has not been translated into poverty reduction in a significant way. Poverty in rural areas is significantly higher than urban areas.
- Despite declining share in the GDP, the agriculture sector remains important to the country's economy and rural livelihoods. The agriculture sector accounted for 11.3 per cent of the national GDP and nearly 30 per cent of employment.
- The country is ranked relatively high for various gender-related indicators.
- The Philippines is highly prone to devastating typhoons.
- The country has faced conflict situations over four decades, especially in Mindanao with the Moro separatist movement, as well as the communist insurgency in different parts of the country.
- With the presence of development partners with large resource envelopes, IFAD financing is a very minor part in the ODA in the Philippines (about 5 per cent in the agricultural sector).
- IFAD has had COSOPs in 1999 and 2009. The coverage of the 2009 COSOP was extended to 2016 at the time of its MTR, in order to be aligned with the government's development plan (PDP 2011-2016). All three pipeline projects included in the 2009 COSOP have experienced a long gestation period.
- The Philippines portfolio has been a mixture of area-based ones with multi-sectoral components based on participatory approach, and those with wide geographical coverage with sectoral focus. The main target group has included upland farmers, indigenous peoples, agrarian reform beneficiaries and fisher folks. Geographical coverage has been extensive between different projects.

III. The lending portfolio

A. Project performance and rural poverty impact

86. This section provides assessment of the lending portfolio on the following evaluation criteria: relevance, effectiveness, efficiency, rural poverty impact and sustainability of benefits.

Relevance

- 87. Relevance looks at the extent to which the objectives of a development intervention are consistent with beneficiaries' requirements, country needs, institutional priorities and partner and donor policies. It also entails an assessment of project design and coherence in achieving its objectives.
- 88. The projects are generally well aligned with the Philippines Medium Term Development Plan 2004-2010 and are similarly coherent with the PDP 2011-2016. Project thrusts respond to all three goals of the PDP for the agricultural and fisheries sector, comprising food security and rural incomes, resilience to climate change and improvements to the policy environment and sector governance. In particular, the projects reflect IFAD's responsiveness to national policies under the Government's Comprehensive Agrarian Reform Program (1988 and 2009), Indigenous People's Rights Act (IPRA-1997), and Agriculture and Fisheries Modernization Act (1997).
- 89. The projects in general also fit well with the outcome objectives of IFAD's Strategic Frameworks (2007-2010 and 2011-2015), specifically a focus on increased incomes and food security together with strengthened in-country capacities through provision for policy dialogue, decentralization of public sector institutions, strengthened organizations and institutions, and enhanced private sector capacity and investment. In some respects the projects predate new directions that emerged in the 2011-2015 Strategic Framework, especially for integration of poor rural people within value chains and a more explicit emphasis promoting gender equality and women's empowerment as one of the principles of engagement, both of which are significant features of the portfolio. The one area highlighted in the 2011-2015 framework that is absent from the projects in the Philippines is attention to creating viable opportunities for rural youth. In fact youth have been involved in projects and could have been more explicitly identified in planning documents.
- 90. **RaFPEP stands out in the portfolio in terms of strategic direction.** This "programme" was conceived and designed "outside" the 1999 and 2009 COSOPs, in response to the food price crisis and in support of the Government's Rice Self-Sufficiency Plan 2009-2010 with two distinct and somewhat disconnected subprojects: the *Rapid Seed Supply Financing Project* (RaSSFiP) for the emergency phase of one year (2009) followed by the *Irrigated Rice Production Enhancement Project* (IRPEP) for the developmental phase of six years. See box 1.

⁷⁵ RaFPEP was designed and approved in 2008, i.e. before the later COSOP was approved in 2009. A nominal mention of possible support to emergency situation was added to the 2009 COSOP to retrofit the RaFPEP, rather than RaFPEP conceptualization having been driven by a country strategy.

Box 1 RaFPEP – an ambitious exception

The programme was a hybrid combining emergency assistance with a development project. The following points are highlighted with respect to the design and the review process. First, it packaged a response to soaring food prices by supplying seeds rapidly to increase paddy production, with a medium-term irrigation rehabilitation effort. Second, the financial package was unusual: more than 85 per cent of the IFAD loan and the European Union grant were allocated for RaSSFiP as "an urgent relief to fund a portion of the Government's seed acquisition and distribution programme for the dry season of 2009" (RaFPEP appraisal report). Third, IFAD and Government fast-tracked the processing in a manner that was unprecedented in the portfolio history.

Both RaSSFiP and IRPEP were in line with the government's priority: Rice Self-Sufficiency Plan, with improved inputs and irrigation as a means – but how about the alignment with IFAD's strategy? From a broad viewpoint, "increasing paddy production and productivity" would be considered to be in line with IFAD's strategy at corporate and country levels. But with regard to the RaSSFiP objective of "securing the supply of paddy seeds for communal irrigation systems (CISs) in regions 5, 6, 8 and 10, specifically for the 2009 dry season cropping", the fit of such short-term emergency support with the IFAD's mandate, strategy and its business model is less clear. The only relevant reference in the 2009 COSOP indicates (in the section of "opportunities for innovation") that "while IFAD is not an emergency agency, it can, in case of need, offer some urgent assistance similar to the 2008 RaFPEP, which responded to the soaring food prices that year", but it is not clear how this is considered to be an opportunity for innovation.

According to the loan negotiation minutes, the Government would have been agreeable to IFAD's financing only RaSSFiP, but financing only short-term seed supply would have been difficult for IFAD to justify. The design envisaged that the IFAD financing for RaSSFiP would be "monetized" for a longer-term investment in CIS under IRPEP, which apparently was receiving less attention at the time than national irrigation systems. Consequently, it was only a fraction (less than 10 per cent) of the IFAD financing allocated for IRPEP and the Government was to finance about 80 per cent of the IRPEP project cost. At the same time, despite the emphasis on IFAD's role and emphasis on providing "a bridge between an emergency response and medium- to long-term solutions that build the resilience of poor populations to such crises", the linkage between RaSSFiP and IRPEP was not clear.

In 2008, the world was alerted by the soaring food prices. The processing of RaFPEP at IFAD was rushed: six months from the inception (June 2008) to the board approval (December 2008) without a quality enhancement review. Such speedy process was based on the intention to disburse the bulk of funds by January 2009 to be in time for the planting season and reflected the sense of urgency in the international community. The record on the quality assurance review, conducted towards the end of the design process, shows that at that point, there were uncertainties about the quality of the proposed programme, especially the RaSSFiP part, but based on the sense of urgency, the quality assurance meeting concluded that the need to respond to the crisis urgently outweighed the concerns. It is worthwhile noting that the independent evaluation of the World Bank Group's response to the global food crisis^b had a similar finding that fast processing had a cost in terms of design quality, implementation, and results in some cases. In the end, the RaSSFiP's intention of speedy disbursement, seed procurement and distribution did not materialize.

91. The geographical coverage in the projects has tended to be wide spread. The selection of project areas was driven by a mixture of the Government's priority on the "poorest provinces" (as also stated in the 2009 COSOP) and the nature of interventions (e.g. based on watersheds for INREMP, or bays for FishCORAL). Annex IX shows the provincial coverages by different projects against the lists of "20 poorest provinces" at different points in time. For example, RuMEPP covered 19 provinces in five regions for the core programme activities, and even beyond 19

^a A study by Arlene Inocencio et al. indicated that public investment on irrigation seems to have fluctuated and and there has been a resurgence of spending on CIS in late 2000.

^b World Bank Independent Evaluation Group 2013. An Evaluation of the World Bank Group Response.

Reference: 1999 and 2009 COSOPs; RaFPEP design documents; RaFPEP quality assurance meeting minutes and reviewer's note; IFAD's response to the food price increases (REPL.VIII/3/R.4, July 2008).

provinces for the credit component. INREMP works in 9 provinces in 4 regions. Even in CHARMP2 with seemingly a more confined project area, the geographical coverage is guite large, across the whole CAR and mainly in upland remote areas. The inevitable consequences are: (i) relatively low intensity of investment per households and area; ⁷⁶ and (ii) possible challenges in implementation, management, monitoring and supervision of project activities.

- The target group, the needs, constraints and opportunities of different 92. groups, and differentiated strategy for reaching them were not always clearly identified. For example, "farmers on CIS" were treated the same way in RafPEP-IRPEP design, without any discussion on the differentiation between land owners, tenants and sharecroppers on irrigation schemes. It would have been important to have clarity on the target group and intended beneficiaries, even if all "water users" on supported schemes would benefit. Also, different RaFPEP basic documents provide different descriptions of the target group.⁷⁷ For RuMEPP, there was lack of clarity on the main target group in the project documents, whether the focus was to be more on poorer and lower end of the wide scale of those who are defined as "microenterprise", or on larger microenterprises, or both. Either case would have required tailored targeting strategies. In CHARMP2, the key approach to targeting was through selection of poor municipalities and then barangays. Most of the project activities were to be based on community-level participatory planning, and investments such as rural infrastructure would benefit the broad communities. At the same time, the consideration on how to ensure that planned activities and implementation (including working through groups) would be as inclusive as possible was not clearly reflected in the design.
- Nonetheless, there has been a strong focus on gender mainstreaming in 93. the projects. Even when there was little reflection on gender issues in design (e.g. RuMEPP, RaFPEP), the proposed project activities have been generally highly relevant to women with potential to contribute to their social and economic empowerment (e.g. microenterprise promotion in RuMEPP, with types of enterprises that are more in women's domains). In the RaFPEP design, the only reference in the design was on women's membership in irrigators associations and their management positions, but a gender strategy and relevant activities were developed by the implementers during the course of implementation.
- 94. Attention on youth, increasingly recognized as important part of the target group of IFAD, can be seen only in recent project designs, i.e. CONVERGE and FishCORAL, but not in previous projects. In part this may reflect the long lead time between initial project concept and subsequent preparation and appraisal visà-vis increased focus on this issue at IFAD in recent years as observed in the IFAD Strategic Framework 2011-2015 (see paragraph 89). For example, the CONVERGE design makes a specific reference to under-employed or unemployed rural youth who work as agricultural or other wage labourers, as a target group.
- The overall thrusts of project activities are judged to be relevant to the 95. **needs of the rural poor.** They have included strengthening of their institutions, enhancing livelihood opportunities through capacity-building and access to funding, improving rural infrastructure, strengthening natural resource management and land tenure, providing agricultural advisory services, enhancing technical and

report to the Board stated "poor paddy farmers" and that they would be "selected based on their poverty levels, exposure to natural calamities, and the likelihood of them encountering seed deficit for the 2009 wet season". The appraisal report does not have any information on the target group nor targeting approach, except for specifying the

regions.

⁷⁶ For example, in RuMEPP, over 70 per cent of the project cost was for the credit funds. With the "reflows" of funds, 61 per cent was disbursed for the credit operations outside the core 19 provinces. In the case of RaFPEP-RaSSFIP, majority of the beneficiary households received only certified seeds. In CHARMP2 covering 170 barangays, an analysis of the available data on investment per barangay and population data indicates that for almost 40 per cent of the barangays covered, an average investment per household comes to less than PHP20,000, though it should be noted that the project is still ongoing (though reaching the completion soon) and the final figures are likely to change.

The financing agreement indicated the target group as "primarily farm families in the programme area". The president

business skills of beneficiaries, and access to finance and markets. NMCIREMP also supported social sector services, which included training of community health workers and education.

- 96. **Investment in rural infrastructure is considered particularly relevant by the beneficiary communities.** Sub-projects are identified mainly through participatory process and have included farm-to-market roads, footbridges, footpaths, potable water systems, community irrigation systems, day care centers and multi-purpose warehouses. In CHARMP2, from the design stage, a decision was made not to invest in any new roads in order to avoid negative environmental impact in fragile areas. Access to markets and services was to be supported also by non-road infrastructure. At the same time, there is also a view from some LGUs that a total avoidance of opening up of new roads made it difficult or impossible for them to direct CHARMP2 investments to remote and isolated barangays that are accessible only on foot.
- 97. Most projects include support for formation or strengthening of organizations of beneficiaries, but their different roles and purposes are not always clarified. These groups and organizations can be in broadly two categories/levels: larger and more formal ones that may be generally termed as "people's organizations" (see box 2) many of which may have already existed, and smaller and informal ones that were to serve in most cases specifically for the respective projects. As for the latter, projects have promoted the formation of small groups for common enterprise activities: self-help groups (SHGs) in NMCIREMP or Livelihood Interest Groups (LIGs) in CHARMP2. SHGs/LIGs typically have the membership of 20-25 and are provided with project funds for their members to undertake a range of income generating activities.

Box 2 Civil society organizations, people's organizations

The 1987 Constitution of the Philippines, following the 1986 People Power Revolution which ousted then President Ferdinand Marcos, clearly recognizes participation and empowerment, including the important role of civil society organizations. For example, its Article XIII, Section 15 provides "The State shall respect the role of independent people's organizations to enable the people to pursue and protect, within the democratic framework, their legitimate and collective interests and aspirations through peaceful and lawful means". People's organizations "are membership organizations representing marginalized groups and often organized based on sector, issue, or geographical area". In some cases, the term "people's organizations" can be used in a broad manner and may also include cooperatives, for example.

It is not mandatory for such organizations to register with the Government, but only registered organizations gain legal status that permits them to enter into contracts and open a bank account. There are four government agencies that provide primary registration, which gives a legal or juridical personality to a civil society organization: the Securities and Exchange Commission, the Cooperative Development Authority, the Department of Labour and Employment, and the Housing and Land Use Regulatory Board. In addition to their primary registration with these agencies, civil society organizations wishing to take on particular activities need secondary registration or licenses or permits from other government agencies.

Source: Asian Development Bank. 2013. Civil Society Briefs – Philippines.

98. The roles of groups like SHGs/LIGs and what should be expected from them have not been made clear. SHGs/LIGs serve as a conduit to channel project support (finance and other services/training). Some of these small groups already existed, some are simply "sub-groups" within larger people's organizations, some are newly put together. In the project designs and/or during implementation, the expectation has been generated that these small groups would continue operating as (or should grow into) collective enterprises. While no doubt some of

⁷⁸ CHARMP2 appraisal report. June 2008.

them may sustain collective enterprise activities beyond the project period, there has not been careful examination of the continued relevance of such groups established or supported initially mainly as a channel for project service delivery, once the project is completed. Nor is there any reflection or data on the likely or acceptable levels of attrition, which can lead to unrealistically high assumptions about potential benefits.

- 99. On the other hand, the relevance of organizations with clear roles, responsibilities and status is evident. This is clearly a case with irrigators' associations (IAs) and the relevance of supporting them as a conduit for empowering the beneficiaries.
- 100. Relevance of design and implementation arrangements for value chain development is still to be proven. In one of the latest projects CONVERGE, agrarian reform community clusters are expected to prepare participatory value chain proposals to be managed by individuals or groups under the lead implementing agency DAR. There are some uncertainties on the capacity of public agencies (DAR as well as other collaborating agencies) to implement a project requiring commercial orientation such as CONVERGE and the capacity of peoples' organizations existing, revitalized or new to be effectively engaged with the private sector. On the other hand, DAR also has important roles and responsibilities to oversee and monitor private sector investment and contractual arrangements with agrarian reform communities to ensure transparency and accountability for welfare of beneficiaries. The CHARMP2 design included value chain support but there were some overlaps and confusion between components/sub-components and sequencing of activities.⁷⁹
- 101. Support to rural/microfinance has been one of the key elements in the portfolio, but with weaknesses in design. RuMEPP was designed with a bulk of project funds allocated for credit lines to microfinance institutions through the wholesale lender (Small Business Corporation). There were a number of assumptions underlying the design which did not hold true, including the assumption that there would be microfinance institutions in the project provinces with interest and capacity to channel credits to microenterprises utilizing the project-sponsored credit funds and that the main constraint for microfinance institutions was the shortage of liquidity. There was insufficient situation analysis and rationale for allocating a large proportion of the project funds for credit lines in the design.
- 102. In both NMCIREMP and CHARMP2, the design included a small allocation for credit funds, but not much detail was provided in the design. The CHARMP2 design was not clear on the rationale of the proposed sub-component activities and was left vague on how it should be implemented. In the first year of implementation, IFAD financed a study "to determine the credit status and needs of the target communities" intended "to determine how to proceed with the sub-component on micro-finance and income generating activities" as part of its implementation support. In the case of NMCIREMP, the design made it explicit that the allocation for a "credit reserve fund" was provisional and was to be confirmed for operations after the third year of the project, based on a review of the credit situation in the project area. In the case of the project, based on a review of the credit situation in the project area.

-

⁷⁹ CHARMP2 mid-term review report (2012).

⁸⁰ The CHARMP2 design envisaged that the project would follow a similar approach as RuMEPP in terms of disbursing the funds as wholesale loans through a government financial institution, but left the possible options of such financial institutions vague. There is also little indication that the design process undertook a basic situation analysis regarding the presence and profiles of potential microfinance institutions.

⁸¹ In NMCIREMP, the credit funds were converted to grants as the second level of "Poverty Alleviation Fund". The Poverty Alleviation Fund was set up in each project municipality to assist resource-poor households and indigenous people through SHGs with a small amount of grants disbursed to SHGs. The initial allocation for "credit reserve fund" was converted to what was termed as "PAF2" to make available larger amount of grants for commercial/enterprise activities. In CHARMP2, the funds were converted to a "livelihoods assistance fund" following the example of PAF under NMCIREMP.

- 103. The relevance of the project design elements supporting the management of common property resources is still to be demonstrated. Two of the three recent projects have a strong emphasis on natural resource management: watershed (INREMP) and coastal areas (FishCORAL). The projects include support for sustainable livelihoods and infrastructure development which mirror designs from other projects and are likely to be of interest to the target group. But for the other components dealing with management of common property resources, design documents do not provide sufficient evidence of farmers' willingness to participate and the expected benefits.
- 104. Project design supporting land titling for indigenous peoples needs a careful reflection, taking into consideration different contexts, as well as bearing in mind the challenges with coordination of different agencies⁸² and harmonization of different legislations. Working with indigenous peoples, including the issue of ancestral land rights has been an important element in IFAD's portfolio, specifically in NMCIREMP, the predecessor project of CHARMP2 (Cordillera Highland Agricultural Resource Management Project, CHARM1) and CHARMP2. As found in the previous project evaluations,⁸³ the support to the development of ancestral domain sustainable development and protection plan (ADSDPPs) and the issuance of certificates of ancestral domain titles (CADTs) by both NMCIREMP and CHARM1 was considered to be a success, and consequently it was decided CHARMP2 would continue this in collaboration with NCIP.
- 105. The target set in the CHARMP2 design (18 CADTs) was overly ambitious. In addition, the CSPE team's discussion in CAR highlighted that some indigenous peoples feel that obtaining CADTs was unnecessary as there had been a general acceptance of domains between different groups. Attempts to draw formal delineation provoked pressures to claim disputed border areas and led to an impasse in some instances. Such sentiment emerging in CAR reflects different situations of indigenous peoples in different parts of the country. More than 90 per cent of the population in CAR is indigenous peoples and questions of land tenure often concern competing claims between different groups. In Northern Mindanao they are a minority, are clustered in smaller communities and face competition over land from external parties (e.g. mining companies).
- 106. Even within CAR, there are differences between different groups of indigenous peoples, for example, in terms of the extent of authority of tribal leaderships and traditional practices. The relevance of land tenure security to improving their well-being was not sufficiently analysed in the CHARMP2 design even though the approach is of direct relevance to IPRA. The term "quality of life" was used in CHARMP2 project documents. Most likely this term was introduced based on the recommendation by the interim evaluation of CHARM1 and the technical review committee comments, but there was little elaboration on what it actually means and how to measure the progress.
- 107. While IFAD's aspiration to provide support in emergency situations in the face of a call by the international community and governments is well-acknowledged, a question is raised on what IFAD is actually best-placed to do and how. There were three emergency situations IFAD sought to respond to: the food crisis in 2008; typhoon Sendong in 2011; and typhoon Haiyan in 2013. RaFPEP-RaSSFiP was a response to the food crisis in 2008 (see box 1 earlier). After the typhoon Sendong, IFAD processed a top-up financing for RaFPEP-IRPEP, which was eventually cancelled. 84 Finally, as a response to typhoon Haiyan, IFAD provided

2012. This was intended to finance the rehabilitation of key irrigation systems damaged by the typhoon in one of the RaFPEP-IRPEP provinces, but eventually this financing was cancelled in 2014 as the Government funded the activities (Communication by the Department of Agriculture to IEAD dated 31 July 2011)

(Communication by the Department of Agriculture to IFAD dated 31 July 2014).

 ⁸² In particular, DENR, NCIP, DAR and Land Registration Authority under the Department of Justice.
 ⁸³ IFAD 2007. Cordillera Highland Agricultural Resource Management Project completion evaluation; IFAD 2009.
 Northern Mindanao Community Initiative and Resource Management Project project performance assessment.
 ⁸⁴ The top-up financing consisted of SDR1.53 million in Ioan and SDR0.85 million in grant, approved by in November
 ⁸⁰ This was intended to finance the reliabilitation of key irrigation systems damaged by the typhon in one of the

- a grant of over US\$4 million to finance seeds and fertilizer. This grant will be discussed in the section on non-lending activities.
- 108. As for RaFPEP-RaSSFiP, the whole sub-project was about distributing seeds (803,750 bags with the value of about US\$25 million with IFAD/European Union funding). The IFAD corporate document on its response to the 2008 food crisis⁸⁵ indicated that IFAD was to "assist its target group in building resilience to food price increases" through short, medium and long-term support, thus emphasising the IFAD's role with a long-term perspective, rather than emergency relief.⁸⁶ However, the linkage between RaSSFiP (short-term) and IRPEP (long-term) was not clear or at best minimal: they were two largely unrelated projects financed by one loan put under a "programme".
- 109. Some project designs were complex or under-designed and imposed challenges on the implementers in unpacking them. At one level, there are multitude of small activities and sub-components, especially in NMCIREMP and CHARMP2,⁸⁷ although the NMCIREMP Project Performance Assessment (PPA) did not consider this as an issue. In area-based community development projects like NMCIREMP and CHARMP2 mainly implemented through LGUs, such multi-faceted activities could still be feasible, but in CHARMP2, there were a number of activities/sub-components that were mentioned in the design without adequate guidance, for example, agribusiness/value chain. INREMP design is considered to be technical and complex, and in addition, involves many financiers, which apparently puts challenges on the implementers, especially in terms of financial management.
- 110. **Relevance assessment summary.** Overall, the portfolio is assessed to be moderately satisfactory (4) for relevance. IFAD projects fit with national policies and IFAD strategy and focus, and are generally responsive to the needs of the rural poor. Gender mainstreaming in project has been strong, even when it was not pronounced in the design. On the other hand, there have been some weaknesses in design, including insufficient reflection on the target group and targeting approach, under-design and over-assumptions, as well as the response to emergency. The extensive use of group formation for enterprise activities requires further reflection.

Effectiveness

111. The effectiveness criterion assesses the extent to which the interventions have met (or are expected to meet) their objectives, taking into account their relative importance. The assessment in this section focuses on the immediate outcomes of the projects and the initial effects, whereas broader and longer-term effects will be discussed in a later section on rural poverty impact. Four projects (NMCIREMP, RuMEPP, RaFPEP and CHARMP2) are covered here and the assessment takes into consideration design issues, as well as changes in the overall context which affected or are likely to affect implementation and results.

112. Based on the stated project objectives, expected outcomes and interventions (see annex X), the objectives of the portfolio under review are clustered into eight areas (table 6). The analysis starts by looking at the data on outreach, or participation by targeted beneficiaries, then continues with the progress towards objectives.

_

⁸⁵ IFAD response to the food price increases (July 2008). REPL.VIII/3/R.4.

⁸⁶ The document indicated that, as a short-term measures, its support is intended to "enable poor farmers to access essential inputs such as seeds and fertilizer, allowing them not only to prepare for the coming cropping season but also to establish a basis for sustained increases in production in subsequent seasons" and that such support should be "considered as distinct from emergency relief, food aid or social safety nets".

⁸⁷ For example, one of the five project components of CHARMP2 on "agribusiness development, and promotion of

⁸⁷ For example, one of the five project components of CHARMP2 on "agribusiness development, and promotion of income-generating activities" include numerous small activities including value chain development, organic farming, support services, microfinance, and income generating activities. The quality enhancement meeting at IFAD also commented on the complexity by pointing out numerous (16) sub-components, but the comparison of the formulation and appraisal reports does not seem to indicate much change, except that the term "sub-component" was dropped.

Table 6
Key areas of objectives of IFAD-supported interventions in the Philippines

	NMCIREMP	RuMEPP	RaFPEP- RaSSFiP		CHARMP2
Enhanced participation of communities in development processes, strengthened community-level institutions	***			*	***
Improved security over land, territories and resources by indigenous peoples	***				***
Improved natural resource management practices	***			*	***
Access to and adoption of improved means and technologies for agricultural production	*		**	***	**
Better linkages with markets for agricultural produce	*			*	**
Increased opportunities for microenterprise development, livelihoods diversification and rural employment	***	***		*	***
Better access to financial services	*	***			*
Improved rural infrastructure for better access to markets and services	***			*	***

^{*** =} key elements/focus with specific and direct mention in the project objectives, component objectives and/or outcomes; ** = not direct and explicit, but related elements observed in project descriptions to a reasonable extent; * = not direct and explicit, but related elements observed in project descriptions only to a minor extent.

- 113. <u>Outreach</u>. An analysis of data on the number of beneficiaries or outreach has proved to be challenging. There are inconsistencies in the figures between different reports⁸⁸ due to a number of factors including: (i) double-counting of the same beneficiaries under different activities; (ii) difficulties in defining and recording direct or indirect beneficiaries (CHARMP2, RuMEPP); and (iii) differences in interpretation of how beneficiaries are to be calculated. Bearing in mind these limitations, table 7 is presented to give a sense of the outreach in the portfolio. Actual achievements could vary owing to inconsistent definitions and so would the intensity of support, even within the same project.
- 114. RaFPEP-RaSSFiP is an outlier in the sense that the beneficiaries under this subproject are those who received certified rice seeds, hence, with minimum investments. The planned number of beneficiaries of over 1 million was based on the availability of funds.⁸⁹
- 115. It should be cautioned, however, that the discussion on the number of beneficiaries as such could be anyway superficial since the intensity of support varies greatly, ranging from only one-off access to certified seeds at subsidized price (50 per cent subsidy and 1.67 bags per beneficiary on average) under RaSSFiP to higher unit cost per beneficiary in the case of RaFPEP-IRPEP (estimated to be US\$1,146). RuMEPP "beneficiaries" also included those borrowers outside the core programme provinces.

⁸⁸ For example, for CHARMP2, the design document for additional financing proposed in early 2016 indicated the number of beneficiaries/households reached 45,000 households directly, and about 96,166 households (or 0.48 million beneficiaries) indirectly. The March 2015 supervision mission reported that the project had reached "about 40,000 additional households in 2014" and a total of 70,000 households since project start.

⁸⁹ It was first estimated that with the funds available from IFAD/European Únion (a total of about US\$25 million), it was possible to purchase and distribute 803,750 bags of certified seeds. Subsequently, based on the average size of the paddy cultivation (about 0.72 ha) and the requirement of one seed bag (40 kg) per hectare, it was estimated that 1,116,319 persons would receive the seeds.

Table 7

Outreach: number of planned and actual number of beneficiaries

	Planned number of beneficiaries	No of beneficiaries reported or estimated	Target group per design document [CSPE comment]
Completed			
NMCIREMP	58 500 households (HHs)	47 131 HHs (direct) 8 776 HHs (indirect)	Indigenous peoples, marginal fishing families, agrarian reform beneficiary communities, upland dwellers and landless workers
RuMEPP	200 000 (direct and indirect)	Direct: 74 683 Indirect: not clear	New and expanding microenterprise with assets worth less than PHP 3 million and with one to nine employees ["Indirect" would include those who got job opportunities
			but inconsistencies in the data on jobs created]
RaFPEP-IRPEP	14 616	14 812	IAs working on not less than 5,000 ha of CISs*
RaFPEP-RaSSFiP	1 116 319	307 027**	Poor paddy farmers*
			[Very low investment per beneficiary (seed distribution).]
Not completed			
CHARMP2	12 530	45 000	Primarily poor indigenous peoples in the upland mountain areas

Source: Appraisal reports for the target figures; NMCIREMP PCR and PPA; RuMEPP PCR and PPE; progress reports, supervision mission reports; CHARMP2 additional financing design document.

- 116. <u>Targeting.</u> While gender-disaggregated data are well recorded across the projects, there has not been consistent attention to differences within the overall target group. For example, in RaFPEP-IRPEP has a relatively good record of the number of beneficiaries and gender, but there has been no discussion in design nor supervision on who are actually cultivating the land and who are benefiting to what extent from the improved production (e.g. owner-cultivators, tenants, or sharecroppers/ caretakers, often with different poverty status). This is despite the fact that most, if not all, IAs do have records on tenancy status. As for RuMEPP, the project had a record of the levels of microenterprises depending on the asset size, but the definition of "existing", "new" or "potential" microenterprises was not clear and the indicator such as "first time borrowers" was not tracked.
- 117. According to the NMCIREMP PPA, the effective arrangement to reach the vulnerable was through inclusiveness by community institutions rather than by singling them out. The PPA noted that overall the community institutions and SHGs effectively reached a majority of very poor households. In CHARMP2, beneficiaries and staff in the field the CSPE team interacted with seemed to hold a view that poverty was widespread in the whole community and it was appropriate that majority of community members benefit from various activities in the "menu". At the same time, there was an observation by a CHARMP2 supervision mission in 2015 that more project resources have been directed to relatively better-off provinces (e.g. Benguet) and municipalities (3rd, 4th and 5th class than 6th class), 90 even though the project design had indicated that 5th and 6th class municipalities would be priorities. The same supervision mission noted that the project was going to expand support, with additional/supplementary financing in mind, to other provinces which might have received less support up to that point.

.

^{*} The financing agreement for RaFPEP only indicated "primarily farm families in the programme area" as the target group, with no reference to poverty level.

^{**} According to the Terminal Report on the Special Audit on RaSSFiP by the Commission of Audit (September 2011). The report "Assessment of RaSSFiP" prepared by the Department of Agriculture in March 2012 reported the number of farmer beneficiaries for each of the three planting seasons and these add up to 411,990, but the report did not make it clear whether the some farmer-beneficiaries were provided with seeds more than once.

⁹⁰ CHARMP2 supervision mission report, February-March 2015.

- 118. <u>Community participation and institutions</u>. The portfolio demonstrates good achievements in enhancing community participation. Based on the NMCIREMP PPA and based on the CSPE team's discussions in the field, this was achieved by the participatory approach strongly promoted by the projects, coupled with funds made available for investment activities.
- 119. Enhanced representation of indigenous peoples in development processes was highlighted as one of the significant achievements in NMCIREMP. In northern Mindanao where indigenous peoples are a minority unlike CAR, NMCIREMP effectively supported their representation and membership of tribal leaders in LGU development councils and special bodies.⁹¹

Box 3

Participatory planning process in NMCIREMP and CHARMP2

Participatory approach is often an important element in IFAD-supported projects and has been so particularly in NMCIREMP and CHARMP2. Both projects were of multi-sectoral nature and their planning and implementation processes hinged on participatory processes and community-driven needs identification (while largely menu-based), working closely with respective LGUs. Considerable efforts and time were invested to make the participatory approach work, with contracted service providers/non-governmental organizations (NMCIREMP and initial stage of CHARMP2) and directly contracted field staff (later stage of CHARMP2). At barangay level, facilitators worked with community groups to prepare development plans. This approach was taken to a greater depth in CHARMP2 where community facilitators were resident at community level for up to two years to help develop Participatory Project Investment Plans which defined the locations and nature of activities under the project. In CHARMP2, many of these facilitators were from the areas, with understanding of the local context and proficiency in the local language. The latter is important, especially in CAR where different groups of indigenous peoples speak different languages.

Source: NMCIREMP PPA, CSPE team interviews.

120. Often the projects have supported the strengthening or establishment of different types of groups of beneficiaries. See table 8 for description of these groups and the outputs reported. "Community institutions" (in NMCIREMP) or "people's organizations" tend to be larger and more representative of community members in the area with legal status. They have also served as a conduit between LGUs and communities in participatory planning process. SHGs/LIGs in NMCIREMP and CHARMP2 are similar and small special interest groups, mostly informal. The functioning of these groups is discussed in relevant sections below.

-

⁹¹ NMCIREMP PPA.

Table 8

Different types of community-level groups supported in IFAD portfolio

Types of groups and roles/purposes in projects	Number of groups	Male	Female	Total members	Average membership
NMCIREMP					
"Community institutions": Participate in planning, identify investments and undertake livelihood activities. Including cooperatives, IAs, tribal associations, among others.	226	18.053	21 424	39 477	
"Self-help groups (SHGs)", to undertake own development activities. Small grant funds channelled to SHGs.*	841				
CHARMP2				40 594	
People's organization – reforestation	150	5 445	4 100	9 545	63.3
Peoples' organization – agro-forestry	162	2 081	3 161	5 242	32.4
Livelihood interest groups (LIGs): access project funds (Livelihoods Assistance Fund) to engage in productive activities	644	6 241	10 956	17 197	26.7
IAs: manage and maintain CISs	36	3 192	2 444	5 636	156.6
Barangay water and sanitation association: manage and maintain domestic water supply systems	41	2 057	917	2 974	72.5
RaFPEP-IRPEP					
IAs: manage and maintain CISs	112	3 523	8 624	12 147	108

^{*} PPA reported that some SHGs were made up only of community institution members, others of poorer community members not members of a community institution, others a mix of community institution members and non-members. Involves regular meeting, savings, planning, decision-making and collective poverty reduction initiatives.

- 121. <u>Land tenure security for indigenous peoples</u>. The performance in this regard in the portfolio has varied. The cornerstone of the support is the preparation of ADSDPPs, obtaining certificates of ancestral domain claims (CADCs) and the issuance of CADTs. ADSDPPs are seen as a tool for understanding indigenous management systems and expected to be used for further investment planning to be incorporated into LGU development plans and budgets.
- 122. In northern Mindanao, under NMCIREMP, 14 ADSDPPs were developed and 14 CADTs issued with a total land area of about 300,000 ha that benefitted 12,035 households. In CAR, CHARMP2 intended to follow and expand an initial successful pilot under CHARM1 (implemented between 1996 and 2004, not covered in this CSPE), but this has proved to be an overly challenging mission (see box 4).

Box 4 Planning for ancestral domain titles in CHARMP2

In 1997, the Philippine legislature passed a landmark legislation, the Indigenous People's Rights Act (IPRA) or Republic Act No. 8371, a law that recognized the rights of indigenous cultural communities in the country over their ancestral domains and to decide priorities for its development and use. The IPRA was a realization of one of the more progressive provisions of the 1987 Philippine constitution recognizing the ownership rights of over 11 million indigenous peoples to their ancestral lands, which they have occupied since "time immemorial".

Under IPRA, ancestral lands rights are considered 'private rights' of ownership by indigenous peoples and are issued certificates of ancestral domain titles (CADTs) for communal lands and certificates of ancestral land titles for individual ancestral lands. The issuance of these titles provides formal protection of ownership of indigenous peoples' ancestral lands. IPRA also recognizes their right to self-determination over their ancestral lands by giving them the right to decide on the utilization and development of the land and resources within their ancestral lands. No type of physical development or exploitation may be initiated or conducted within ancestral land without obtaining the formal consent or *free prior informed consent* of the concerned indigenous peoples in the areas or *certificates of precondition** that proposed projects conform to the approved ancestral domain sustainable development and protection plan (ADSDPP).

CHARMP2 design had targets of 18 ADSDPPs, 18 CADTs and 3,740 certificates of ancestral land titles. At CSPE, only one ADSDPP and one CADT (Kadaclan) was approved and issued because of administrative and institutional difficulties of the NCIP, boundary conflicts among different tribes, and, shifting policy interpretation of obtaining indigenous peoples' consent and land titling issuance processes. At MTR, the project dropped its target for individual ancestral titles or certificates of ancestral land titles because it was "unconstitutional" to issue more than one title over the same parcel of land, thus the issuance of certificates of ancestral land titles within CADTs was not allowed (MTR, p. 5). In the implementation of sub-projects, community stakeholders cited conflicting interpretations within the NCIP in the issuance of certificate of preconditions* for project-supported sub-activities as a "major cause" of project delay.

The problem in the issuance of ancestral titles and approvals of ADSDPP has been a continuing challenge. In 2007, a review by the World Bank on the implementation of the IPRA reported that the NCIP accomplishment in the issuance of ancestral domain titles were "quite small" considering the number of ancestral domain claims. The same was true for the approval of ADSDPP. The World Bank study cited among others the following reasons: lack of technical expertise, boundary conflicts between indigenous peoples and non-indigenous peoples, and among indigenous peoples, and lack of financial and logistical resources. These are the same key reasons cited in the CHARMP2 project.

* Certificate issued by the NCIP, signed by the Chairperson, attesting to the grant of free, prior and informed consent by the concerned indigenous cultural communities/indigenous peoples after appropriate compliance with the requirements provided for in these Guidelines

Source: CSPE team; Josefo B. Tuyor. et al. (2007). *Indigenous Peoples Rights Act: Legal and Institutional Frameworks, Implementation and Challenges in the Philippines: Discussion papers*, Washington D.C, World Bank.

- 123. At the same time, it has also emerged that the absence of CADTs has not held back community developments under the project. Some argue that these rights are critical for the future and provide an important tool for sustainable development and protection of indigenous peoples' rights. The uneven success of projects in trying to secure land rights indicates that this is an area in which the overall policy framework needs further elaboration and that the skills required for successful negotiation may be beyond the scope of project interventions.
- 124. <u>Natural resource management</u>. There were moderate achievements towards the objective relating to natural resource management (NRM).

 NRM has been an important aspect in the portfolio, in particular in NMCIREMP and CHARMP2. The investment on NRM in the portfolio is significantly increasing as a result of INREMP, which is just initiating its activities, though its implementation is not assessed in the CSPE. More detailed assessment on NRM is provided in a dedicated sub-section later on "environment and natural resource management".

- 125. <u>Agricultural production</u>. Support to irrigation development has been effective in improving agricultural production and productivity. RaFPEP-IRPEP has had a principal focus on rehabilitation of CISs and institutional strengthening of IAs to manage and maintain the systems. In NMCIREMP and CHARMP2, support to irrigation (also CIS) emerged through local-level participatory development planning process, given that such investment was included in the "menu" for project support. RaFPEP-IRPEP alone has covered 109 CIS with 9,347 hectares of irrigation service areas.
- 126. A combination of rehabilitation of the irrigation systems and effective institutional strengthening support for IAs has worked very well. According to the RaFPEP-IRPEP PCR prepared in 2016, the project benefited 14,082 farmer beneficiaries through the rehabilitation and restoration of irrigation facilities of the 109 CIS covering 9,347 hectares of irrigated areas. Of these farmers, 12,239 or 87 per cent became members of 112 IAs⁹² (30 per cent women). Many of them are tenants and sharecroppers, who are likely to be resource-poorer than ownercultivators. CHARMP2 has supported 36 IAs (5,363 members, 43 per cent women). Rehabilitation of the schemes has contributed to improving the conveyance efficiency of the systems and the reliability of irrigation water. IAs had been formed when CISs were constructed decades ago, but with deterioration of the schemes, they were not functional. Consistently reported increases in the membership of IAs and collection rates of irrigation service fees in RaFPEP-IRPEP are among the clear indications of improved performance of irrigation systems, as well as organizational performance of IAs. 93 In general, there are evidences on the achievements made, for example, in terms of the increase in areas irrigated, cropping intensity, average yields reported. These will be discussed in more detail in a later section on rural poverty impact. The project trained 5,048 IA officers and members (33 per cent women) on irrigation operation and maintenance related activities.⁹
- 127. **There are encouraging data on the adoption level of farmer training**. Under RaFPEP-IRPEP, 172 farmer field schools were conducted by the Agriculture Training Institute on palay check⁹⁵ for CIS farmers. A cascade model was used to disseminate the training through Master Trainers, in which 5,295 farmers participated (125 per cent against the target of 5,000), with women constituting 48 per cent.⁹⁶ The adoption rates of the different elements of the palay check training was reported to range between 60-90 per cent,⁹⁷ based on available data from RaFPEP-IRPEP (Region VIII). During the CSPE team's discussion with the beneficiaries (farmer field school participants under RaFPEP-IRPEP), the training topics that were most frequently mentioned as useful included integrated pest management and organic fertilizer.
- 128. CHARMP2 also conducted 63 farmer field schools with the participation of 5,200 farmers, including crop and livestock management, NRM, environmentally sustainable farming techniques and market information. Under CHARMP2, Provincial Agriculture Offices produced and broadcast School-on-Air programmes as

 $^{^{92}}$ The number of IAs (112) is more than the number of CISs rehabilitated (109) because some CISs can have more than IAs.

⁹³ The average collection rates for irrigation service fees for the 22 and 63 IAs in Regions X and VI were reported to be 129 and 85 per cent for the year 2014. Region VIII has the lowest average irrigation service fees collection efficiency rate at only 42 per cent due to the negative effects by typhoons ("Yolanda" in 2013 and "Glenda", "Ruby" and "Seniang" in 2014). (2015 RaFPEP supervision mission report).

⁹⁴ RaFPEP-IRPEP draft PCR. June-July 2016.

⁹⁵ Palay check is "a dynamic rice crop management system that: (i) presents the best key technology and management practices as Key Checks;(ii) compares farmer practices with the best practices; and (iii) earns through farmers' discussion group to sustain improvement in productivity, profitability, and environment safety" (http://www.pinoyrice.com/palaycheck/).

⁹⁶ RaFPEP-IRPÉP draft PCR June-July 2016.

⁹⁷ The adoption rates were reported as follows: (a) 61 per cent for variety and seed selection; (b) 80 per cent for land preparation; (c) 87 per cent for crop establishment-synchronous planting; (d) 76 per cent for crop establishment - sufficient number of healthy seedling; (e) 62 per cent for nutrient establishment (f) 70 per cent for water management; (g) 65 per cent for pest management; (h) 90 per cent for harvest management. (RaFPEP supervision mission report, June 2015).

a means of education and information dissemination on the project for target communities. NMCIREMP reported the establishment of 174 learning sites on farming systems/technologies (158 per cent achievement against the target), training of 14,000 farmers/fisher folks, as well as "trainers" (91 fishery technicians, 48 agricultural technicians and 145 farmer para-technicians), generally surpassing the output targets (including the achievement over 200 per cent).

- 129. The expected and actual outcomes of a large investment on seed distribution in RaFPEP-RaSSFiP relative to agricultural production are not clear. The provision of certified seeds was the only focus of this sub-project, which was conceived in response to the 2008 food crisis. The stated objective of this sub-project was "to secure the supply of paddy seeds for CIS in the RaSSFiP area for the year 2009/2010 cropping seasons". The seeds were in the end distributed over 3 cropping seasons (in different areas). There was no close linkage with the other sub-project RaFPEP-IRPEP except that the RaFPEP-IRPEP beneficiaries were also covered by RaFPEP-RaSSFiP: for most of the farmers who received the seeds (reported as over 300,000 farmers), the project support was only one-off provision of seeds.
- 130. <u>Access to markets</u>. Some initial and modest progress has been recorded in terms of improving farmers' access to markets for agricultural produce. A key strategy has been on the one hand, improving physical access by investing in public infrastructure (e.g. roads, bridges), and on the other hand through value chain development, which has become an important facet of many IFAD-financed projects. Support to rural infrastructure is discussed later.
- 131. CHARMP2 had a component "agriculture and agribusiness development, and income-generating activities", which, in design, included value chain approach. But at the start of CHARMP2, the concept and approach were not well understood by project staff and the guidance in the design and by supervision and implementation support missions were not adequate. The MTR noted that various production activities had been undertaken without a clear understanding of the market requirements and attributed this to lack of value chain analysis and expertise within the project.
- 132. Only through a fortuitous interaction with the IFAD grant-funded FoodStart project team (see section IV.D) has the project been able to make progress in this area. The project adopted a modified version of the farmer field school called Farmer Business School to train group members. Some 73 LIGs are reported to have participated in Farmer Business School. By 2015, CHARMP2 supported 69 marketing groups and 35 groups in the production of environmentally safe products. However, most groups still have low sales and products have mainly been sold within the barangays. Common problems included seasonal and low volume of production (including losses from pests and diseases), lack of processing equipment and labour-saving technologies, limited skills in business and marketing and high production and transportation costs. To the extent that products were being sold locally, organic producers earn little, without reaching buyers willing to pay a premium for environmental, health or cultural stewardship.
- 133. <u>Microenterprise development and livelihoods activities</u>. The effectiveness of group-based approach to increasing livelihoods and enterprise opportunities has not been sufficiently demonstrated. NMCIREMP and CHARMP2 have taken similar approaches for this, through strengthening existing groups or establishing new groups, providing them training (technical and business/financial) and financial resources (small one time grant or "loan").

99 CHARMP2 supervision mission report (March 2015).

.

⁹⁸ "The approach of this activity is to identify with potential private enterprise buyers the potential to improve the value added of crops grown in the existing, de facto organic, paddy and shifting cultivation farming systems and to build up the value chain of such products. No change in the indigenous farming systems or cropping techniques will be required. The value chain will aim at creating or penetrating domestic and/or export niche markets where high quality output will fetch premium prices." (CHARMP2 appraisal report).

- NMCIREMP financed 719 livelihoods activities and 44 community enterprises through the Poverty Alleviation Fund (at two levels). CHARMP2 has provided about PHP 60 million under the "Livelihoods Assistance Fund" to 644 LIGs (involving over 17,000 members).
- 134. The activities financed included crop and livestock production, processing and marketing and trading. In CHARMP2, the identification of activities was linked to market potential and priority commodities including coffee, sweet potatoes, heirloom rice and organic vegetables. However, there are also cases where the relevance of LIG enterprises to the project objectives is questionable. 100 For example, the CSPE team met a number of LIGs which engage in buying and bringing products (e.g., poultry or rice) from outside to sell in the community, hence not linked to agricultural or enterprise activities of other community members.
- 135. Have these activities actually led to improved livelihoods opportunities, beyond one-off support by the projects? The available evidence suggests that there are indeed cases of success and with good prospect, but the extent is not known. It is also too early to be conclusive for most LIGs in CHARMP2 but interaction with the groups by the CSPE team suggested some uncertainties, due to external factors (e.g. pest and disease on crops), uncertain feasibility of supported enterprises or lack of entrepreneurial skills. Supervision missions have raised issues¹⁰¹ about the sustainability of benefits generated or sustainability of such groups (i.e. continuation of collective enterprise activities), although, on the latter, what should be expected from such groups is another question to be reflected on (to be discussed later).
- 136. RuMEPP had cases of significant contribution to development of microenterprises, but the extent of such successful cases among those who were reached by the programme, as well as the acceptable attrition rate, is not known with certainty, in absence of comprehensive and reliable data. It was reported that 57,330 microenterprises were provided with credits and 32,318 persons with business development services, of whom 14,956 both credit and business development services (cases of "convergence"). The available data suggests that most of them were indeed the first level of microenterprises (with assets less than PHP 50,000) but that a majority of beneficiaries appear to have been existing microenterprises, not start-ups.
- 137. Implemented through DTI, unlike NMCIREMP/CHARMP2, RuMEPP did not have a group-based approach: some beneficiaries were part of groups (e.g. cooperatives) but many were individuals (existing or potential/new). The credit activities were implemented purely through established financial institutions according to their rules and procedures, unlike the cases of NMCIREMP and CHARMP2.
- 138. Access to finance. In RuMEPP, the disbursement performance of credit funds was satisfactory, but there is little evidence that the project made a decisive difference in access to finance by the target group, for example, for first-time borrowers or other microenterprises who would not have had access otherwise. The credit component was almost entirely about the injection of credit funds into the financial sector, which was not necessarily the most critical constraint for many microfinance institutions to provide "better" financial services, e.g. for them to make financial services more responsive to the needs of microenterprises (e.g. new products or adjustments in terms and conditions).

¹⁰⁰ The 2015 supervision mission also noted the observation as follows: "...there are too many newly organized LIGs not associated with priority commodities. As such, a majority have not received assistance before the livelihoods assistance fund support; and do not benefit from enterprise development plans to guide a more integrated, marketoriented approach for their products. To address this risk, the previous mission recommended assessing the LIGs and qualifying those to be provided with the livelihoods assistance fund. However this was not systematically undertaken prior to provision of the livelihoods assistance fund."

101 For example, CHARMP2 supervision mission of 2015.

- 139. In both NMCIREMP and CHARMP2, there was little achievement in terms of improving access to finance/credits. The design included credit sub-component and allocated some funds for credit lines, but they were eventually converted to grants or revolving funds operated by the community or loans to be converted to grants upon full repayment.
- 140. <u>Rural infrastructure</u>. The investments in physical infrastructure are most valued by rural communities with notable outcomes and impact. Outcomes of irrigation-related infrastructure were discussed above in relation to improved production and productivity; here, the discussion will be mainly focused on farm-to-market roads, domestic water supplies and community-purpose buildings. Among these, investments in farm-to-market roads were the largest.
- 141. In both NMCIREMP and CHARMP2, approximately half of the project cost is for the construction or rehabilitation of rural infrastructure identified based on a detailed barangay-level demand driven planning process. In NMCIREMP, the achievement rate was between 77 and 117 per cent against the MTR targets for different types of rural infrastructure. In CHARMP2, after a slow start, the implementation of this component has been dramatically expedited. The implementation progress related to rural infrastructure development is therefore judged to be satisfactory at the time of CSPE. These investments are reported to have contributed to increased mobility, reduction in transport cost and travel time, increase access to basic needs like water, other social services and markets.
- 142. Limited financial capacity of many LGUs to provide their share of costs presented a severe constraint, but this has been largely addressed. The projects initially sought to align with the cost sharing formula of the Government. There was considerable delay in the infrastructure sub-projects particularly CHARMP2 in poor municipalities with limited budgets and capacity to generate internal resources to provide their share. In CHARMP2 this problem was resolved only after the set formula was officially suspended in September 2011¹⁰³ as a result of advocacy by IFAD and the Department of Agriculture in view of the challenges in enforcing the Government formula with resource-poor LGUs. Under RaFPEP-IRPEP, the provincial governments helped the LGUs to provide the 30 per cent required for CIS rehabilitation.
- 143. **Effectiveness assessment summary.** The achievements have been most notable and visible in terms of support to irrigated agriculture (in particular, under RaFPEP-IRPEP), improved rural infrastructure (e.g. roads, footpaths, bridges, water, community-purpose buildings), improved participation of communities in development processes and strengthening their organizations (though with varied performance for different types of organizations), and to less extent, microenterprise development (RuMEPP). The evidence is mixed for other areas such as NRM and improved access to markets by the target group (through support to non-infrastructure activities), also given that a focused attention on the latter is a more recent phenomenon (especially in CHARMP2). While RuMEPP was successful in disbursing microcredits, there was little evidence that the project induced improvement in financial services for microentrepreneurs. The earlier success hailed as a pioneer initiative in earlier projects on supporting land tenure security for indigenous peoples has faced challenges in CHARMP2 with little achievement in this regard against the set objectives and targets, although the relevance of such support in the context of CAR would have deserved more careful reflection in conceptualization and planning stage (see paragraphs 104-106). The effectiveness of the portfolio is overall rated as moderately satisfactory (4).

¹⁰² According to the National Government-LGU Cost Sharing Policy, 1st and 2nd class LGUs are required to finance 70 per cent of the costs, 3rd and 4th class LGUs 60 per cent, and 5th and 6th class LGUs 50 per cent.

Memorandum Circular #24 of 19 September 2011, which reduced the LGUs' cost-sharing for road projects.
 IFAD financed a study looking into this issue in 2011, "National Government – Local Government Unit Cost Sharing Policy Study". See also para 338.

Efficiency

- 144. Efficiency is a measure of how economically resources and inputs (funds, expertise, time, etc.) are converted into results. This criterion will be looked at in the following aspects: (i) time lapse between loan approval and effectiveness; (ii) disbursement performance; (iii) project implementation and management processes; (iv) mobilization of additional financing; (v) project management cost; and (iv) benefits generated. The assessment focuses on the four projects (NMCIREMP, RuMEPP, RaFPEP and CHARMP2. Some elements of efficiency have also been included for INREMP which became effective in April 2013.
- 145. Timeline: design, entry into force and disbursement. The data on the time it takes from the approval, signing, entry into force (effectiveness) and the first disbursement for five projects are provided in table 9. There are notable differences between the projects, with earlier projects (NMCIREMP and RuMEPP) with longer delays. The overall average of the portfolio for five projects is comparable to or better (time to first disbursement) than the average of APR.

Timeline between approval to first disbursement (months)

Project ID	Project name	Loan approval to signing	Loan signing to effectiveness	Loan approval to effectiveness	Loan effectiveness to first disbursement	Loan approval to first disbursement
1137	NMCIREMP	4.1	11.9	16.0	3.3	19.3
1253	RuMEPP	6.9	11.8	18.7	4.2	22.9
1395	CHARMP2	1.4	5.4	6.8	8.5	15.3
1485	RaFPEP	8.6	2.3	10.9	2.4	13.3
1475	INREMP	4.0	0*	4.0*	9.3	13.3
	Average	5	7.9**	13.1**	5.5	16.82
APR averag	re***	4.46	8.00	12.46	9.4	22.6

^{*} Since the General Conditions for Agricultural Development Financing was amended in 2009, financing agreements between IFAD and governments enter into force upon the signature by both parties (unless the respective financing agreement states that it is subject to ratification). Prior to this, financing agreements used to contain conditions for effectiveness, upon fulfilment of which the financing agreement was declared effective. Hence, for the financing agreements signed after this change, the date of effectiveness, or now called "entry into force" is the same day as the date of the financing agreement.

*** For projects in APR approved between 2000 and 2008.

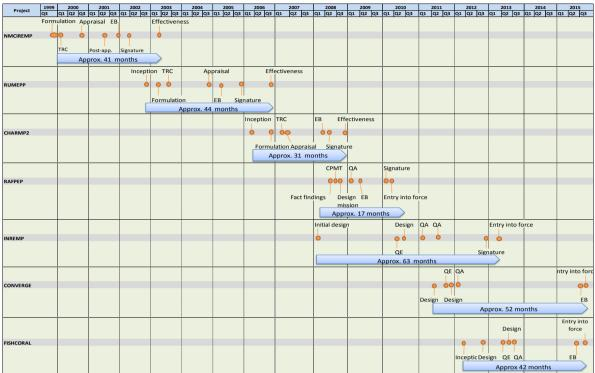
- 146. RafPEP presents a peculiar case, with a long time lag between the approval and loan signing (8.6 months), especially considering that this project was conceived as an emergency response to the food crisis in 2008 and the design process was fasttracked with the intention of disbursing the funds for seed acquisition one-two months after the board approval. The delay between the board approval and the signing was because of the discussion on the lending terms. 105 The financing was approved in December 2008, but the first disbursement was in January 2010, more than a year after the approval.
- 147. While the timeline for the milestones after the approval is on average close to the overall regional performance, the portfolio is characterized by a long gestation period at design stage, from the inception/conceptualization up to the approval (figure 5). For the three latest projects (INREMP, CONVERGE and FishCORAL), this is largely because of the prudent review process by the government, in particular during the 2011-2016 administration. CONVERGE was originally scheduled for

^{**} In light of the point above, the average is computed without INREMP data.

¹⁰⁵ Initially it was proposed that the loan be provided on a highly concessional terms even if the country was then eligible for borrowing on an intermediate terms, but the Executive Board did not agree with this. The acceptance of the intermediate terms then had to be confirmed by the government, which caused the delay.

submission to the Executive Board in April 2012,¹⁰⁶ and FishCORAL for the April 2014 session, but both were eventually approved in September 2015.

Figure 5
Timeline from inception to effectiveness



EB: Executive Board; CPMT: country programme management team (meeting); QA: quality assurance; QE: quality enhancement; TRC: technical review committee (up to 2007). All of these are steps on the IFAD side.

- 148. A top-up financing for RaFPEP-IRPEP was approved in November 2012 by the Executive Board but a financing agreement was never signed and it was eventually cancelled in 2014 (see also paragraph 107). 107
- 149. **Disbursement performance.** The Philippines portfolio follows a general pattern of slow disbursement in initial years which in many cases shows notable improvements later (in particular, RuMEPP and CHARMP2), whereas INREMP still lags far behind and rated "highly unsatisfactory" (1) in the latest project status reports. The average ratings on "disbursement performance" in the project status reports have however been higher than the regional APR average (see annex XI).
- 150. The comparison of expected and actual disbursement and disbursement lag¹⁰⁸ for RuMEPP and CHARMP2 are provided in tables below. The disbursement performance for CHARMP2 was rated "unsatisfactory" for three consecutive years (2011-2013) in project status reports, due to, among others, lack of progress in rural infrastructure over the cost-sharing policy between the national government and LGUs. The project has nevertheless dramatically expedited the disbursement

¹⁰⁶ As for CONVERGE, it should be noted that one project component (component A for value chain analysis and planning) was approved by the NEDA Board in November 2012 with the provision that it would be funded from the 2013 government budget (under the General Appropriation Act). Consequently, under this approved component, DAR updated Value Chain Investment Plans for 11 targeted Agrarian Reform Communities and submitted them to the NEDA Board for consideration and approval of the other project components. The NEDA Board confirmed the approval by the Investment Coordination Committee in October 2014.

¹⁰⁷ Based on the letter from DA dated 31 July 2014, informing IFAD that the activities were funded by the Government already.

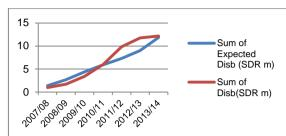
already.

108 As part of annual portfolio exercise by the IFAD Programme Management Department, expected disbursement profiles are worked out for each type of project (such as credit, livestock, research, etc) based on the analysis of all historical loan disbursement performance. The disbursement lag is calculated as follows: [(expected disbursement amount) – (actual disbursement amount)]/expected disbursement amount. Negative figures mean faster disbursement than expected, and positive figures indicate slower disbursement.

since 2014.¹⁰⁹ RuMEPP also had slow disbursement initially,¹¹⁰ but in this case, the Small Business Corporation (wholesale lender) had already started financing the activities with its own funds and therefore, there is no evidence that the pace of the credit component implementation suffered.

Figure 6-A
Expected and actual disbursement: RuMEPP

Figure 6-B **Disbursement lag: RuMEPP**



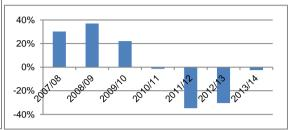


Figure 6-C
Expected and actual disbursement: CHARMP2

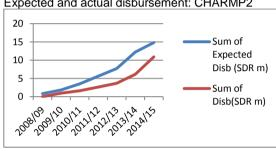
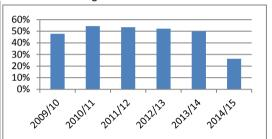


Figure 6-D
Disbursement lag: CHARMP2

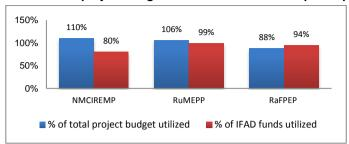


- 151. In general, the concentration of fund utilization towards the end of the project leaves little time for proper utilization and many activities have to be expedited which can compromise the quality of investments that need relatively longer gestation periods such as institutional development.
- 152. The disbursement record of RaFPEP should be reviewed with caution as an outlier, which pushes up the average rating. First, a large share of the IFAD loan and the European Union grant (in total approximately US\$23.8 million) was disbursed in one tranche as the first disbursement in January 2010 for seeds. Therefore, even though there were delays in in-country procurement and distribution of seeds and the actual expenditures occurred later and over a longer period, such peculiar disbursement practice distorts the average. Second, the IFAD financing for IRPEP (second sub-project of RaFPEP) is only 9 per cent of the total sub-project cost.
- 153. INREMP has only disbursed 5.6 per cent of the IFAD loan (as of June 2016) almost three years after entry into force. Aside from start-up delays, the project experienced turnover of staff, delays in procurement of consultants to implement the project, problems in dealing with the LGUs of Bukidnon and Lanao del Sur.
- 154. **Utilization of resources.** The Philippine portfolio has been good at utilizing most of the available resources despite some of the initial delays and variable disbursement rates (figure 7).

¹⁰⁹ Philippines Portfolio Review Report 2010-2014. October 2015. IFAD.

¹¹⁰ Especially for the credit component, due to the delays in meeting the conditions precedent to withdrawal for the component (e.g. subsidiary loan agreement between the Government and SBC).

Figure 7
Utilization of project budget and IFAD funds for completed projects



Source: IFAD database, Oracle Business Intelligence. NMCIREMP PCR and PPA. RuMEPP PCR and PPE. RaFPEP supervision mission report. 21st September 2015.

155. **Mobilization of additional financing.** The level of additional resources from various partners was examined for the seven loans and eight projects (treating RaSSFiP and IRPEP under separately). The analysis shows that, the cofinancing was on average US\$2.66 for every dollar IFAD has invested. This is notably higher than the corporate target of 1:1.6 ratio. It should be noted, though, that INREMP, with US\$100 million cofinancing by ADB, significantly pushes up the figure, and in this case, it would be more correct to say that ADB leveraged resources from IFAD rather than the other way around.

Table 10 Cofinancing mobilization

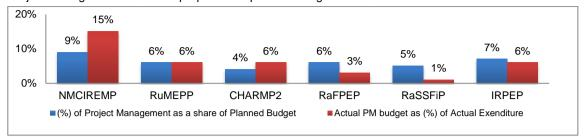
	Total project budget or actual costs (US\$ mn)	IFAD funding (US\$ mn)	Leverage ratio	Comment
NMCIREMP (actual, PPA)	23.6	13.9	1:1.7	
RuMEPP (actual, PPE/PCR)	25.2	18.9	1:1.3	Cofinancing mainly by Small Business Corporation and microfinance institutions
CHARMP2 (budget)	56.4*	27.1	1:2.08	Cofinancing mainly by the OPEC Fund for International Development and LGUs for infrastructure
RaFPEP-RaSSFiP (budget)	25.25	14.5	1:1.74	Cofinancing by European Union grant (about US\$10 m)
RaFPEP-IRPEP (budget)	21.9	1.35	1:16	Very low IFAD financing. Cofinancing by national government and LGUs
INREMP (budget)	154.1	20	1:7.7	ADB cofinancing US\$100 m
CONVERGE (budget)	52.5	25.0	1:2.1	
FishCORAL (budget)	43.5	30.65	1:1.42	
TOTAL	402.5	153.31	1:2.66	

^{*} After deduction of US\$10 million of ADB cofinancing which has been cancelled.

156. **Project management costs.** Most projects have generally kept their operating costs below the budgeted amount except in the case of NMCIREMP where this proportion exceeded the allocated amount and was 15 per cent of total actual cost. Overall the record of the Philippine country programme fares very well when compared to other countries. ¹¹¹

¹¹¹ The IFAD publication, "Effective project management arrangements for agricultural projects: A synthesis of selected case studies and quantitative analysis (IFAD 2014)" indicated that "IFAD's overall project management costs generally ranged between 8-24 per cent of programme costs". The Annual Report on Results and Impact 2014 by IOE included a learning theme of "project management" and indicated that "project management costs average approximately 10 per cent of total project costs in the projects reviewed.

Figure 8
Project management costs as a proportion of planned budgets and actual costs



Source. All Appraisal documents, NMCIREMP PCR, RuMEPP PCR. CHARMP2 M&E records as of April 2016; RaFPEP supervision mission report (September 2015).

- 157. **Benefits.** Benefit cost ratios from different livelihood investments by the SHGs was reported by some of the projects such as NMCIREMP. The PCR for the project noted that aquaculture/fisheries, crop production and vegetable production all yielded positive benefits at 1.47, 1.14 and 1.1 respectively. The same report also indicated that, despite the high incomes from livestock production, the benefit-cost ratio for pig production was only 0.66 which seems rather puzzling as this would have meant that the beneficiaries were losing. Nonetheless, the issue of high cost (especially for feed), low returns for pig production was also mentioned by some of the women interviewed by the CSPE. Processing as a means of value-addition had fared quite poorly indicating most likely low quality of products as well as low technology and weak market linkages.
- 158. Most IFAD projects undertake a financial and economic rate of return at appraisal which is sometimes recalculated at completion. Three of the four projects under review calculated an internal rate of return and estimated a net present value at design, although in the case of RuMEPP this was confined to fiscal impact and not a comprehensive economic and financial analysis. The discount rates used were 8 or 15 per cent. The internal rate of return was estimated in the range between 16 and 30 per cent. At project completion, the NMCIREMP PCR re-estimated it at 34 per cent, 7 percentage points higher than initial estimate. The RuMEPP PCR recomputed the net present value of the fiscal impact as PHP 789 million against the projection at appraisal stage of PHP 878 million, a lower figure initially due to the initial delays in the disbursement to the Small Business Corporation. However, given the early repayment of most of the loan by the Small Business Corporation to the government, the PCR recalculation would not be valid anymore and the figure would be much smaller.
- 159. While the costs of different partners are recorded, there has not been a reflection on the opportunity cost of participating communities. Many community members spend considerable time in participating in discussion and preparation of the Participatory Investment Plans and other meetings. Also, the returns from different components such as infrastructure, natural resource management, livelihood options, rural finance provision, etc. has not been carefully assessed to identify which of the components yield the greatest return. Projects tend to include a range of many small activities based on the assumption that everything has a comparable value.
- 160. **Efficiency assessment summary.** The weakest area of portfolio performance with regard to efficiency has been considerable time lags between design, approval, and effectiveness, and delays in disbursement and implementation progress especially in initial years. On the other hand, there are also positive indications, such as the relatively low proportion of project management costs, the high level of funds utilization at completion despite initial delays. The portfolio is rated moderately satisfactory (4) for this criterion.

Rural poverty impact

- 161. This section provides an assessment of the projects' impact on rural poverty, specifically for the following impact domains: (i) household income and net assets; (ii) human and social capital and empowerment; (iii) food security and agricultural productivity; and (iv) institutions and policies.
- 162. The analysis on the poverty impact of projects is often challenging due to the paucity of data. Table 11 summarises the surveys undertaken in the four projects. More detailed description of some of these surveys is provided in annex XII. Even when impact surveys have been undertaken, often there are methodological issues, hence doubts on the reliability of data. In light of these limitations, the assessment is informed by triangulation of data and information from different sources.

Table 11

Overview of available data related to baseline data, outcomes and impact

	Baseline	Outcome/impact assessment surveys, other data and reports	Notes, additional information
NMCIREMP		Immediate impact assessment (2011, prior to PCR)	IOE project performance assessment (2012)
RuMEPP	2010	RIMS* survey (2012) Outcome surveys (2011 and 2012)	IOE project performance assessment (2016)
RaFPEP		Inventory report 2015; functionality survey on IAs (annual)	
CHARMP2	2010	RIMS* survey at mid-term (2012) Barangay Participatory, Monitoring and Evaluation Teams results web (2015)	Barangay Participatory, Monitoring and Evaluation Teams results web – piloted in one barangay

^{*} RIMS = Results and Impact Management System.

- 163. <u>Household income and net assets</u>. There are indications of the projects' contribution to increased household incomes, even though it is difficult to be conclusive about the magnitude and extent. The available survey data are often not reliable and also inconsistent.
- 164. The NMCIREMP PPA assessed the project impact on household income and assets as satisfactory. The PPA noted that, while an increase of 19 per cent in real net incomes reported in the impact assessment and the PCR might be excessive, there was sufficient evidence from other sources indicating an increase in net income of at least 5 per cent. Productive activities by/through SHGs were thought to have played a role, although SHG activities did not always directly lead to increased household incomes. For example, animal husbandry activities or vegetable production may have contributed more to household food security and diversified food intake, but not necessarily incomes.
- 165. In RuMEPP, the project contributed to increased incomes of participating microenterprises as well as job creation, but the extent is not known. The available data are inconsistent between different surveys, all of which had some methodological issues. The 2016 impact evaluation indicated that none of business profits, sales, assets or employee counts showed significant improvements among beneficiaries compared to the control group, but that commercial land ownership improved. On the other hand, two outcome surveys administered by RuMEPP provided more positive pictures based on "before" and "after" situations with memory recalls. Nonetheless, there is some consistency in reported results from different sources and the PPE that increases in income and profitability of beneficiary microenterprise are likely to have occurred. It is also difficult to assess the level of project contribution, due to multiple factors, including other complementary support (e.g. provision of small equipment and machinery), varied

- intensity of RuMEPP support, readiness and maturity of microenterprise at the time of RuMEPP support.
- 166. Successful and growing microenterprises supported under RuMEPP led to job creation, full-time or part-time. Those jobs created, in particular for non-family members, have contributed to increased incomes for them either in terms of better pay, more regularity in pay, new or diversified income sources.
- 167. **Investment in irrigation development has contributed to an increase in rice production, which would have improved incomes** either by being able to sell more, or in an indirect way, by saving part of the money which had to be spent on buying rice. Irrigation development was supported under NMCIREMP, CHARMP2 and RaFPEP-IRPEP.
- 168. There is insufficient evidence of CHARMP2 impact on household incomes, even though it is approaching the completion. Available survey reports¹¹² do not provide any concrete evidence of impact in this regard. It should also be noted that the implementation of most activities which could directly impact on the household incomes (in particular, support to LIGs) got expedited only in 2014. According to the interviews by the CSPE team with more than 130 women and men from 9 LIGs of CHARMP2, 20 per cent of those interviewed indicated some increase in their incomes in the range of between 5 and 30 per cent. Only a few LIGs had been successful in increasing the income of their members.
- 169. Improved rural infrastructure such as roads is most likely to have had positive impact on incomes, as well as access to services. Although there has not been an attempt to assess this and there is no data, the testimonies from the field were quite consistent. In particular, NMCIREMP and CHARMP2 financed such investments. Farm-to-market roads, footpaths and footbridges are likely to have improved physical access to markets and reduced transportation costs and time.
- 170. **The data on household assets is limited**, but for many households, the first priority for use of additional incomes appears to be children's schooling and meeting the basic needs, over acquiring assets. This emerged as an almost unanimous view among many households through discussions in the field. In the case of RuMEPP, most of the microenterprises met by the PPE team reported increased business assets, but often this was due to other complementary initiatives (e.g. provision of small equipment for food processing).
- 171. <u>Human and social capital and empowerment</u>. The cornerstone of almost all projects in the portfolio has been capacity-building of beneficiaries, both individual skills and supporting them to organize and strengthen their institutions. The efforts to strengthen collective/organizational capacity covered organizations such as cooperatives, SHGs, LIGs, IAs (see table 8 in earlier section).
- 172. NMCIREMP, RafPEP and CHARMP2 have successfully promoted a greater role of the communities in prioritizing community infrastructure needs and their operation and maintenance. In NMCIREMP and CHARMP2, the communities also actively participated in the supervision and monitoring of schemes during their implementation, in the form of "Community-based Operation & Maintenance Monitoring and Evaluation Teams" in NMCIREMP (160 reported) or "Barangay Participatory, Monitoring and Evaluation Teams" (known as BPMET) in CHARMP2.
- 173. The CSPE team noted in the field visits that communities continued to maintain the infrastructure which was key for their survival such as the domestic water supply schemes and irrigation facilities provided there was no major damage or

¹¹² RIMS report at mid-term in 2012 and 2015 outcome survey. In any case, the 2012 RIMS report noted that "no significant movement in the wealth quintiles was expected to have resulted from the implementation of the project since implementation was only just starting in earnest. If there are differences or apparent movements, these may <u>not</u> be directly attributable to CHARMP2 project intervention." If this was a caveat, it is puzzling why the survey was undertaken at all.

substantial costs entailed in the process. IAs in the Philippines present an excellent model for participatory irrigation management with the concept of cost recovery well-embedded. The investment in rehabilitating CISs has served the purpose of further strengthening these IAs.

- 174. The portfolio has been strong in supporting the rights of indigenous peoples, but with mixed achievements. In NMCIREMP, the process of securing the titles empowered the communities to undertake culture-based resource management and resource-based income generating interventions. The success in Northern Mindanao has not been repeated in CAR, where different population patterns have led to prolonged boundary disputes while there were also challenges with institutional framework, inconsistent interpretation and application of policies and regulations (also see box 4). Nevertheless, CHARMP2 assisted communities in becoming more aware of their rights on the land and mechanisms of negotiating with the LGUs and the private sector in the exercise of those claims. Another notable achievement in NMCIREMP was increased representation of tribal leaders in local development councils, which "had a significant impact both on them and on the communities they serve."
- 175. With regard to impact on rural people's organizations and social capital, there is need to recognize distinct functions and constraints of different types of organizations (e.g. community institutions, people's organizations, SHGs and LIGs, IAs), although some of these tend to be lumped together in the reporting. Even the groups carrying the same name like "SHGs" can vary in terms of how they are set up and function. Group formation may well be driven by the opportunities to access project services and funding, in particular in the case of SHGs and LIGs.
- 176. The PPA of NMCIREMP reported that the level of both individual and broader social capital development through the SHGs was considerable and that the majority of them were found to be still operational then. Discussion by the CSPE team with some of the NMCIREMP communities revealed that some SHGs and community institutions supported by the project, though the survival rate is unknown, still play a role in undertaking development activities. Some serve as entry points for another development project.
- 177. SHGs/LIGs which had been mostly created by the projects for the delivery of training, inputs or financial resources are of variable quality, especially if the expectation was for them to sustain the groups to engage in productive, enterprise and/or marketing activities collectively. Existing studies do not explore their distinct features sufficiently for lessons to be drawn about in which cases what kind of "group" form can serve well and can have positive impact, and what factors may support or hold back success. As for LIGs in CHARMP2, from the CSPE team's interaction and observations in the field, the sign of rushed implementation and "project-driven" group formation was evident.
- 178. As for "people's organizations" with legal status which are larger than SHGs/LIGs, the NMCIREMP PPA¹¹⁵ noted that with limited capital and skills coupled with leadership conflicts, the path to organizational maturity did not seem to be accessible to many community institutions, and consequently there was a degree of dependency on external support agencies. These findings are in line with the CSPE team's observations in the field.

had a significant impact on all sectors of the community in terms of raising knowledge of indigenous people culture and of inter-tribal negotiation and action. The outcome of such forums has been agreements on land boundaries and, inter-

alia, on land titling and establishment of nature reserves." (NMCIREMP PPA).

115 Northern Mindanao Community Initiatives and Resource Management Project. Project Performance Assessment November 2012.Report No. 2751-PH IFAD.

¹¹³ CSPE team discussion with community members in Bayyo Barangay in Mountain Province.

[&]quot;As local development council members, they are directly involved in local decision-making and are able to advocate for their communities. This has meant that these leaders have been able to convince government agencies to invest in local infrastructure and programmes, thereby strengthening their governance capacity and confidence. The signing of 15 intra-tribal and three inter-tribal coalition agreements involved meetings between entire communities of tribes, which

- 179. Among the diverse types of organizations supported in the portfolio, IAs are the best performing. The annual surveys on institutional strengths of IAs conducted in RaFPEP-IRPEP show improvement in the scores over years. 116 A review by the CSPE mission of the records of 10 IAs supported by RaFPEP-IRPEP and CHARMP2 showed that they had a good system of governance and management with good participation of the members, good collection rates of irrigation service fee and maintenance of the channels. Some were also undertaking other philanthropic activities and social events in the communities. A clear and well-recognized mandate, the existence of institutional home and ongoing support by the NIA, the centrality of irrigation systems to "survival" for cultivators may be among the key factors for their good performance.
- 180. **In summary**, the portfolio has achieved good impact on human and social capital and empowerment, especially in terms of individual skills and capacity for economic activities, as well as empowering the communities to effectively participate in local-level planning, implementing and monitoring of development activities, infrastructure maintenance, integration of tribal leaders in local development councils where indigenous peoples are minority (northern Mindanao under NMCIREMP), and strengthening of IAs. Impact on the capacity of beneficiaries' organizations to engage in productive, enterprise or marketing activities seems to be mixed, also depending upon various factors.
- 181. <u>Food security and agricultural productivity</u>. The NMCIREMP PPA concluded that overall project impact on food security and agricultural productivity was variable across different communities and tended to be modest, even though there was positive impact especially through its irrigation and potable water subprojects, which increased water for crops and livestock.
- 182. RaFPEP-IRPEP has had positive impact on agricultural productivity and food security. All regions reported an increase in yields as a result of the irrigation investments in conjunction with (though not in all cases) the use of better seeds. The records on average yields in CIS supported by RaFPEP-IRPEP and general statistics are provided in table 12. The 2014 data from the project are comparable to or lower than the national data on average yield in irrigated areas. This is not surprising, as the national data include different types of irrigation systems (i.e. national irrigation systems, CIS, private) and hence, the average figures are expected to be relatively higher than the average of only CIS. Perhaps the important indicator is the change in the yield between 2011 and 2014 in RaFPEP-IRPEP supported CIS compared to the national average.

Table 12

Data on average yield: national data and RaFPEP-IRPEP data (tons/hectare)

	2011	2012	2013	2014	Change 2011-2014	
Data on CIS performance supported by RaFPEP-IRPEP by region						
Region VI	3.75			4.28	+14%	
Region VIII	3.43			4.00	+17%	
Region X	3.15			4.64	+47%	
Statistics - national						
Average: only irrigated areas	4.02	4.24	4.27	4.43	+10%	
Average: rainfed and irrigated	3.68	3.84	3.89	4.00	+8.7%	

Source: Mini Surveys. NIA as reported in the RaFPEP. Supervision Mission Report. June 2015. Selected Statistics on Agriculture 2015 (Philippines Statistics Authority).

¹¹⁶ In 2015, 97 of 109 IAs (88.9 per cent) were rated "satisfactory" or "outstanding", which was an improvement from the previous year and surpassed the IRPEP target of 60 per cent.

- 183. While it is difficult to rigorously compare "with" and "without" project scenarios since the crop yields are affected by so many factors, the results of "mini-survey" and focus group discussions conducted by the RaFPEP-IRPEP supervision mission in June 2015¹¹⁷ indicate overall satisfaction of the beneficiaries. Seventy-one per cent of the respondents regarded yield increase "highly satisfactory" and 23 per cent "satisfactory". Ninety-two per cent reported diversified food consumption from two types of food groups to three to four types. The discussion during the CSPE's field visits largely corroborated such positive picture. No systematic data on benefits from irrigation development is available from CHARMP2, but the reports by beneficiaries of CIS rehabilitation met by the CSPE team also provided positive indications on the impact on agricultural productivity and food security, through increase in areas irrigated and increased cropping seasons.
- 184. There are project-level data available on food security from CHARMP2, namely from the baseline survey (2010), Results and Impact Management System (RIMS) survey at mid-term (2012) and the outcome survey (2015), 120 however there are doubts on their reliability for various reasons. 121
- 185. There is no data specifically on food security by RuMEPP. Outcome/impact indicators concerned mainly incomes, business profitability and job creations. Most of the microenterprises were off-farm, hence the issue of agricultural productivity was less relevant. But in a few selected cases, members of cooperatives engaged in cassava production were linked to marketing arrangements, and the participation in the value chain then led to increases in productivity.
- 186. <u>Institutions and policies</u>. The IFAD portfolio has contributed to improved institutions and policies in various areas. Perhaps the most significant and consistent across the projects is the contribution to enhancing the way government agencies and LGUs work on rural development initiatives and how they work with the rural poor. This includes participatory approach for development planning, implementation and monitoring, in tandem with the efforts to strengthen organizations of the rural poor to be able to effectively participate in such process. All projects worked with and through LGUs, but this was done in the most comprehensive and integrated manner in NMCIREMP and CHARMP2. RuMEPP did not have an explicit focus on "community" based approach as such, but it contributed to DTI's increased focus on microenterprise development and led to launching of a number of major initiatives. One agency with an important role but was challenging to work and influence with was NCIP.
- 187. Another important aspect has been how the projects have contributed to enhanced collaboration and "convergence" among different government agencies, LGUs and non-public actors, as shown in table 13. What could have complicated the implementation and processes with many agencies involved has worked well in the

¹¹⁷ It was noted that the participatory assessment was conducted in 3 IAs per region, each from those rated "outstanding/very satisfactory", satisfactory" and "fair/poor". The PA covered 9 in 4 provinces only in the three regions. A total of 234 farmer beneficiaries (Region X – 49, Region VI – 93 and Region X – 92) out of 12,147 IA members, participated in the participatory assessment (144 women).

RaFPEP supervision mission report June 2015. Working paper.

¹¹⁹ Farmers met by the CSPE in Barangay Bila who had benefitted from the Shalmekan and Patang Cayapas irrigation systems reported a doubling of their area under the rice crop as a result of which they were buying only 30 per cent of their rice requirements, significantly reduced from previous 70 per cent. Their vegetable production has also doubled. They sell most of the vegetables but they also kept some for home consumption. Members of the IA in Mabilong Barangay in Lubuagan Municipality in Kalinga Province reported that they could double crop rice due to increased availability of irrigation water and their rice yields had also increased. They did not have to buy rice to meet their consumption needs and some households even had a surplus. However, many of the LIGs had also invested in livestock production particularly, pigs, goats and poultry. These households reported an increase in their consumption of livestock products.

¹²⁰ Outcome Survey. CHARMP2. ASCEND 2015.

¹²¹ The RIMS survey in 2012 for CHARMP2 indicated that the percentage of respondents who experienced the first hungry season increased from 8 per cent in 2009 to 13 per cent 2012, but reduced for the second hungry season from 4 per cent in 2009 to 2 per cent in 2012. In the 2015 outcome survey for CHARMP2, almost all respondents said that they were able to feed their families three square meals a day and the report noted that this was a progressive increase since the baseline study. However, it is not clear if the results from the two surveys are comparable, and in any case, it is doubtful that these changes can be attributed to CHARMP2 given the delay in its implementation.

Philippines. From the interviews by the CSPE team, there was actually a general appreciation for collaborative working arrangements, with the projects serving as a platform for such opportunities.

Collaborations among different partners in projects (not including oversight agencies)

Project	Main lead agency	Main implementing partners	Other collaborating partners*
NMCIREMP	DAR	LGUs, non-governmental organizationss	NCIP, Department of Agriculture, DENR
RuMEPP	DTI	SBC, microfinance institutions, business development service providers	LGUs, DOLE, DOST, Department of Agriculture, DENR
CHARMP2	Department of Agriculture (CAR Regional Office)	LGUs, NCIP	DENR, DTI, International Potato Centre, IRRI
RaFPEP-RaSSFiP	Department of Agriculture, NFA	BPI-NSQCS	LGUs
RaFPEP-IRPEP	Department of Agriculture, NIA	ATI, NFA, LGUs	International Potato Centre

ATI=Agricultural Training Institute; BPI-NSQCS=Bureau of Plant Industry- National Seed Quality and Control Services; DAR=Department of Agrarian Reform; DENR=Department of Environment and Natural Resources; DOLE=Department of Labour and Employment; DOST=Department of Science and Technology; DTI=Department of Trade and Industry; LGU=Local Government Unit; NCIP=National Commission on Indigenous Peoples; NFA=National Food Authority; NIA=National Irrigation Administration; SBC=Small Business Corporation

- 188. Another area of notable contribution, especially in earlier projects, relates to processes and policies around indigenous peoples. First, NMCIREMP made contribution to improving the representation of tribal leaders in local development councils. 122 The IPRA of 1997 already included a clause that indigenous peoples should be represented in local government bodies but this had not been widely followed. NMCIREMP supported its implementation and the preparation of guidelines in this regard. These guidelines, prepared specifically for the project, reportedly later served as a basis for the national guidelines on mandatory representation of indigenous peoples prepared by NCIP in 2010¹²³ and also led to the issuance of memorandum circular by the Department of the Interior and Local Government in 2010 (1 seat for indigenous peoples). 124
- 189. Second important area of the work with indigenous peoples has been on land titling, with mixed results as noted earlier. The NMCIREMP PPA considered the project achievements in this area "of national significance", involving a series of innovations in both policies and implementation guidelines for land tenure processes in indigenous people areas. CHARMP2 attempted to follow this success but so far very little result due to numerous challenges. The project design proved to be unsuccessful in forging a working partnership with NCIP.
- 190. The RuMEPP experience and the work under its policy component have contributed to improved public support for microenterprise development and some policy changes, although the causality is difficult to establish. This includes the passing of the so-called "Go Negosyo" Act¹²⁵ in July 2014, as well as

122 The NMCIREMP PPA reported that to support coalition-building among tribal groups, the project facilitated the signing of 15 intra-tribal and three inter-tribal coalition agreements.

^{*} Including those that were not initially planned for but linked up as opportunities emerged.

NCIP Administrative Order No. 001, s. 2009 National Guidelines for the Mandatory Representation of Indigenous Peoples in Local Legislative Councils Date Filed: 04 March 2010.

Interviews by the CSPE team with NCIP and DILG representative in northern Mindanao.

Republic Act 10644: An Act Promoting Job Generation and Inclusive Growth through the Development of Micro, Small and Medium Enterprises. The highlights of this Act include: the establishment of "Negosyo Centers" in all provinces, cities and municipalities to promote "ease of doing business and facilitate access to services for medium, small and micro enterprises within its jurisdiction; promotion of technology transfer, production and management training, and marketing assistance for medium, small and micro enterprises; establishment of a Philippine Business

the "SME Roving Academy" operated by DTI on a module-based approach over a period of time, for which the network of private business development service providers and partnerships with other actors such as LGUs and chamber of commerce developed under RuMEPP are being utilized.

- 191. On the other hand, opportunities for RuMEPP to influence the quality of microfinance institutions' services were missed. There is little evidence that the credit lines for micro-lending improved access to finance for first-time borrowers or for other microenterprises who would not have had access otherwise, or that the programme induced the introduction or improvement of financial services and products that better suit the needs of microenterprises, except for a few cases reported. On the former point, this is also due to lack of data, for example, on first-time borrowers or start-up or existing microenterprises.
- 192. **Rural poverty impact summary.** The impact from some interventions has been notable in particular with regard to the "institutions and policies" and by "human and social capital and empowerment". The impact on agricultural productivity and food security is visible in particular from support to irrigation and but less clear from other interventions. As for household incomes, successful cases are certainly there, such as growing and new microenterprises, livelihoods and income generation activities, irrigation, better linkage with markets in some cases, but there is inadequate data to be conclusive about the extent and magnitude that was achieved. Given the general tendency of spread of project resources and low intensity of investment, it may be difficult to expect impact on poor rural households on any appreciable scale. Combined together, overall rating for rural poverty impact is moderately satisfactory (4).

Sustainability of benefits

- 193. This section assesses the likely continuation of benefits that were generated by the projects beyond the phase of external funding support. The main areas for which the sustainability of benefits is assessed are: (i) collective capacity of beneficiaries and their organizations; (ii) physical infrastructure; and (iii) pro-poor institutions and approaches of partners to work with the rural poor.
- 194. **Beneficiary organizations.** The discussion on the sustainability of collective capacity and activities of beneficiaries' organizations needs to distinguish different types of organizations. The assessment also makes a distinction between continuation of organizations/institutions and their enterprises activities.
- 195. Organizations such as IAs with a clear mandate and legal status¹²⁶ have high likelihoods of growth and sustainability. Several factors work in favour: a clear institutional home (NIA), continuous supervision and support by NIA, regular incomes to support the operations and maintenance (irrigation service fees), and the centrality of irrigation systems for their livelihoods.
- 196. The assessment of sustainability of community institutions and people's organizations is mixed. The NMCIREMP PPA was overall favourable on this, especially water and irrigators' associations and tribal associations. The cooperatives were found to be still functional by the PPA, in some cases growing. But in PPA's view, it was not clear to what extent these cooperatives could go a step further and be engaged in more diverse and sophisticated enterprise activities, which would require different sets of skills and capacity, such as the ability to meet the market demand, negotiating with the private sector, requirement of machinery and equipment. The CSPE has made similar observations on people's organizations

Registry Databank under DTI to serve as a database of all business enterprises in the country; establishment of a Startup Fund for medium, small and microenterprises "to provide financing for the development and promotion of medium, small and micro enterprises in priority sectors.

small and micro enterprises in priority sectors.

126 IAs have registered mostly with the Securities and Exchange Commission, although a few have registered with other agencies e.g. the Department of Labour and Employment. Securing a registration gives the associations a legal identity and enables it to officially levy an irrigation service fee from each member, acquire water permits, and enter into contracts with NIA and other agencies.

(including cooperatives) supported in CHARMP2. The growth and sustainability of cooperatives or other people's organizations would vary depending on various factors, but as long as there is assistance by the Government or other development partners, for which often legal status is needed for eligibility, ¹²⁷ their activities may be sustained at certain level.

- 197. The sustainability of SHGs and LIGs is less certain and more variable, even though the lines between these groups and larger "people's organizations" are not always clear and some can be "hybrid". The form and extent of "collectivity" for economic activities vary: in some cases productive activities may be managed as a group, in other cases, groups only serve as a channel for funds disbursement, with productive activities managed by individuals, and sometimes, marketing efforts in groups. Without clear advantages of belonging to a group and undertaking economic activities as a group, their sustainability per se will be a challenging proposition.
- 198. NMCIREMP developed a tool called SIHIGA for assessing maturity of self-help groups and according to the assessment using this tool, PCR indicated that 91 per cent of SHGs assessed in 2009 was considered to be "mature", but there is no updated data, also because there is no institutional home for groups such as SHGs. The CSPE team's interaction with former project beneficiaries provided a mixed picture, with the groups having discontinued with the raising of poultry or goats or pig distributed to them (especially collective ones), due to a variety of reasons. The NMCIREMP PCR has reported 10.3 per cent of the 418 Poverty Alleviation Fund-financed sub-projects sampled were economically viable, although this seems inconsistent with the reported 91 per cent of "mature" SHGs.
- 199. The likelihoods of CHARMP2-supported LIGs' continuing with livelihoods/enterprise activities seem even less certain. Based on the records and the CSPE team's field visits, the sign of rushed implementation, presumably under pressure to meet the targets, was apparent: many groups have been formed in haste and often with the prospect of accessing funds, rather than out of shared appreciation for the value of groups for certain common purposes which should be much broader than the project. However, if the main purpose of groups was understood to be a temporary project service delivery channel, then, the debate on their continuity would become rather irrelevant. At present, there is little clarity on the purpose of directly providing project funds to groups as "grants" (or loans to be converted to grants) or what should be expected from groups like SHGs and LIGs.
- 200. Both NMCIREMP and CHARMP2 have devised tools and mechanisms to assess the maturity and viability of groups. In CHARMP2, such assessment informs the decision of converting (or not) the "loan" provided to the specific group to a "grant". While this may indicate some attention to the issue of sustainability, it is even more important to have a clarity of what is expected of these groups, and if they were to serve as a vehicle for economic and social empowerment of members, then, to have a strategy at the onset to lay the ground for better likelihoods of sustainability of such groups.
- 201. Despite the above, benefits from supporting beneficiaries' organizations are accrued and will continue at different scales and level (household or collective), ranging from skills learned from training, experience in income generating activities (individual or collective, success or failure), to develop into mature organizations that can play a greater role in their own development.

¹²⁸ Including insufficient livestock production support, urgent need for cash (addressed by selling of animals), a disease outbreak (poultry), and inability to afford the high cost of feeding and low profitability for piggery.

49

¹²⁷ For example, DTI's Shared Service Facility which provides small equipment and machinery to groups, or sub-projects identified under the Bottom-up Budgeting initiative.

¹²⁹ Issues mentioned included lack of availability of inputs; low quality of products; limited markets; lack of value addition; low technology usage and high labour input; and the limited financial resources of participants especially lack of working capital. The lack of easy opportunities, unwillingness and inexperience to borrow from the formal banking sector has curtailed the growth and diversification of off-farm livelihoods (NMCIREMP PCR).

- 202. Benefits from physical infrastructure. There is a very good prospect for the rehabilitated irrigation facilities to be maintained. Under RaFPEP-IRPEP, the collection rates of irrigation service fees in IAs have increased and their institutional and governance capacity has improved due to project support. The important risk, however, would be natural disasters that may cause damage beyond IAs' capacity and would require public support for repair.
- 203. Also for other types of public infrastructure, the likelihoods of sustainability appear to be good. These include roads, domestic water supply schemes, footbridge, footpath and community buildings. The positive factors include: (i) community ownership derived from the participatory process (needs identification and involvement in supervision of works), ¹³⁰ resulting in voluntarism for operations, maintenance and minor repairs; (ii) systems of fees collection where relevant (e.g. for domestic water supplies, with Barangay Waterworks and Sanitation Associations); and (iii) commitment by LGUs. As for the last point, the NMCIREMP PCR indicated that a majority of the LGUs had also taken steps to adopt resolutions to provide operations and maintenance funds for the schemes. The PPA reported that whenever a repair is beyond the capacity of the barangays, the municipal LGUs take care to ensure that the facilities are in good working order. mainly due to the policy of converting grant funds to loans if the facilities are not maintained properly. The continuing maintenance with support by LGUs was confirmed during the CSPE team's visit to NMCIREMP area, including physical inspection, although limited.
- 204. Despite a reasonable likelihood of sustainability of various infrastructures. questions have been raised about the quality and durability in some cases. The NMCIREMP PPA noted that LGUs suggested the use of more durable construction material, particularly for roads affected by heavy rain. In CHARMP2, due to the ceiling on unit cost imposed by the existing Government standards (PHP 2.75 million per km for farm-to-market roads), only spot improvements were undertaken through concreting, while intermittent road sections were provided with gravel courses. These gravel sections were observed to be prone to early deterioration and were not appropriate in CAR's steep and rolling terrain. 131 At the same time, it was also reported that, to mitigate this situation, some LGUs were using resources and drawing on programmes of other national agencies to improve the farm-to-market roads, which is a positive sign. 132 Given the country's vulnerability to natural disasters, it would be important to design infrastructure schemes and use materials which are appropriate and to institute a mechanism to set aside funds which can be used for the rehabilitation and repair of schemes for emergency purposes.
- 205. Pro-poor institutions and approaches. In general, the prospect for sustainability of pro-poor institutions and approaches supported by the projects is favourable. In the CSPE's team's view, this is mainly due to overall supportive policy, legislative and institutional framework in the country. The rural sector assessment scores conducted for the purpose of IFAD's performance-based allocation system have consistently relatively high (4th for 2012-2014) in the region, after Thailand, China and Vietnam.
- 206. The projects have tended to work through LGUs and strengthen the collaboration between many government line departments. This is fully in line with the Government's National Convergence Initiative. The focus on LGUs is also likely to

50

² CHARMP2 supervision mission report, March 2015.

¹³⁰ In NMCIREMP, 160 Community-based Operation & Maintenance Monitoring and Evaluation Teams were formed at barangay level. CHARMP2 follows the similar concept and has supported Barangay Participatory, Monitoring and Evaluation Teams. These names may be somewhat misleading, as these teams function mainly to supervise the infrastructure works, rather than participatory monitoring and evaluation of overall activities.

¹³¹ "Due to these steep gradients, the onset of even the first rain washes away the binders and the gravel surface." Supervision Mission Report. March 2015. CHARMP 2. IFAD.

continue through the "Bottom-up Budgeting" process. 133 With this, aside from delivering basic social services, the LGUs are expected to "also become incomegenerating hubs for growth that develop industries to provide jobs and livelihood for their people." Since its introduction, the allocation for the Bottom-up Budgeting has been scaled up. 135

- 207. All IFAD-financed projects have spent considerable efforts on strengthening and institutionalizing participatory development processes. There seems to be a reasonable basis and conducive environment to sustain such approaches, also with increased Government funding through LGUs. The appreciation for the participatory development approach promoted by the projects was mentioned by many working in the field. In a barangay previously supported by NMCIREMP, the barangay development plan prepared under the project still served as a reference document. In CHARMP2, investments identified under participatory project investment plans have been taken up by Government via bottom up budgeting. The challenge would be the human and financial resources, technical skills and time to undertake the participatory planning processes, for example, to update the plans without external project support. The lengthy and extended approach taken under CHARMP2 may be difficult to be sustained and replicated in LGUs in normal settings.
- 208. The CSPE team's interviews indicates that one of the key factors for enhancing the sustainability of improved institutions and approaches after the project closure is the strategic use of external partners and consultants, while the driving force rests with the respective implementing public agencies and LGUs. Collaboration with non-governmental organizations under NMCIREMP (for community mobilization) and in initial phase of CHARMP2, have worked reasonably well, but in general, the preference seems to be in-sourcing to retain the improved capacity, or directly contracting individuals, who are also absorbed into the system after the project, as has been the case in RuMEPP.
- 209. **Sustainability of benefits summary**. In view of generally positive indications for sustainability of benefits in various areas, the CSPE team rates this criterion as satisfactory (5). It should be noted that this rating is justified, particularly if one lowers the expectation that may have been inappropriately developed, i.e. that beneficiary groups such as SHGs/LIGs would/should continue with collective enterprise activities. It should also be recognized that it would not be reasonable to expect rural infrastructures to be managed only by communities (or LGUs).

Other performance criteria Innovation and scaling up

- 210. Innovation has benefitted ways of working on projects. The IFAD country office has some claims to innovation in the portfolio, and these are put forward in a recent publication. 136 Nine candidates, including those emerging in grants, are listed:
 - Revitalizing indigenous leadership a new initiative under NMCIREMP
 - The covenant approach to forest management developed under CHARMP2
 - Poverty Alleviation Fund originated in NMCIREMP, adapted in CHARMP2
 - School on air adapted locally under CHARMP2
 - Local farmers as organizers of IAs adapted under IRPEP
 - Community based seed systems adapted by IRRI-CURE grant

¹³³ This was introduced as a participatory "bottom-up" approach to the preparation of national budgets, to identify local priorities for poverty reduction initiatives and basic public projects. (Budget and Management Secretary Florencio B. Abad. Official Gazette. 19 January 2012).

Budget and Management Secretary Florencio B. Abad. http://www.dbm.gov.ph/?p=12158. March 2015. 135 It is reported that bottom-up budgeting has expanded in 2016 to include 14,300 poverty-reduction projects to cover for different social services in 1,590 cities and municipalities nationwide in the 2015 National Budget. (Official Gazette.

¹³⁶ IFAD 2014, Moving up innovations to scale. IFAD, Manila.

- Payment for watershed services ICRAF origin, tested under RUPES grant
- Farmer Business school International Potato Centre origin, adapted by FoodStart grant
- Participatory 3-dimensional mapping adapted for ancestral domain mapping
- 211. Of these, the first three are new initiatives developed and also adapted under the projects. The others all consist of adapting an existing idea to local circumstances. Often this was a direct project to project transfer, but in three instances the development was initiated by one of IFAD's regional grants, an example of grant to loan project interaction described further in the next section.
- 212. **The innovations illustrate some progress along pathways to scaling up.** ¹³⁷ The country office claims some potential for scaling up in five of the examples (school on air, revitalizing indigenous leadership, the covenant approach, local farmers as organizers of irrigators' associations, and payment for watershed services). These examples are still in the learning phase of scaling up. Lessons have been developed and potential applications identified.
- 213. The other four are all said to have been scaled up, either by a government department or within an IFAD project. Analysis by the CSPE indicates that in two examples (poverty alleviation fund and farmer business school), IFAD helped create the institutional opportunity to scale up through LGUs working with projects or directly through CHARMP2, when the initiative came originally from the International Potato Centre. In the other two examples, community-based seed systems and participatory three-dimensional mapping, the innovations have been leveraged by the Department of Agriculture or by municipalities.
- 214. A report in 2010¹³⁸ argued that to increase impact from scaling up, would require a better-resourced commitment and greater attention to policy dialogue, knowledge management and dissemination. The examples listed illustrate what has been possible, mainly through the knowledge management mechanisms described later (in the section on non-lending activities), without additional funding and policy dialogue. All are fairly small-scale and technical in nature and reflect what IFAD describes as scaling up activities rather than scaling up results.
- 215. The projects have been encouraged to share lessons and learn from each other's experience. Whilst the examples are fairly modest, they demonstrate effective use of project financing and knowledge management. Linkage of innovations, scaling up and policy dialogue or engagement has been less effective, an issue discussed in more detail later in the report. Innovation and scaling up is rated as moderately satisfactory (4).

Gender equality and women's empowerment

- 216. This section assesses the extent to which IFAD interventions contributed to better gender equality and women's empowerment in terms of women's access to and ownership of assets, resources and services, participation in decision making, as well as the workload balance between men and women.
- 217. There have been visible efforts on promoting gender equality and women's empowerment at the project level, resulting in notable achievements. This was the case even where the design documents were weak on gender issues (e.g. RuMEPP) and despite the fact that the situation of women in the Philippines is considered to be better than many other countries (see section II.A). For example, RaFPEP-IRPEP has been spearheading "Gender-Based Effectiveness Skills Training (G-BEST)" for staff involved in the projects and rolling out to beneficiary training provided to couples (husbands and wives). The country programme as a whole has

138 Part of a study by the Brookings Institution, Scaling up the Fight Against Rural Poverty, An Institutional Review of IFAD's Approach, Global Economy and Development Working Paper 43, October 2010, reported in the COSOP MTR, para 137.

52

¹³⁷ IFAD Post-2016 Implementation Brief 2: Scaling up results for impact on inclusive and sustainable rural transformation.

- been effective in highlighting the importance of gender issues also through what is called the IFAD Philippines Gender Network.
- 218. In addition, as observed from the CSPE's field visits, many staff of project offices, main government agencies in the field and LGUs are women. The RuMEPP PPE noted that according to the project record, at one time, 42 per cent of the 19 RuMEPP Provincial Officers of DTI were women.
- 219. Historical project status reports (regular self-assessment of project performance by IFAD) indicate that the portfolio performance has generally been rated very high. The average score of the country on Gender Focus was given a score of 5.06. The average country programme score on gender has been consistently higher than the APR average, sometimes significantly so. 140
- 220. **The level of inclusion of women in project activities has been very high**, as shown by the sex-disaggregated data on beneficiaries. Women are often in majority in various groups of beneficiaries, in particular, SHGs and LIGs, as well as among existing and potential microenterprises who received business development services.

Table 14

Women beneficiaries in projects and different interventions

Project	Reported number of beneficiaries	Number of female beneficiaries	% of female beneficiaries
NMCIREMP	47 131	23 660	50
RuMEPP (business development service beneficiaries)*	32 318	25 487	79
CHARMP2	45 000	21 525	48
RaFPEP-IRPEP: IA membership	14 812	4 115	29
RaFPEP-IRPEP: training participants**	17 856	7 303	41

^{*} Not including beneficiaries who accessed only credits.

- 221. Women's membership in IAs is relatively lower compared to other types of groups: 29 per cent of the total membership of 112 IAs supported by RaFPEP-IRPEP, while the monitoring data for CHARMP2 shows higher figure of 43 per cent. In RaFPEP-IRPEP, this figure has substantially increased from 12.8 per cent reported in 2012. The project reports and the discussions in the field with the CSPE team indicate that this has also been the results of raising awareness that members of IAs should be those farmers/cultivators who can actually attend meetings.
- 222. The projects provided men and women with opportunities to participate in and benefit from economic activities, apart from RaFPEP-RaSSFiP which was confined to one-time distribution of seeds. Women were in majority in many groups such as SHGs, LIGs and among microenterprises covered by RuMEPP. In RuMEPP, many of the enterprise models supported by DTI tended to be more interesting to women than to men, such as light food processing and handcrafts, while there were also other enterprises that are more attracting to men such as blacksmith. For new female microentrepreneurs (start-ups) who were either housewives with no or little income generating opportunities or engaged in odd or low-paid jobs such as barangay health workers, the participation in the project provided them new and better sources of incomes.
- 223. **Women's participation in decision-making processes in different fora has improved**, whether membership organizations or community gathering, due to a combination of encouragement of more participation, exposure and awareness

-

^{**} All figures reported in the supervision mission report 2015, but the absolute numbers and the percentage do not tally.

¹³⁹ This is averaging the ratings of the four projects over the last five years from 2011 to 2015.

¹⁴⁰ Portfolio Review Report. 2010-2014. October 2015.

¹⁴¹ RaFPEP 2012 supervision mission report.

- raising, and better knowledge and skills, for example, as noted in NMCIREMP PPA and the CSPE team's observations in the field.
- 224. The NMCIREMP PPA found that women who were formerly confined to tending children and doing routine household chores had assumed the role of becoming leaders of grass roots organizations, which in the past was the domain of men. The PPA found that there was a very strong, and growing, shift of women in leadership roles in the SHGs and community institutions, and in LGU leadership. Men interviewed by the PPA mission said that women were playing a greater role within their families and communities.
- 225. In IAs which used to be considered more as men's domain, along the increasing membership of women, there has also been a notable increase in women in leadership positions. In 2015, RaFPEP-IRPEP reported 32 per cent of those in leadership positions were women, surpassing the target of 30 per cent. Also, due to their reputation for reliability, often women have been selected as treasurers. Also in CHARMP2, high figures for women in leadership positions were reported for different types of groups: 45 per cent for community groups, 50 per cent for marketing groups, 49 per cent for infrastructure management groups. 142
- 226. While no comprehensive data are available, women's increased involvement in productive activities has not brought up a concern about excessive workload for them, based on the RuMEPP PPE and the CSPE team's field visits. Indeed, women were satisfied with improved opportunities to spend their time on income generating activities. The DTI publication on the project experience also put forward case stories where women microentrepreneurs are helped by husbands and/or engage in enterprise activities together. Most of the women micro-entrepreneurs met by the PPE team also indicated that their husbands were supportive of their business activities and some actively participate and provide labour. As Rafpep-IRPEP promoted the approach of gender-related training taking husbands and wives together for the benefits of households.
- 227. **There were also social benefits.** NMCIREMP provided support to health and education. The PPA reported that school of indigenous knowledge, arts and traditions ("SIKAT") and literacy classes improved educational opportunities for girls.
- 228. **Gender equality and women's empowerment summary.** Given the achievements, the CSPE rates this criterion as satisfactory (5).

Environment and natural resources management, and adaptation to climate change

- 229. This section the extent to which the lending programme has contributed to building resilient livelihoods and ecosystems, and the contribution of the projects to reducing the negative impacts of climate change through dedicated adaptation or risk reduction measures.
- 230. **Environment and natural resource management.** Among the four projects completed or at advanced stage of implementation, NMCIREMP and CHARMP2 have had particularly a strong focus on NRM. Activities and sub-projects included resource management planning (i.e. watershed, lakeshore, coastal and upland areas), sustainable farming and fishery technologies, soil and water conservation techniques, fish sanctuary establishment, erosion control and slope protection and drainage systems, reforestation and agro-forestry.
- 231. In NMCIREMP, there were a number of achievements, but more could have been achieved had these activities been initiated earlier in the project, according to the PPA. The implementation of NRM activities in NMCIREMP was slow owing to the difficulty in identifying suitable subprojects, staff turnover and, in

¹⁴³ RuMEPP project performance evaluation report.

_

¹⁴² CHARMP2 supervision mission report No. 3752-PH, June 2015.

many areas, lower priority accorded. Still, 249 community institutions based resource management plans (e.g. for watersheds, lakeshore and coastal development) were formulated, which led to an increase in the lakeshore and marine protected areas and reforested mangrove sites. Resource assessment and improvement of the environmental management plan for Lake Mainit was reported to have contributed to improved management of the lake's resources. There were some examples of concrete benefits on the ground (e.g. mangrove rehabilitation, fish sanctuaries). The PPA noted that the most effective work of NMCIREMP was at the strategic level, where the project supported detailed planning work for resource management. By supporting multi-stakeholder planning activities, the project encouraged the introduction of resources into fragile ecosystem areas and helped in investment planning for future activities.

232. Concrete benefits from CHARMP2-supported NRM activities for households and communities are still to be realized. Under the project, 8,539 hectares of communal watershed have been reforested (with 9,457 people) and 2,166 hectares have been placed under agro-forestry (with 5,237 people). A "green covenant" has been signed between the LGU and the local communities to highlight and build on the traditional practices of sustainable use of natural resources (box 5). It will still take some time for the regeneration of some grasses and other tree species to lead to better conserved watersheds, or for fruit trees to provide incomes.

Box 5 "Green covenant" approach

The 'green covenant' is a multi-party formal agreement among indigenous peoples' reforestation groups or people's organizations, barangay officials, municipal and provincial LGUs. It aims at fortifying commitments to continue and sustain watershed conservation, reforestation and forest protection activities beyond project life. It was part of the CHAMRP2's institutional arrangement with provincial and municipal LGU partners in the provision of reforestation and agro-forestry sub-project activities for participating people's organizations from local barangays and communities in the project.

Before reforestation, people's organizations enter into a Comprehensive Site Development Covenant with the project and must complete the first training on nursery management and operation. Afterwards they prepare their respective work and financial plans as the basis for implementing their sub-project. People's organizations receive further training including financial management, forest management and other NRM topics such as adoption of 'traditional' forest protection, enforcement and rehabilitation practices of local indigenous peoples' groups. Maps were prepared for these reforestation sites. These arrangements were later presented to the municipal LGUs for integration and adoption to local plans and subsequently for support from the provincial LGUs.

The 'green covenant' outlines the "collective responsibilities" and commitment of different parties towards restoration of the communal watershed/ancestral lands within the identified barangay under the project's reforestation programme. The 'green covenant' triggered commitments from the five provincial governments (i.e. Abra, Benguet, Ifugao, Kalinga and Mt. Province) with the formulation of LGU agroforestry and reforestation sustainability plans that provided additional PHP 14.8 million funding support to sustain reforestation and watershed conservation activities by the indigenous peoples' reforestation groups in the area even after project support. The sustainability plans which serves as a continuation of their 'green covenants' with the local stakeholders will guide the Provincial LGU in sustaining the agroforestry and reforestation subprojects and replicate lessons learned in CHARMP2 implementation.

The innovative aspect of this 'green covenant' which is a precondition for the implementation of the project's reforestation sub-projects is that it facilitates the recognition of the ancestral lands/claims of indigenous peoples while implementing watershed conservation and forest protection activities, including indigenous forestry management systems, and securing the commitment and support of LGUs to the indigenous peoples' communities conservation initiatives. The 'green covenant' also

.

¹⁴⁴ NMCIREMP PPA report (2010).

Continued

showed the value of participatory governance in responding to priority local community needs and improving government delivery of basic services in the community.

The 'green covenant' also ensured 'community and local ownership' under a 'comanagement' arrangement between indigenous peoples' communities and LGUs of watershed management and conservation activities within ancestral lands. Through the formal and institutional engagement and long-term commitment of provincial and local LGUs in community-based forest management, the 'green covenant' elevated the 'comanagement' approach in the community-based forest management strategy adopted by the country in 1995 under Executive Order 263 as the Philippines' national strategy for sustainable forest management.

As such, the 'green covenant' could be used as a template to improve the implementation of the DENR's national greening programme that was started in 2013 and which also relies on community participation and mobilization in implementing and managing watershed conservation, reforestation and forest protection to 1.0 million hectares of the country's denuded forestlands

- 233. Given the strong focus but modest achievements especially also in earlier projects (e.g. NMCIREMP), the performance in the area of environment and natural resource management is rated as moderately satisfactory (4).
- 234. Adaptation to climate change. The dimension of climate change adaptation was not explicitly identified in earlier projects, but a number of activities undertaken are relevant. Such activities have included training and capacity-building of farmers on sustainable NRM practices, soil and water conservation techniques and disaster risk reduction. Farmer field schools organized under NMCIREMP, CHARMP2, and RaFPEP-IRPEP also covered as crop rotation, palay check, water control and management, etc. which were identified as part of climate adaptation measures for agriculture and food security under the Philippine's National Framework Strategy on Climate Change. The earlier projects were not explicit on climate change, also because IFAD developed a Climate Change Strategy in 2010.
- 235. Discussion of the CSPE mission with the engineering staff of CHARMP2 and LGUs indicated that for better adaptation to climate change, the design and construction of rural infrastructure sub-projects were strengthened through use of stronger concrete mix for roads, drainage and storm run-offs, retaining walls and ripraps, use of 'coconet' or bio-engineering for slope protection, concreting of outlet canals, etc. to minimize potential damages that might be caused by flash-flooding, rain-induced landslides and soil erosion brought about by droughts. However, given the budget ceilings established for the roads, this could not be undertaken in all cases. Discussions with the NIA staff and representatives of IAs in RaFPEP-IRPEP indicated that in the construction of some of the irrigation channels specific techniques for enhanced resilience to weather changes were also used where feasible such as grouted riprap scour protection works and planting of "mahogany" trees along the riverbanks. Adoption of bio-engineering methods like the use of "coconets" and planting of vitiver grass for erosion control along steep slopes was also used.
- 236. Projects have not systematically recorded the impact of their investments in making poor households more adept at dealing with climate change. The NMCIREMP PPA noted that with regard to climate change, there has been an increasing awareness in terms of its effects on the country. The CSPE mission found a similar awareness of the impact of droughts, typhoons, pest infestation in all project areas visited.
- 237. Based on some emerging efforts and practices, but given opportunities to address this issue more systematically, also by helping poor households cope with vulnerability and climate risk livelihoods diversification, this criterion is rated as moderately satisfactory (4).

C. Overall project portfolio

- 238. The project performance has been uneven: between different stages within the same project (e.g. CHARMP2), different time on the same theme (e.g. indigenous peoples' issues), and/or between projects. Areas where the projects consistently performed relatively well are support to rural infrastructure, capacity-building of rural poor and their organizations, participatory development processes and empowerment, support to pro-poor institutions and policies, and gender issues. The portfolio has also benefited from good collaboration with grant-funded projects. The prospect for sustainability of benefits is also generally good.
- 239. A number of factors have presented challenges to the project performance. Design weaknesses in some cases (e.g. under-design, wrong assumptions) resulted in slow implementation (with the need to improve implementers' understanding and elaborate specific actions), lost time in implementation (by requiring re-design later on) or missed opportunities to better address the issue (e.g. RuMEPP not paying sufficient attention to the quality of financial services beyond providing credit lines). Implementation delays at initial stage in some projects pushed many activities to a later stage of the project life, thus reducing what could have been achieved and reducing the level of efforts that would have needed over longer time. The project investments have been spread across geographical areas and with relatively low intensity of investment, it may be difficult to expect impact on poor rural households on any appreciable scale.
- 240. Taking into consideration the assessment for different evaluation criteria, the overall project portfolio achievement is rated as moderately satisfactory (4).

Table 15
Assessment of project portfolio achievement

Criteria	CSPE rating
Rural poverty impact	4
Decient conformation	•
Project performance	4
Relevance	4
Effectiveness	4
Efficiency	4
Sustainability of benefits	5
Other performance criteria	
Gender equality and women's empowerment	5
Innovation and scaling up	4
Environment and natural resources management	4
Adaptation to climate change	4
Overall project portfolio achievement	4

Key points

- The project objectives and thrusts have been well aligned with the government and IFAD strategies. But there are some areas of weaknesses in design in some cases, for example, with wrong or uncertain assumptions, under-design, complex design, and lack of clarity in the target group and impact pathways.
- A question is raised as to whether IFAD is well-placed to respond to emergency situation in the way it has done in the Philippines, i.e. with short-term measures (agricultural input distribution) but with procurement challenges and eventual delays in what was meant to be "rapid". IFAD corporate guidance has emphasized its role in supporting long-term efforts.
- The achievements relative to the objectives have been most notable and visible in relation to support to irrigated agriculture, rural infrastructure, improved participation of communities in development planning and implementation and strengthening their organizations, though with varied performance for different types of organizations.
- The approach for and effectiveness of group-based approach to increasing livelihoods and enterprise opportunities has not been carefully examined.
- There are a number of positive indications for efficiency, including relatively low
 proportion of project management costs, high level of funds utilization despite initial
 delays. The weakest area with regard to efficiency has been considerable time lags
 between design, approval and effectiveness, and delays in disbursement and
 implementation, especially in initial years.
- The impact of the portfolio has been notable in particular with regard to institutions and policies, and human and social capital and empowerment. The performance on gender equality and women's empowerment has been strong. There are also positive indications on agricultural productivity and food security, especially through irrigation development. While there are certainly cases of significant contribution to household incomes (e.g. through microenterprise development, income generating activities), it is difficult to be conclusive on the extent and magnitude due to insufficient data.
- Prospect of sustainability of benefits is relatively good, in particular with regard to irrigators' associations, some people's organizations, physical infrastructure and impact on institutions and policies.

IV. Non-lending activities

- 241. Non-lending activities describes those actions supported by IFAD and the Government that are not directly planned or organized under a loan project, but which nevertheless are instrumental in helping to enhance the programme's development effectiveness. The assessment covers knowledge management, policy dialogue, and partnership-building. It also includes a review of a sample of global, regional and country-specific grants.
- 242. The importance of non-ending activities is evident in the country programme theory of change developed for this CSPE, which states: "Direct investment in partnership with the Government, supported by some selected regional grants would deliver innovative programmes targeted at different groups in poor rural communities. Structured annual programmes of knowledge management and joint programme reviews would provide substantive material for policy dialogue, with the aim of successful investments being scaled up by the government and/or development partners. It is a knowledge-driven partnership strategy with a discrete set of independent investments."
- 243. This theory gives rise to four key areas of enquiry for the CSPE: (i) to what extent has the loan programme successfully supported dialogue and discussion on the policy issues that affect the IFAD target group and delivered measurable outcomes; (ii) have the complementary grants generated useful findings to help improve implementation; (iii) has information been disseminated and taken up by development partners; and (iv) has experience gained in IFAD-financed projects influenced governments' policies and programmes?

A. Knowledge management

- 244. Knowledge management is an important part of IFAD's way of working. IFAD developed the Knowledge Management Strategy in 2007¹⁴⁵ and knowledge management received multiple mentions in the 2009 COSOP, as an element of IFAD's comparative advantage and as a cross-cutting issue.
- 245. **In the IFAD Philippines country programme, a comprehensive approach for knowledge management was established.** Firstly, by the appointment of a country programme management facilitator/knowledge management officer, a post later transformed to country programme officer; secondly, instituting Annual Country Programme Reviews (ACPoR) plus a mid-term and annual COSOP implementation progress report; and thirdly, contributions from the country programme management team. An additional innovative provision came in the form of a regional programme, Knowledge Networking for Rural Development in Asia/Pacific Region. This evolved into the Knowledge and Learning Market (KLM) and subsequently from 2014, termed as KLM-Policy Engagement.
- 246. Eight ACPoR meetings have been held between 2008 and 2016. Two members of the CSPE attended two days of the 8th ACPoR in January 2016 and observed presentations and discussions. Records of the proceedings and participants provide a comprehensive and valuable picture of the way the country portfolio has been managed.
- 247. **ACPoR meetings have enabled cross-project learning and exchange of practices.** The meetings have provided a forum to: (i) share best practices and experiences for lessons learning and scaling up; and (ii) discuss about issues and constraints in the implementation of projects and agree on practical recommendations and follow up actions to improve the design and implementation. Specific examples are discussions at the 2009 ACPoR which were instrumental in the redesign of CHARMP2's credit programme into the Livelihood Assistance Fund

59

¹⁴⁵ The KM strategy highlighted the following elements: (i) strengthening knowledge-sharing and learning processes; (ii) equipping IFAD with a more supportive knowledge-sharing and learning infrastructure; (iii) fostering partnerships for broader knowledge-sharing and learning; and (iv) promoting a supportive knowledge-sharing and learning culture.

patterned after the Poverty Alleviation Fund of NMCIREMP. ¹⁴⁶ In 2009-2010, CHARMP2 studied the experience of NMCIREMP on indigenous peoples, particularly on the process of processing CADCs into CADTs.

- 248. **ACPoR meetings have created linkages for grants to support loan projects.** A case study analysis of the ACPoR,¹⁴⁷ identified a significant role of promoting complementarity between grant projects in support of loan projects, contributing directly to the latter's effectiveness in delivering outcomes. The main examples relate to work under CHARMP2, with International Potato Centre -FoodStart on Farmer Business School, IRRI-CURE on cataloguing and developing the value chain for heirloom rice varieties in the Cordillera region, and the introduction by ICRAF-RUPES of the "payment for environmental services" scheme. These are discussed further in a later section under grants.
- 249. Analysis of attendance in ACPoR meetings over the whole period shows a consistent pattern: (i) regular participation by representatives of currently active loans and selected grants; ¹⁴⁸ (ii) participation by Rome-based and country office IFAD staff; and (iii) some participation by Government departmental staff, primarily Department of Agriculture and DAR, less frequently NEDA and once recently by the Department of Budget Management. In 2011 and 2016, Under Secretaries from the Department of Agriculture and DAR participated for some of the programme.
- 250. The ACPoR meetings have not provided and were not intended to provide a setting for IFAD to convey policy-related issues to senior officials. A review of attendance demonstrates clearly that the ACPoR is a tool to help improve implementation and share lessons among loan and grant projects. With the exception of the two widely-spaced visits by Under Secretaries there is no or very limited participation either by senior decision-makers or relevant other offices of government or departments (e.g. NCIP, DENR). The ACPoR is effective as a medium to share experience and results. It is not a means of initiating policy dialogue with a wider audience in government or among development partners.
- 251. Structure and design have remained relatively constant over the period. Reports have not, however, with changing format and level of details that has reduced comparability of information. Duration has stabilised at a typical two days most years, having started at four. Since 2014 a quarterly programme update meeting has been held to follow-up on issues from the review, though meetings have generally been less frequent than planned.
- 252. **Knowledge and Learning Markets (KLMs)** are annual, two-day public events that bring together IFAD stakeholders for the IFAD country programme in the Philippines (non-governmental organizations, private sector, research institutions, government, project staff) and the general public and showcase the activities, accomplishments and products of IFAD-supported projects and assisted communities. KLMs consist of exhibits, product displays, interactive workshops, testimonies, cultural performances, and press conferences. As the KLM was promoted as a means to introduce the projects to the general public, the annual event was for the most part held in shopping malls and hotels, ¹⁴⁹ where "walk-in" participants were welcomed.
- 253. **KLMs have developed into meetings that discuss and make recommendations on policy-related issues.** KLMs have been held annually since 2007. Table 16 lists the hosts and themes for each year. From a simple knowledge-sharing event, the KLM has thus evolved into "a policy developing session." Three of the nine KLMs organized so far produced resolutions or

¹⁴⁷ Antonio B. Quizon (2016) Case study of the PH Annual Country Portfolio Review (ACPoR).

¹⁴⁶ Source: ACPoR 2016 Report.

Namely, CIP FoodSTART, IRRI-CURE and ICRAF-RUPES/ClimateSmart, HARP, MTCP and Athika.

All KLMs were held in metro Manila, with exception for 2011 (KLM held in Baguio City).

¹⁵⁰ IFAD. 2015. A decade of sharing and learning: IFAD Knowledge and Learning Market in the Philippines.

statements that were presented to representatives of policymakers for action. Thus the KLM evolved into the KLM-Policy Engagement.

Table 16
Knowledge and Learning Markets

Year	Host secretariat	Theme	Policy products
2007	Asia Council for People's Culture	Supporting Community Initiatives	-
2008	Asian Farmers' Alliance (AFA)	Sustaining community practices for food security	
2009	Asian Non-governmental Organization Coalition (ANGOC)	The rural poor in times of crisis	-
2010	DAR and NEDA	Shared resources, Shared development	-
2011	Department of Agriculture, National Commission on the Role of Filipino women	Gender and Youth: Innovative waves in rural development	Manifesto of a collective call to action to further advance on gender equality and women empowerment alongside rural development signed
2012	IFAD-supported projects	A boost to rural productivity	-
2013	CHARMP2	The "I" of the Cordillera ("I" in the first two sessions represented the "indigenous communities" that brought out and nurtured the Indigenous Knowledge Systems and Practices	Policy sessions organized on (i) indigenous NRM practices in the Cordillera; (ii) climate change mitigation and adaptation in the Cordillera; (iii) green livelihood/enterprise options in the Cordillera; (iv) models for scaling up
2014	FAO, DAR, Department of Agriculture, AFA/PAKISAMA, Philippine Farmers Forum (PhilFaFo), AsiaDHRAA/ PhilDHRAA, ANGOC, AgriCORD PH Synergy Group	Strengthening resilient Family- Based Agricultural Enterprises	11 policy briefs related to the International Year of Family Farming (IYFF) Philippines Declaration of Support and Commitment to Family Farming
2015	FAO, DAR, Department of Agriculture, AFA/PAKISAMA, PhilFaFo, AsiaDHRAA/ PhilDHRAA, ANGOC, AgriCORD, PH Synergy Group, We Effect	IYFF, Partnership for Food Security Nutrition and Climate change	-

- 254. In a similar way to the ACPoR, documentation of the events has been inconsistent, without a list of presenters/participants and there has been little direct participation by top-level officials. Unlike the ACPoR, which is funded directly by project budgets, the KLM has no continuity or assurance of budget support and has relied on *ad hoc* co-funding by several partners.¹⁵¹
- 255. According to the IFAD Publication "A decade of sharing and learning: IFAD Knowledge and Learning Market in the Philippines" directors and senior staff of projects and agencies, pointed out that although interesting, KLMs seem mainly to be a promotion event. They suggested KLMs should maximise the presence of top-level officials and provide the opportunity for more serious interaction. Experience with both the ACPoR and KLM- Policy Engagement indicates that they do not provide an effective forum for policy dialogue.
- 256. In addition to ACPoR and KLM- Policy Engagement, another notable example of a knowledge management platform is the IFAD Philippines Gender Network. This is a network of gender focal points from IFAD-funded projects, civil society organizations, and implementing agencies in the Philippines created mainly to provide a forum where gender focal persons discuss and analyse gender issues and formulate recommendations; create a venue for gender sharing among peers and learning from gender experts and resource persons, listen to rural voices from the field to learn from their experiences and establish a support network group on gender to help each other in mainstreaming gender equality in IFAD-assisted projects. 152

152 IFAD Asia.

-

¹⁵¹ Interview with country programme officer.

- 257. In support of knowledge management networks, fora and mechanisms are a range of on-line platforms and instruments:
 - IFAD Asia/Pacific Newsletter (https://www.ifad.org/newsletter/pi/27.htm)
 - Social reporting blog (http://ifad-un.blogspot.it/search/label/apr09)
 - IFAD Asia (<u>http://asia.ifad.org/</u>)
 - Facebook (https://www.facebook.com/groups/ifadasia/?ref=br-rs
)
 - Rural Poverty Portal
- 258. On-line media have proved popular for communication and discussions but access problems and limitations in search facilities have reduced their usefulness. The IFAD Asia portal and Facebook pages are regularly updated by communication products, photos, news and articles. Nonetheless, in the IFAD Asia Portal, while blogs and discussion sections are quite rich and dynamic, the number of documents is limited, and the portal search facility less efficient than just searching the title on the internet. It seems that documents related to projects and initiatives are not regularly uploaded. In some cases links bring up empty pages. The 2012 Country Programme Issues sheet on knowledge management mentions that the IFAD-Asia portal has not been vigorously used by projects and partners as they encountered problems in accessing the portal.
- 259. IFAD's internal reviews have highlighted two or three topics that have seen prominent knowledge products, including integration of the school of indigenous knowledge, arts and traditions ("SIKAT") curriculum into the Department of Education; the adoption of the NMCIREMP's Poverty Alleviation Fund within CHARMP2; the process of formulation of ADSDPP; and the RuMEPP's twin approach of combining micro-financing and provision of business development services to micro-entrepreneurs. There is no evidence to indicate whether dissemination on line has been more effective or brought a wider audience than discussion at KLM or ACPOR.
- 260. **Assessment summary.** Knowledge management was well set out as an integrated part of the country programme. There were clear objectives, and structured mechanisms which IFAD used effectively. Programme reviews and KLM proved popular with implementers as a means of sharing experience and enabled cross fertilization of ideas. The main missing element was a way of channelling findings to help inform policy discussions. If that had been achieved knowledge management would merit a highly satisfactory rating, but as it is the rating is satisfactory (5).

B. Policy dialogue

- 261. "Policy dialogue" has been an area of attention at IFAD, but recently there has been a shift to use the term "policy engagement". According to a recent publication, 154 a policy engagement is "a process for IFAD to get involved with partner governments and other national stakeholders to influence or inform policy priorities, as well as the design and implementation of public policies that shape the economic opportunities for large numbers of rural people to move out of poverty. IFAD sometimes participates directly in policy dialogue; more often, it facilitates discussion among national stakeholders, strengthens their capacity, and brings evidence to the table that can inform discussion".
- 262. **The need for policy dialogue was signalled in the 2009 COSOP.** Policy dialogue objectives are addressed twice in the 2009 COSOP. Firstly, quite ambitious objectives are set to focus on a number of policy linkages and dimensions that are directly related to loan projects: ¹⁵⁵ (i) land tenure and titling; (ii) microenterprise

62

¹⁵³ Country Programme Issues sheet 2010 and 2013-2014.

IFAD. 2013. County-level policy engagement: opportunity and necessity.
 https://www.ifad.org/documents/10180/2f7ad2b7-e833-412a-aba3-8c0c94f2d99a.
 EB 2009/97/R.12/Rev.1, para 43.

- promotion and microfinance delivery; (iii) devolution and decentralization; and (iv) remuneration for environmental services.
- 263. The intended mechanism is also well stated, that `Through a series of participatory processes involving stakeholders, including small policy focus groups and annual stakeholder workshops, key policy issues and recommendations will be identified and channelled to the national level to facilitate their inclusion in national policy dialogue and the policymaking process.' In current IFAD terminology this is policy engagement.
- 264. All four topics have remained relevant throughout the COSOP period. They are taken up in the 2014 International Year of Family Farming policy agenda that surfaced from the 2014 KLM- Policy Engagement. The participatory processes were implemented primarily through the ACPoR/KLM- Policy Engagement process and in the views of respondents have become a valuable medium of discussion. But there is little evidence that these mechanisms have led to the issues being included in national policy dialogue and the policymaking process, even though there are also cases where the projects in the context of their implementation contributed to influencing policy issues, for example, related to microenterprise development through RuMEPP.
- 265. The activities contributed to policy engagement, although of the four priority areas quoted above (paragraph 262), only one, contribution to devolution was mostly achieved and one, microenterprise promotion and microfinance partly achieved. Objectives related to land titling were overambitious in the light of subsequent performance of government agencies, NCIP and the Land Registry. Research was carried out on remuneration for environmental services but policy engagement has been less than expected, partly owing to protracted delays in start-up of INREMP.
- 266. A second set of objectives followed those in the COSOP as mentioned above, still in the section of "policy linkages". 'Underlying all these policy efforts is the need to facilitate the Government's continuing engagement in agricultural and rural sectors in the face of fiscal constraints that might otherwise force it to prioritize other sectors. To this end, efforts will address the possible consequences of:

 (i) restructuring and rationalizing of the Government; (ii) fiscal constraints leading to competition for limited government counterpart funding, thereby jeopardizing implementation of some rural sector projects; (iii) policy reversals by newly elected governments; and (iv) external shocks. To face these situations, a sufficient degree of flexibility will be built into the design of projects under the country programme. '156 There is no discussion of context to support this agenda, nor explanation or interpretation of what 'efforts' refers to or what 'degree of flexibility' actually means.
- 267. In March 2012, IFAD co-sponsored a policy forum with the Department of Agriculture on "Broad-based Strategies for Food Security and the Changing World Food Markets", to guide the government's food staples sufficiency policy towards a responsive food policy that accounts for the welfare of local food producers and consumers while addressing changes in the world food markets. A large number of senior government staff and representatives from multilateral and bilateral development agencies participated in the forum. In the COSOP MTR 2012 the forum was reported to have provided new analysis and policy options for the government.
- 268. **Policy engagement has successfully brought forward issues from project experience.** Despite the limited progress on issues identified in advance in the COSOP, other topics have been indicated in the IFAD's self-assessment as areas where policy engagement arising from practical project experience has been formative: 157

_

¹⁵⁶ Ibid para 44

¹⁵⁷ Reported in CSPE Self-Assessment on non-lending activities and the COSOP.

- Progress to improve national Government/LGU cost-sharing arrangements which unblocked constraints on rural infrastructure in CHARMP2 from a review commissioned by IFAD in 2011;
- Management of buffer stocks of rice seeds by the Department of Agriculture arising from experience initially with a Disbursement Voucher System under RaFPEP. The Department of Agriculture is reported at considering to replicate their rice seeds buffer stock to other crops;
- Creation of a 10-point policy agenda in support of family farming, subsequently adopted by the Department of Agriculture and DAR;
- · Effective cost recovery from IAs amortization;
- "Go Negosyo" support to micro-enterprise by DTI (arising from from RuMEPP);
- A model mechanism for supervision at community level that started as Community-based Operation & Maintenance Monitoring and Evaluation Teams in NMCIREMP and has been adapted as Barangay Participatory, Monitoring and Evaluation Teams in CHARMP2.
- 269. Furthermore, as a more recent example in relation to INREMP, IFAD has been working with ADB and the DENR to address implementation bottlenecks which include policy issues with implications beyond the project, such as safeguard procedures. The proactive role of IFAD in such problem-solving support is acknowledged also given that it is a minor cofinancier and officially not a supervising institution.
- 270. CSPE was able to confirm the validity of the issues listed here. With the exception of the family farming policy agenda, they are characterized as lessons and good practices arising from interventions. They provide potential leverage for IFAD to engage with the Government on the design and implementation of relevant rural and agricultural development initiatives. But they reflect largely tools and techniques evidence about activities rather than development results.
- 271. IFAD has not identified or promoted opportunities for wider or structured dialogue on sectoral issues, while there have been cases of project interventions and support providing entry points to broad policy issues. Senior officials in the Department of Agriculture and DAR welcome the circulation of lessons from project experience but do not see a role for IFAD to engage in policy dialogue at a more strategic level. On the other hand, some other informants believe that IFAD should engage more in policy discussions as befits the relationship between a small donor with a distinctive focus on poor and vulnerable people, with a middle income country. Opportunities for policy leverage that IFAD could take advantage of are limited, but they have improved by a long-term engagement with the agricultural sector and by the establishment of a country office. The CSPE considers that the achievements of the ACPoR and KLM-Policy Engagement have been enhanced by the support of the country office. But IFAD has not identified a channel or mechanism for wider dialogue on sectoral issues with government.
- 272. There is no regular national forum at which IFAD can introduce policyrelevant information from project experience. A rather wide ranging and diverse set of meetings take place involving government and donors each year. There is no fixed pattern of thematic or sector coordination meetings. The main channels for dialogue are:
 - Periodic meetings with donors hosted by NEDA, linked to discussion on portfolio performance, pipeline planning etc. The country programme officer based in Manila represents IFAD in those meetings and, for example, in the Joint Analytical Workshops. Most recently, at the occasion of the Philippines' participation in the conduct of the Global Partnership for Effective Development Cooperation 2nd Monitoring Round, data on IFAD assistance was submitted and incorporated.

- A Sustainable Rural Development Working Group (co-chaired by the Department of Agriculture and the German Technical Cooperation Agency) under the occasional 'Philippines Development Forum' (a successor to the Philippines Consultative Group) has met with declining frequency in recent years; four times in 2013; twice in 2013; and once in 2015. There is a testimony that IFAD was a regular and active participant in the working group including on the discussion on upland and land governance, but the 2013-2015 progress report on the working group¹⁵⁸ noted the diminishing participation of ADB, European Union and IFAD for the year 2014. The PDF met in 2014 for a special session on the Bangsamoro; the previous formal meeting was in 2013 in Davao City. The last published record of a meeting of the SRDWG is 2009. IFAD did not attend.
- Among development partners IFAD is a member of the UN Country Team and the country programme officer attends when time is available. There is a UN Mindanao working group, which the country programme officer does not attend. According to FAO an informal meeting of donors about Mindanao takes place from time to time.
- Among the Rome-based agencies, FAO and World Food Programme have a joint lead in a United Nations Agriculture and Food Security Cluster meeting in which IFAD does not participate.
- 273. The absence of a regular sector meeting is significant as it places greater emphasis on events that IFAD can directly manage such as ACPoR and KLM, and on the opportunities for the country programme officer (based in Manila) or country programme manager to interact directly with senior decision-makers and influential entities.
- 274. **Assessment summary.** The original objectives for policy dialogue set by IFAD were overambitious, both in terms of the scope and envisaged approach and process, and relied too much on the expectation that issues emerging from the ACPoR and KLM would be channelled into a higher level dialogue. In the absence of a regular national forum, IFAD needed to create opportunities. The only example of that was the 2012 policy forum on food security. Without a routine mechanism, the policy linkage objectives in the COSOP were unrealistic. The programme has successfully brought forward lessons from implementation experience, which the knowledge management process was effective at disseminating. They were useful but largely reflect tools and techniques. The performance is assessed as moderately satisfactory (4).

C. Partnership-building

- 275. Working in partnerships is featured prominently in the COSOP as an element of IFAD's comparative advantage and as a specific objective. The concept is used loosely to describe any entity that IFAD works or shares knowledge with. As an international financial institution with relatively small resources, leverage through other organizations is a logical strategy and the COSOP makes appropriate proposals for continuing relationships with government, multilateral and bilateral development partners and civil society organizations. The Philippines has recorded the highest average score of 5.5 in the 2014 Client Survey for country ownership, alignment and harmonization. This continues a rising trend since 2010.
- 276. **Extensive partnerships exist with government.** A wide range of partnerships has been pursued, corresponding to specific objectives in the portfolio. With Government the country programme has established partnerships with a large number of implementing partners based on its analysis that the poverty reduction challenge in the country required a combined effort of a range of Government agencies. The projects have tended to work through LGUs and strengthen the

65

_

¹⁵⁸ 2013-2015 Progress Report: Philippine Development Forum - Working Group on Sustainable Rural Development.
¹⁵⁹ Client Survey 2014, report by IFAD.

collaboration between many Government line departments in support of the National Convergence Initiative. NMCIREMP, CHARMP2 and RaFPEP enhanced the collaboration between DAR, the Department of Agriculture, NCIP, DENR, Agricultural Training Institute and the provincial and local Governments. RuMEPP enhanced the collaboration between the Small Business Corporation and DTI. In addition to the agencies involved in implementation, supervision and follow-up missions for the ongoing projects are conducted in partnership with NEDA, which provides its M&E staff as mission members. ¹⁶⁰

- 277. Partnerships with civil society organizations have been generally good in particular through grants, ACPoR and KLM-Policy Engagement. A regional grant to support farmers' organizations in the region has been led from the Philippines (i.e. Asian Farmers' Alliance). Five of the nine KLM events held since 2008 have had non-governmental organizations partners as the secretariat or joint secretariat. The KLM platform created by IFAD enabled a consortium of farmer organizations and other civil society organizations promote a policy agenda to the Government for the International Year of Family Farming.
- 278. Collaboration with international agricultural research institutions has been largely positive and brought benefits to the portfolio performance. Three of the nine examples of innovations (discussed in section III.B.) were developed over several phases of grant support to CGIAR institutions with programmes in the Philippines (namely, International Potato Centre, IRRI and International Crops Research Institute for the Semi-Arid Tropics). Those same teams have become active participants in the annual ACPoR and KLM meetings and hosted the ACPoR in 2012. In-country presence of these institutions (for IRRI, the country hosts the headquarters) are likely to be the main factor for successful collaboration.
- 279. **Donor partnership development has been less than planned in the COSOP.**Partnership with donors was identified in the COSOP in connection with cofinancing and leveraging of additional resources. Plans were set to work with ADB under COSOP strategic objective 1 (SO1), for CHARMP2 and INREMP; the German Technical Cooperation Agency, the United States Agency for International Development and the Canadian International Development Agency for agribusiness support services to medium, small and micro enterprises under Strategic Objective 2; and UNDP and FAO, especially on fisheries and other natural resource management activities under Strategic Objective 3. There were also ideas to try and develop partnerships with Japan International Cooperation Agency and World Food Programme.
- 280. Of these items: IFAD is co-funding with ADB (as well as the Global Environmental Facility and the Climate Change Fund of ADB) on INREMP but at the time of the CSPE evaluation was still at an initial stage; there were no collaborations with the German Technical Cooperation Agency, the United States Agency for International Development and the Canadian International Development Agency under Strategic Objective 2; there are no practical collaborations with UNDP or FAO and FishCORAL has in effect not started implementation. No new initiatives have been developed with Japan International Cooperation Agency or World Food Programme.
- 281. **Partnerships with the private sector have not materialized.** Despite the promotion of value chain development, interaction with the private sector has been limited to a few examples under CHARMP2. These have potential to improve marketing but are highly localized and interaction has not developed beyond specific project activities. Opportunities for partnerships with the private sector players have not been pursued in a strategic manner, while CONVERGE design envisages such partnerships.
- 282. **Assessment.** Woking in partnership is a core element in IFAD's approach and expectations were set high in the COSOP. The programme has worked widely and

-

¹⁶⁰ COSOP MTR Report, para 118.

extensively with the Government but has not been able to forge and develop relationships with other development partners. This is evident in the limited involvement of other partners in the ACPoR or KLM processes. There is a danger such isolated working will reduce opportunities for cross-fertilization of ideas and experience. The intentions were very relevant but implementation has not been so effective and the assessment is moderately satisfactory (4).

D. Grants

283. Since 2007, IFAD has financed 27 grants covering the Philippines with a value of US\$28.66 million since 2007. Of these, two were grants directly cofinancing loans; ¹⁶¹ six were country specific grants of which five averaged US\$250,000 plus one grant for rehabilitation after typhoon Haiyan for US\$4 million; and 19 global or regional grants which cover multiple countries including the Philippines. Of the 19, six appear as two phases and five were closely associated with loan projects. See annex V for a complete list. Three country specific grants and three regional grants have been reviewed in more detail (table 17).

Table 17 List of six grants reviewed in detail

Name	Grant (period)	Objectives	Linkages
Regional grants			
Enabling Poor Rice Farmers to Improve Livelihoods and Overcome Poverty in South and Southeast Asia through the Consortium for Unfavourable Rice Environments (CURE 1&2)	US\$1.5 m (2009-14) US\$1 m (2014-18)	Enable farmers in unfavourable rice environments, including IFAD-supported investment projects, to access rice technologies that sustainably improve productivity	CHARMP2 through an Heirloom Rice project in partnership with the Department of Agriculture-PhiIRICE.
Root and Tuber Crops Research and Development Programme for Food Security in Asia and Pacific Region (FoodStart; FoodStart+)	US\$1.45 m (2011-15) US\$0.2 m (2015-)	To promote the role of root and tuber crops (RTC) in the farming systems of the Asia-Pacific region in building a more diverse and robust regional food system in the face of possible shocks and climate change.	RTC in CHARMP2, plus advice and training on value chain development. RTC support to FishCORAL.
Programme on Rewards for Use of and Shared Investment in Propoor Environmental Services (RUPES I & II)	US\$1.4 m (2003-06) US\$1.5 m (2008-13)	To develop new mechanisms for enhanced livelihood and resource security of poor upland communities in Asia through recognizing and rewarding the upland poor for environmental services.	Case study at Bakun watershed, Benguet Province, CAR under CHARMP2. Support to design of INREMP.
Country specific grants			
Results-based Monitoring and Evaluation for NEDA	US\$0.2 m (2010-13)	Strengthen capacities of selected government officials involved with project implementation, monitoring and evaluation (M&E) and reporting of results or outcomes of national development programs.	TA fits with IFAD and Government Memorandum of Understanding, signed in 2008 for the conduct of joint supervisions and implementation support missions.
Rapid Response to Post Typhoon Haiyan Agriculture Rehabilitation Programme (HARP)	US\$4 m (2014-16)	To enable rice based smallholder farmers affected by Typhoon Haiyan in regions VI and VIII to jump start resumption of rice production in the cropping season of Apr-June 2014 and restore their livelihoods, by provision of goodquality seeds and fertilizer.	The grant was claimed to fit with IFAD Policy on Crisis Prevention and Recovery and IFAD Guidelines for Disaster Early Recovery.
Scaling up initiatives in Mobilizing Migrant Resources towards Agriculture Development In the Philippines	US\$0.5 m (2014-16)	To increase savings and investments of Overseas Filipino Workers originating from pilot provinces in agri-based social enterprises that would create jobs and economic opportunities.	Supportive of national policy on remittances.

^{*} Originally funded by a Financing Facility for Remittances - FFR Window 3 for \$250,000.

284. The six grants have interesting characteristics related to IFAD's country programme. Of the three regional grants, none were planned as part of the country strategy but all bring a strong link to the country programme albeit in different

¹⁶¹ In addition, RaSSFIP received a European Union grant of \$13.14 million which was channeled through IFAD.

- ways. The country specific grants illustrate ways in which IFAD has tried to respond to national issues.
- 285. Opportunistic linkages were developed between two of the three regional grants and the loan projects, arising from interaction at ACPoR and KLM meetings. Both the CURE and FoodStart grants had an unexpectedly greater influence on projects, primarily CHARMP2. CURE helped CHARMP2 develop a strategy and technical support to Heirloom Rice, which was promoted as an income generating activity. The FoodStart team helped CHARMP2 build capacity and practical intervention models for value chain analysis and support at a time when the project was struggling to implement the approach.
- 286. RUPES I and II were directly relevant to NRM objectives and overlapped with the closing years of CHARM1. An action research case study in seven barangay of Bakun Municipality, where the first CADT was issued in the Cordillera, looked at ways to change the relationship of local communities with hydropower generating companies through recognition of the community role in stewardship of the environment and natural resources. The grant closed before a final agreement could be reached, but the findings helped inform the design of the INREMP project and the RUPES team was involved in drafting the Philippine Climate Change Act of 2008 and conducting a final review of the Sustainable Forest Management Act in 2008. The team also contributed to drafting the Executive Order on Rewards for Environmental Services with the National Rewards for Environmental Services Technical Working Group, which solicited viable policy options for Rewards for Environmental Services, such as a DENR's Administrative Order or Joint Orders of the different government offices. The full potential for linkage with INREMP was not realized owing to the delayed implementation of the project. A third phase of grant with a different name, "SmartTreeInvest" is currently under implementation and is still linked to INREMP.
- 287. The country-specific grants illustrate both positive outcomes with good linkage with the country programme, and little direct linkage with the country programme. The small grant to NEDA was directly linked to a capacity-building objective of the Memorandum of Understanding between IFAD and the Philippines when IFAD took on the role of direct supervision. Implementation was slow to start and better at targeting NEDA and regional and local implementation agencies than the intended government financial institutions. ¹⁶² The capacity-building did contribute to the emergence of a new national results-based M&E system developed between NEDA and the Department of Budget Management.
- 288. The small grant to Atikha to provide financial literacy training to migrants (originally in Italy, then extended to UAE, Qatar and Singapore) followed by support for investment in agriculture in the Philippines has no direct link to the loan portfolio, but targets a key financial resource for the country (estimated at 10 per cent of GDP in 2014). The difficulty in linking with the loan portfolio is perhaps not surprising and is understandable given that the starting points of the grant is migrants and where the remittances are generated, rather than who the recipients of remittances are and where they are located in the Philippines.
- 289. The country-specific grant modality was not efficient to provide short-term and emergency response. The HARP grant was intended to provide a jump start to revive small holder rice production through the distribution of seeds and fertilizer in the recovery phase after Typhoon Haiyan. The project worked through farmers' organizations without any reference to their poverty or vulnerability.
- 290. Most of the seeds were not distributed until the third or fourth cropping after the typhoon and over 80 per cent of the fertilizer came even later, not simultaneously. Delays arose from a combination of slow procurement and disruption to

68

¹⁶² Grant supervision mission report (July 2012). According to the design, by "government financial institutions" included SBC and the Land Bank of the Philippines.

- government services following the typhoon, even though the project did eventually reach the full target of beneficiaries. One positive linkage is that initial seed supplies came from buffer stocks managed by the Department of Agriculture that were developed following the experience of piloting in RaFPEP/IRPEP.
- 291. The grant was designed in response to a call for support following the typhoon and approved by the Board through correspondence. The CSPE team was not able to find the record of internal review of the proposal. Indeed, there is no evidence that the grant proposal was reviewed critically in terms of the fit with the IFAD policy framework, IFAD's comparative advantage or delivery capacity through proposed implementation arrangements. The document submitted to the Executive Board argued that this grant was in line with one of the key outputs of the IFAD policy on grant financing, since it would strengthen the capacity of the Government of the Philippines to deliver services to the rural poor: a debatable justification.
- 292. The PCR indicated that one of the main lessons is that IFAD's grant instrument with current implementation modalities is inefficient to be used as a short-term and emergency response tool. The 2011 Guidelines for Disaster Early Recovery include the principal that synergies with other agencies and specialized (relief) organizations should be maximized and duplication of efforts avoided. In parallel with IFAD, FAO implemented multiple projects worth about \$40 million mobilized from 14 donors, and the question must be asked whether IFAD's funding would have been more effective routed through a partner, Rome-based agency?

E. Overall assessment

293. Reflecting on the four areas of enquiry set out for the CSPE (paragraph 243), the assessment is that: (i) the loan programme has been effective in some cases in supporting dialogue and discussion on the policy issues that affect the IFAD target group; (ii) there are positive examples of complementary grants generating useful findings to help improve implementation; (iii) the flow of information through knowledge management has mainly been disseminated and taken up by close associates on IFAD projects but has had very little influence on a wider audience; and (iv) the experience gained in IFAD-financed projects has only influenced governments' policies and programmes in relatively small-scale and isolated ways. A contributing factor on the last point has been the inability to develop a platform from which to engage with senior decision-makers in the same way as has been achieved at an operational level. The IFAD country office has enabled exchange at an operational level but lacks the human and financial resources to initiate influence at a higher level. On balance, the overall assessment of non-lending activities is rated as moderately satisfactory (4)

Table 18
Assessment of non-lending activities

•		
Non-lending activities	Rating	
Knowledge management	5	
Policy dialogue	4	
Partnership-building	4	
Overall	4	

_

¹⁶³ HARP Project Completion Report.

¹⁶⁴ EB 2011/102/R.29 para 30.

Key points

- Knowledge management was well set out as an integrated part of the country
 programme, and platforms such as ACPoR, KLM- Policy Engagement and the IFAD
 Philippines Gender Network have effectively contributed to experience sharing and
 cross fertilization. There have been cases of good linkages between the loan and
 grant financed projects, with the latter contributing to improving the effectiveness of
 the performance of the former.
- The original objectives for policy dialogue were overambitious and relied too much on the expectation that issues emerging from the ACPoR and KLM would be channelled into a higher level dialogue.
- Partnerships with government agencies and civil society organizations have been extensive and generally good, but collaboration and partnerships with other development partnerships or the private sector is less.

V. Performance of partners

A. IFAD

- 294. One of the key features of the IFAD-Philippines partnerships has been attention and visible efforts on non-lending activities. The areas of strong performance include knowledge management, as well as the way the loan-financed projects and non-lending activities such as ACPoR and KLM, as well as some grant financed projects fostered communication and collaboration between various government agencies, LGUs, civil society organizations, international research institutions (CGIAR grant recipients) around key rural development issues and challenges.
- 295. Of course, non-lending activities are pursued by collaboration and partnerships between IFAD and the Government, but IFAD can be given credit for actively promoting communication and networking, facilitating the organization of fora and platforms where exchange can take place, and closely working with various partners. In particular, the role of the country office and particularly that of country programme officer has been instrumental in planning and implementing these activities. This is well recognized by the CSPE team, as well as by the Government and other partners.
- 296. **IFAD effectively took up the responsibilities for direct supervision.** With respect to the projects covered in this evaluation, except for the first period of NMCIREMP which had initially been supervised by a cooperating institution (UNOPS), and INREMP which is supervised by ADB, IFAD performed direct supervision, regularly fielded supervision missions, usually once a year and sometimes twice, with a number of specialists. In fact, this contrasts with the assessment by evaluations on IFAD performance in earlier projects (not covered in this evaluation), which were critical on lack of its presence and inputs after the project approval. ¹⁶⁵ In the case of NMCIREMP, the PPA assessed that IFAD's direct supervision was more responsive to project needs, even though some delays in loan fund disbursements were experienced at the time of hand-over from UNOPS to IFAD. The review of the records of supervision missions shows that the country programme officer participated in almost all supervision missions and about half of them he led. The country programme officer also conducted follow-up visits between supervision missions as necessary.
- 297. IFAD has decisively enhanced in-country presence by establishing its country office and in particular, it has enhanced implementation support to the lending portfolio, as well as collaboration with various partners, although the partnership-building with other development partners was somewhat limited compared to those with government agencies and other project (loans and grant) partners. In connection with INREMP, despite being a small cofinancier of the project against ADB financing US\$100 million, joint efforts and follow-up between ADB and IFAD to address implementation issues have been much appreciated by ADB.
- 298. On the other side, there are also a number of areas where IFAD could have performed better. First, the COSOP document was not a coherent and strategic document that served to guide the country programme (see the analysis provided in section VI.A.). The COSOP development process was also protracted over 4-5 years (see also paragraph 341). This did not hold up the processing of new

_

¹⁶⁵ The completion evaluation for the Cordillera Highlands Agricultural Resource Management Project (IFAD 2007) rated IFAD performance as moderately unsatisfactory (3). The interim evaluation for the Rural Micro-enterprise Finance Project (IFAD 2003) commented as follows: "after project approval, the role of IFAD in the project weakened considerably. No IFAD officer or consultant participated in ADB reviews and wrap-up missions in 1998, 2000 and 2001".

- projects, but it did mean there was a period when it was not clear what should serve as a strategic framework guiding the country programme. 166
- 299. Second, in some cases, there were shortcomings in project designs, for example, not fully supported by good quality contextual and institutional analysis and/or under-designed (e.g. RuMEPP, CHARMP2 for rural/micro finance). Project designs are joint efforts between IFAD and the Government, but with global experience on issues related to rural development and poverty reduction, IFAD could have provided more inputs and advice in the process of project design (and subsequent process of supervision and implementation support).
- 300. Third, support for setting up and operationalizing M&E systems in projects from the beginning (design stage) and throughout the project implementation periods could have received more attention. The IFAD corporate framework, "Results and Impact Management System" (RIMS) for "measuring and reporting on the results and impact of IFAD-supported country programmes" introduced common indicators at different levels of results and a common methodology for assessing impact.

 According to the IFAD county team, these requirements associated with RIMS were not necessarily helpful and have complicated the M&E-related efforts by project teams.
- 301. It is recognized that M&E is an area of challenge in many country programmes and projects, not specific to the Philippines. In the Philippines, there may be even more opportunities to support the efforts in this area, given the increasing and strong interest of the national government in M&E¹⁶⁷ and government staff with good capacity. In this regard, it is worthwhile noting that IFAD provided a small grant to NEDA for strengthening M&E capacity for selected government agencies (table 17, paragraph 287). Furthermore, it is also important to pay attention to supporting M&E capacity at field level, for example, by LGUs, people's organizations and local communities.
- 302. Lastly, the relevance and adequacy of IFAD's support to help the Government respond to emergency situations (RaFPEP at the time of the food crisis in 2008 and HARP following the typhoon Haiyan) is questionable (see also box 1, paragraphs 107-108, 129, 289-292). Both of them were simply about distributing agricultural inputs although with different implementation modalities: in RaFPEP-RaSSFiP, the National Food Authority was responsible, whereas for HARP it was the Department of Agriculture. These projects were both processed quickly for approval as "emergency responses", but faced procurement challenges and implementation delays necessitating extensions of the implementation periods. While speedy processing by IFAD (and the Government) can certainly be positive in terms of its responsiveness to emerging situation, it is not clear how challenges with public procurement process/system experienced in earlier RaFPEP-RaSSFiP were expected to be addressed in HARP which came later (in 2013). Largely short-term nature of these projects (also with minimal linkage between two sub-projects of RaFPEP) was not in line with the corporate guidelines and strategies.
- 303. Taking into consideration good progress and achievements in non-lending activities, in particular knowledge management and facilitating grants-loans linkage and direct supervision, but at the same time, some important shortcomings, IFAD's performance is rated as moderately satisfactory (4).

B. Government

_

304. Performance of and collaboration by and among the Government agencies has been generally good. The number of government agencies that have been involved in the country programme is very high (see also table 13), and in

¹⁶⁶ In fact, three projects (RuMEPP, CHARMP2 and RaFPEP) were approved after the consultation began in 2004 and before it was eventually approved in 2009. Of these, RuMEPP and RaFPEP have no mention of linkage with the country strategy; CHARMP2 approved in 2008 has a nominal reference to "COSOP", presumably the one from 1999. ¹⁶⁷ NEDA and the Department of Budget Management Joint Memorandum Circular 2015-01 (15 July 2015): *National Evaluation Policy Framework of the Philippines*.

addition, there are LGUs. Furthermore, oversight agencies are also important partners in project processing, implementation and monitoring, and the collaboration with them has been reported as good. One may expect challenges and complexity in working with such high number of government agencies, but this does not seem to have presented a major problem in the Philippines, even if there were some instances where supervision missions pointed the need for better coordination by involved agencies (e.g. DTI and the Small Business Corporation in RuMEPP). The involved agencies are generally found to have been highly collaborative and amenable to recommendations. But there were also issues: the project records and the CSPE interviews indicated challenges in working with NCIP – not only in relation to IFAD-financed projects but in general. This has affected the implementation of activities related to ADSDPPs and CADTs.

- 305. **NEDA's participation in practically all supervision missions is found to be a good practice and indicates strong ownership by the Government.** In most, if not all, cases, NEDA staff (often two members, and mainly from its M&E section) take on specific responsibilities in the team, such as M&E, institutional issues and procurement. It is noteworthy that IFAD and NEDA signed a general memorandum of understanding on 12 March 2008 to promote collaboration in areas such as policy dialogue, knowledge sharing and learning events, supervision and implementation support and M&E.
- 306. The average project status report rating on project management has generally been comparable to the average APR regional scores (annex XI). The country average was brought down in 2012 and 2013 by the "unsatisfactory" rating for CHARMP2 the only project that was rated as "unsatisfactory" for this indicator since 2011. However, this was followed by improvement with the rating "moderately satisfactory" in 2014 and "satisfactory" in 2015. The average score on the M&E performance has also been very close to the regional average, most projects in most years rated as "moderately satisfactory". This, however, may have been overrating, in light of the challenges by the CSPE in finding reliable set of data.
- 307. **The availability of counterpart funding has also been generally good**, including "highly satisfactory" ratings in some years for RuMEPP (due to high cofinancing by DTI and the Small Business Corporation) and CHARMP2 after having received the rating of "highly unsatisfactory" in one year (2013). For CHARMP2, the challenge faced was mostly in relation to counterpart funding by LGUs for rural infrastructure sub-projects in early years (see also paragraphs 142 and 150), but there were also reports of delays in releasing the funds by the project to match the counterpart funding ¹⁶⁹ or underreporting of counterpart funding by LGUs and beneficiaries as these were not recorded properly.
- 308. The available data indicate moderate to reasonable performance of the fiduciary aspects overall. The project status report scores on the quality of financial management have been generally higher than the APR average score. Although no project had been rated lower than 3, the latest project status report for INREMP provided 3 for this criteria and brought down the average for the country portfolio. Quality and timeliness of audit, procurement and compliance with loan covenants are among the indicators where the performance has fluctuated. The average score on quality and timeliness of audit was the lowest at 3 in 2012 and significantly lower than the regional average, but this has improved. One project (RaFPEP) has been consistently rated at 3 for this indicator: delays in the submission of audit reports seem to be one of the recurring issues. All audits for investment projects in the Philippines are conducted by the government/national

-

¹⁶⁸ In the 2014-2015 portfolio review report of the IFAD Asia and the Pacifid Division, it was noted that the country programme strengthened partnership with oversight agencies (NEDA, Department of Finance, Department of Budget Management and the Office of the President) in the government review and approval process of CONVERGE and FishCORAI

¹⁶⁹ CHARMP2 supervision mission report, February 2014.

audit institution (Commission on Audit), and their performance has been rated mostly 5 or 4 for three selected projects in the past 3-4 years. The ratings on compliance with procurement guidelines and loan covenants have fluctuated, affected by a rating of 3 for one project in both cases, but overall close to the APR regional average and mostly rated at 4. Delays in procurement affecting the pace of implementation have been one of the issues.

- 309. The key challenge met in the country programme was lengthy review processes by the Investment Coordination Committee¹⁷¹ for new project proposals. Scrutiny and careful review process are in principle positive, but according to the testimonies obtained from interviews, these processes became lengthier in recent years and this has been a challenge most, if not all, development partners have experienced. For example, it has not been rare to see the lag of 3-5 years from the concept development to approval. In fact, with specific reference to the IFAD country programme, these delays are one of the principal factors for little implementation results and achievements under three pipeline projects proposed in the 2009 COSOP.
- 310. On balance, the performance of the Government is rated satisfactory (5). The significance of the issue of delays is well noted and so are some other issues, but all in all, support and the performance in other areas have been very good and the Government has proved to be a valuable partner.

Key points

- IFAD has been particularly strong with regard to actively supporting non-lending
 activities, networking with government agencies and project partners and direct
 supervision and implementation support, and the IFAD country office and the role of
 country programme officer have been instrumental. However, there were a number
 of important shortcomings, including the failure to develop a coherent and useful
 strategic guidance for the country programme (COSOP), some design weaknesses,
 inadequate attention to supporting project M&E, and questions on its response to
 emergency situation.
- A diverse range of government agencies and LGUs has been involved in the country programme and they have mostly proved to be valuable partners. NEDA's participation in all supervision missions is an exemplary practice indicating strong ownership by the Government. The key challenge in the country programme has been lengthy review process for new project proposals.

.

¹⁷⁰ IFAD records.

¹⁷¹ The Investment Coordination Committee consists of the Secretary of Finance, as chair, the NEDA Director-General, as co-chairperson, secretaries of some government departments, and the Governor of the Central Bank.

VI. Synthesis of the country strategy and programme performance

311. This section will synthesizes the assessments on the lending portfolio, non-lending activities and performance of partners in the previous sections and provide consolidated overall assessment of the country strategy and programme. The assessment will be presented in relation to relevance and effectiveness.

A. Relevance

The strategy

- 312. **There is no clear articulation of a strategy for the country programme in the 2009 COSOP.** Following the 2006 Results-based COSOP Guidelines, the programme puts forward strategic objectives framed around the lending portfolio and describes implementation modalities involving participation, targeting, partnerships, knowledge management, policy dialogue and cross-cutting issues; but does not explain how they fit together in a strategy. Such strategy as there was is implicit in the description of these elements. For the purposes of the CSPE a theory of change was developed and that creates the following retrofitted strategy.
- 313. The *implicit* theory of change in the COSOP is that 'direct investment in loan-financed projects in partnership with the Government, supported by some selected regional grants would deliver innovative programmes targeted at different target groups in poor rural communities. Structured annual programmes of knowledge management and joint programme reviews would provide substantive material for policy dialogue, with the aim of successful investments being scaled up by the Government and/or development partners. It is a knowledge-driven partnership strategy with a discrete set of independent investments.' Nowhere is this clearly stated in the document and as a result, neither the strategic objectives nor the performance indicators draw attention to the added value of the strategy over and above project objectives. Yet the implicit strategy was coherent and fits well with IFAD's strategic frameworks.

Policy and strategy alignment

- 314. The country programme strategy has operated under two sets of policy and strategic frameworks. Firstly, the Philippines Medium-Term Development Plan 2006-10 and Philippines Development Plan (PDP) 2011-16. Secondly, IFAD's Strategic Frameworks 2007-10 and 2011-15. The programme was a good fit with both sets of national development plans. The loan projects and IFAD's implementation modalities taken together provide support to all three goals of the 2011-16 PDP: Goal 1 Food Security Improved and Incomes Increased; Goal 2 Sector Resilience to Climate Change Risks Increased; Goal 3 Policy Environment and Governance Enhanced.
- 315. The intervention strategies under the PDP have a direct bearing on IFAD's support to the rural sector, *inter alia*, by tackling productivity and incomes of households and enterprises in the rural sector; increasing investments and employment across the value chain; transforming agrarian reform beneficiaries into viable entrepreneurs; explicit attention to marginalized groups including "farmers and landless rural workers; artisanal fisher folk; urban poor; indigenous people; workers in the informal sector; migrant workers; women; children; youth; senior citizens; and persons with disabilities"; support to the issuance of certificate of ancestral domain titles for indigenous peoples; and increasing the resilience of agriculture communities through the development of climate change-sensitive technologies, and systems. The areas of support reflected in the COSOP have the potential to contribute to diversification of incomes and livelihoods for the rural poor engaged in agriculture and fisheries. Livelihoods diversification has also been pointed out as one of the strategies for rural poverty reduction in broader terms.

316. IFAD's operational outcomes in the 2007-10 Strategic Framework mirror the three goals of PDP, pursuing increased incomes and enhanced food security for the immediate target group of IFAD-supported projects, providing a basis for evidence-based institutional and policy reform; and strengthened in-country capacities for rural poverty reduction. In fact, the Philippines programme included ways of working that pre-date the new thematic focus and principles of engagement that appear in IFAD's 2011-15 framework, especially through integration of poor rural people within value chains and promoting gender equality and women's empowerment. So in some respects the programme was in advance of IFAD's emerging policy environment.

Strategic objectives

- 317. Given the good fit with both national and IFAD strategies it is interesting that the three strategic objectives of the COSOP are so limited in scope, for example, combining a thematic focus (e.g. value chains, agribusiness for Strategic Objective 2) and geographic focus (e.g. "particularly in the Visayas and Mindanao" for Strategic Objective 2). See table 5 for the full presentation of Strategic Objectives. Indeed, these are closely matched to the then current and pipeline loan projects: Strategic Objective 1 to CHARMP2 and INREMP; Strategic Objective 2 to RuMEPP and CONVERGE; and Strategic Objective 3 to FishCORAL.
- 318. The structure of these objectives is unusual among IFAD programmes. Other contemporary COSOPs in the Asia and Pacific region¹⁷² have strategic objectives structured around principles or themes such as access to resources and services, or empowerment and capacity-building. The Strategic Objectives in the Philippines COSOP are narrowly aligned both to targeted geographical areas and to the specific sub-sector or intervention model of individual projects. As a result, judged from the perspective of the strategic objectives and their indicators, there is no added value over and above individual loans (in other words, no programme dimension) and where implementation has been severely delayed as in the case of project FishCORAL, which aligns uniquely with Strategic Objective 3, no progress has been made towards the strategic objective.

Coherence

- 319. Two pipeline projects were designed out of direct experience in the portfolio: INREMP, building on watershed development experience from CHARM1 (and lessons from grants support to ICRAF); CONVERGE building on NMCIREMP with geographical emphasis in Mindanao and the Visayas. FishCORAL was acknowledged to be a sectoral departure for IFAD but would target very poor communities and was to be preceded by a pilot grant to be implemented between 2011 and 2013, before the main project was designed.¹⁷³
- 320. Into this framework was introduced implementation of RaFPEP, approved in 2008 the year before the COSOP as a rapid response to the food price crisis of 2007 and 2008. The fit or linkage with the COSOP is not obvious. The RaFPEP appraisal document does not make references to the COSOP, presumably because the bulk of the planning for the COSOP had been done before RaFPEP emerged as a rapid response. The RaFPEP-IRPEP activities were taken into account after the MTR by a slight rewording of the second strategic objective in the COSOP. 174
- 321. The most coherent elements of the strategy were the intended targeting of the rural poor in the 20 poorest provinces and the mainstreaming of value

¹⁷² The CSPE reviewed COSOPs in Pakistan 2009; India 2011; China 2011; Bangladesh 2012; Vietnam 2012; Nepal 2013; Myanmar 2014.

¹⁷³ This pilot grant was never processed and did not materialize owing to lack of interest by the Bureau of Fisheries and Aquatic Resources.

^{174'}Strategic objective (SO) 2 at MTR was "the entrepreneurial poor in selected rural areas, particularly in the Visayas, and northern and western, southern and eastern, and central Mindanao, have improved access to markets and rural financial and <u>other services (seeds and irrigation)</u> to improve the value chains of agribusiness systems benefiting poor farmers, fisher folk, marginalized groups, women and rural entrepreneurs. The wording "other services (seeds and irrigation)" was not in the COSOP but appears in the results framework presented in the COSOP MTR report, presumably to better retrofit RaFPEP in the COSOP.

chain development as a modality. This fits with both IFAD and the Government policies. In other respects there is little to associate the projects. From a strategic point of view there was an interesting element in the association between a few regional grants and the loan projects, but the grants are not discussed in the COSOP. According to APR/IFAD, ¹⁷⁵ diversification of partnerships with multiple agencies and support in various sub-sectors was deliberate, in pursuit of rural development solutions to address the needs of different target groups and that therefore, "interlinkage of operations" would be contrary to the IFAD strategy in the Philippines. This argument may be inconsistent with the 2006 Results-Based COSOP guidelines which emphasized a shift to "coherent country programmes, comprised of mutually reinforcing instruments and activities that support a limited number of key strategic objectives" and the synergy between delivery instruments. In fact, relatively weak coherence and synergy among the projects as well as nonlending activities suggests that it would be harder to develop convincing evidence about lessons from implementation to contribute to policy dialogue.

Targeting

- 322. Presentation of targeting in the 2009 COSOP is confused in the text and the intended approach was not followed in all projects. The programme was to focus on the 20 poorest provinces 'as defined by the Government in any given year' (suggesting a broad and changeable geographic focus), with appropriate diagnostic tools and techniques (e.g. participatory wealth ranking) used to target those segments of poor and food insecure people in these areas that are also able to take advantage of the opportunities to be offered.
- 323. Inspection of the outturn of projects and province concentration reveals mixed findings on geographical poverty targeting. Taking the 20 provinces with highest poverty rates in 2009, 14 of the 20 provinces have received activities from projects under implementation (see annex IX), but a large proportion of these were through RuMEPP only, which mainly involved self-targeting of active and potential entrepreneurs. Taking NMCIREMP, CHARMP2 and RaFPEP/IRPEP, the coverage was 8 of the 20 provinces, much less than indicated in the COSOP. Part of the problem lies in the protracted delays to INREMP, CONVERGE and FishCORAL which themselves were to cover 14 of the 20. The intention in the COSOP pipeline description for INREMP to focus on the 20 poorest provinces never passed design stage, with only 9 provinces targeted and of these only 4 were in the poorest 20 in 2009. The oft-repeated claim that the programme would focus on the 20 poorest provinces is in fact misleading.
- 324. Setting aside the discussion on comparison between actual record and the geographical targeting indicated in the COSOP, a more fundamental issue is that the intention of "working in the poorest provinces" is in fact both impractical and problematical. Published data from the National Statistical Coordination Board¹⁷⁶ show that measurement of poverty is subject to a high degree of statistical error; hence estimates of provincial poverty rates have wide confidence intervals. Over three years 2006, 2009 and 2012, only 7 provinces were consistently in the 'bottom poorest cluster' of 16 provinces. Thus the claim in the COSOP to work with the '20 poorest provinces in any given year' is impractical as the ranking of provinces in the list changes so much.
- 325. Targeting projects towards poorer provinces could be one of the practical ways of directing the broad thrust of operations. But more attention would have been required to diagnostics of poverty situation when proposing strategic directions in the COSOP and designing activities and approaches to increase the likelihoods that they reach the intended beneficiaries, also in line with IFAD's policy on targeting. 177

¹⁷⁷ 2006 IFAD Policy on Targeting (EB 2006/88/R.2/Rev.1).

¹⁷⁵ APR comments on the draft CSPE approach paper and the draft CSPE report.

¹⁷⁶ 2012 Full Year Poverty Statistics, National Statistical Coordination Board.

- 326. Both CHARMP2 and NMCIREMP approached diagnostic work by selecting poor municipalities within poor provinces, reviewing poverty level and municipality classification, working mainly with Classes 4, 5 and 6, meaning those with the lowest capacity. In both projects, some type of participatory planning was used to develop implementation plans for project activities. In neither project were tools such as wealth ranking used to identify the poorer households. Whilst this might not have had a bearing on project activities it is relevant for being able to assess impact on the target group of different poverty profiles, as well as income and food security, a point developed further below. It is also noted that the comparison of project status report scores across APR shows that the Philippines scored at or below average for food security in three of the past five years (annex XI).
- 327. Respondents interviewed for the CSPE have argued that IFAD's focus on the poor and vulnerable is a distinctive feature and distinguishes IFAD from other development partners. Yet that targeting was relatively underdeveloped in the Philippines. The targeting also failed to bring continuity of support for communities in post-conflict fragile situations, especially in Northern Mindanao, where IFAD had been an influential presence in previous interventions. In fact, CONVERGE would have contributed to these vulnerable populations had it not been so delayed.
- 328. In fact, the COSOP does not really reflect on how IFAD may integrate or address the issues of conflict or post-conflict tensions, even in Mindanao, despite political instability and civil conflict being identified as reasons for slow and weak project performance later in the document. The 2009 COSOP claims (paragraph 35) its comparative advantage including "conflict prevention and peace-building through re-settlement of ex-combatants" but there is no examination of these issues anywhere in the document, except for references to work by other development partners. 178
- 329. **Assessment summary.** The overall direction of the country programme responded well to both national plans and IFAD's strategic frameworks. There is some clear continuity from previous loan projects. The intention was to work in poorer locations with targeted beneficiaries, but the emphasis on poorest provinces was misleading and more attention should have been given to targeting beneficiaries. The programme of lending and non-lending activities was not well articulated in the COSOP. The component parts in fact combine to make an effective country design, but the importance of learning and bringing lessons to help the Government programmes and initiatives to be more effective was not recognized and underlined sufficiently. The country strategy was relevant to the country's needs but in view of the lack of clarity over IFAD's potential contribution, is assessed as moderately satisfactory (4).

330. Assessing results against the COSOP indicators. Original and post-MTR

outcome indicators associated with the COSOP Strategic Objectives are shown in table 19. Of the three Strategic Objectives, most surveys have failed to provide reliable, convincing evidence. The most consistent findings are for Strategic

B. Effectiveness

Objective 2, from RuMEPP and RaFPEP/IRPEP.

78

¹⁷⁸ IFAD. 2015. Corporate level evaluation: IFAD's engagement with fragile and conflict-affected states and situations.

Table 19
Results against the COSOP results framework indicators

Strategic objectives	Original outcome indicators	Outcome indicators revised at MTR 2012	Result over COSOP Period
SO1 Upland poor households	About 20 per cent of upland poor HHs possess appropriate land tenure instruments, of whom 50 per cent have increased their income by 15 per cent, and 50 per cent utilize one or more environmentally-sustainable practice 20 per cent of upland poor HHs report a secure source of water for irrigation and household use	In CAR target areas and compared with 2010: Reduction in the number of HHs with annual average income (in real terms) of less than PHP 60,000 to 23 per cent in line with the PDP national target.	The CHARMP2 RIMS Report at MTR (2012) and the Outcome Survey conducted in 2015 for CHARMP2 do not provide any concrete evidence of impact. According to the field visits and interviews by the CSPE team with more than 130 women and men from 9 LIGs of CHARMP2 there had been a modest increase in the income for about 20 per cent of those interviewed. These increases were reported to be in the range of between 5 per cent and 30 per cent of their current income.
		In INREMP targeted upper river basins: - 25 per cent of the land is under science based land use systems.*	Delayed implementation, no results.
SO2 Entrepreneurial poor	 20 per cent of targeted entrepreneurial poor have access to rural credit/micro-finance facilities sustainable practice 20 per cent of upland poor HHs report a secure source and markets 20 per cent of entrepreneurial poor have diversified/expanded their economic undertakings 20 per cent of beneficiaries engaged in agri-based and environment-friendly livelihood endeavors possess improved capacities 	In RuMEPP target areas: -50,000 new jobs generated 10,000 of the assisted micro enterprises (MEs) increase their profitability and are operational after three years.	The PCR reported that 74,683 jobs were generated, but this is considered to be overstated. The PPE found inconsistencies in data in various sources and could not estimate it, but it would be much less the figure reported in PCR and also lower than the target of 50,000. Despite the shortcomings in data, there is an indication that increases in income and profitability of beneficiaries are likely to have occurred, and so are increases in resulting job opportunities. The extent is not known, however. DTI reported a 74 per cent achievement rate (7,379 microenterprises) against the target of "10,000 microenterprises still operational after three years" but the PPE pointed that this was not confined to start-ups and included those who were already operating 3 years earlier.
	capacities	In the 11 areas targeted by CONVERGE: - Average income of 32,000 participating smallholders increased by 10 per cent. In RaSSFiP and IRPEP target areas: - Minimum of 10 per cent increase in overall rice production compared with the baselines on 803,750	RaFPEP-IRPEP reached 14,189 farmer beneficiaries. The investments in the irrigation system led to an improvement in the conveyance efficiency of the system and also had an immediate impact of enhancing production as a result of the increased availability of water. Under
	(See annex VIII)	ha for RaSSFIP areas and 11,150 ha for IRPEP irrigation schemes. (See annex VIII)	RaFPEP, significant yield increases were reported in the project reports. From a baseline of 3.06 metric ton, the yield increased to 4.01 metric ton. Due to increased availability of water, some areas had also grown a third or fourth or even a fifth crop. Delayed implementation, no results.
SO3 Selected marginalized and poor coastal communities	(See annex VIII)	(See annex VIII)	· · · · · · · · · · · · · · · · ·

^{*} It is not clear what is meant by "science based land use systems". No explanation is provided in the COSOP MTR and no such term appears in the INREMP design document either.

- 331. Like Strategic Objectives themselves the outcome indicators have some limitations. They are simplistically structured around the outcomes of the loan projects rather than a country programme as a whole.
- 332. The COSOP MTR reviewed the results framework and concluded that the three COSOP Strategic Objectives remain relevant and appropriate for the country programme and there was no need for any major changes, with only some modification to the wording to take account of work under RaFPEP. Some changes were proposed to the outcome and output indicators for both Strategic Objective 1 and Strategic Objective 2. Not least, the dominant objective of securing improved land tenure under Strategic Objective 1 was already being questioned owing to implementation difficulties. For Strategic Objective 3, which relates only to coastal communities and is not related to any of the ongoing or already designed projects, the existing outcome and output indicators were retained, with the intention of updating them when the project design was completed.
- 333. To a large extent, the performance judgment made at mid-term still applies today:
 'The achievement of Strategic Objective 1 would seem to be doubtful, because of the delays with the implementation of CHARMP2 and the delays in approving INREMP, which are the two projects that relate to Strategic Objective 1. The approaches used by RuMEPP and RaFPEP help the programme to achieve Strategic Objective 2, but CONVERGE will not contribute anything. Owing to delays in FishCORAL there will be no progress towards Strategic Objective 3.' (COSOP MTR report 2012).
- 334. Apart from the ACPoR meetings, described alter in the report, only one 'annual' review of the COSOP was produced. The Post MTR Progress Review report for 2014, published in March 2015, does not present any new data or assessment of outcomes and impact, basing its findings on coverage of households, loan utilization rate and output delivery. In the Country Programme Review presented at the 8th ACPoR in January 2016, the authors concluded the COSOP had underperformed, based mainly on the extensive delays to INREMP, CONVERGE and FishCORAL.¹⁷⁹
- 335. Such a narrow assessment fails to convey the real achievements made under the country programme and highlights the limitations in the COSOP results framework. Three key weaknesses are apparent. Firstly, the strong focus on production, profitability and income measures for Strategic Objective 1 and Strategic Objective 2 is one-dimensional. The indicators fail to reflect objectives linked to food security (which are present in both the PDP 2011-16 and IFAD's 2011-15 strategic framework) and hence, overlook issues of targeting and equity. That is relevant for participation in LIG, irrigation and agroforestry investments under CHARMP2 and for beneficiaries of RaFPEP, especially investment in irrigation under IRPEP where farmers have a range of land tenure arrangements that affect their returns from farming. Moreover, usable indicators about food security are arguably less demanding statistically than household income. Food security does feature as an indicator in FishCORAL under Strategic Objective 3, which has not been implemented.
- 336. Secondly, the indicators ignore innovative elements in the strategy and fail to stimulate data collection that will generate lessons for other projects and to contribute to policy engagement. Examples are many and include: the sustainability of SHGs/LIGs under NMCIREMP and CHARMP2; community support for common property resources through environmental management of reforestation under CHARMP2; financial gains through value chain enterprise development; and access to credit. Some of these issues call for qualitative enquiry such as case studies to accompany household surveys. Implementation approaches such as participatory community planning or application for enterprise finance and training bring opportunities for low-cost record keeping that can provide baseline

-

¹⁷⁹ IFAD Philippines Country Programme review, Antonio Quizon and Peter Situ.

- data for evaluation. The outcome survey approaches used in the Philippines neglect these valuable resources. In contrast, concerns to try and capture the multidimensional nature of change in CHARMP2 led to exploratory work with Outcome Web analysis that provides illustrative descriptive material of little analytical value.
- 337. Thirdly, the outcome surveys themselves have failed to deliver accurate, reliable results. A mixture of flawed sampling methods, ineffective statistical designs, a lack of focus on underlying change mechanisms and weak data collection have limited the utility of these surveys. Because they are commissioned and funded project by project there has been no coherence in designs and approaches and piecemeal contracting has resulted in one-off engagements without continuity of collection and analysis.
- 338. **Influence on partners.** Some examples of policy engagement have already been given earlier in the report. Direct interaction tends to happen mostly at a departmental level with IFAD's implementing partners, who consistently say they welcome lessons from IFAD-supported projects. The most effective example is IFAD's support to review the national government: LGU cost-sharing policy in 2011 which contributed to a 'temporary' suspension that is still in force and adoption of ad hoc arrangements such as LGU 20 per cent share for farm-to-market road.
- 339. In comparison, CHARMP2's attempts to support the ADSDPP process and issuance of CADTs in collaboration with NCIP have been ineffective. This experience might have the benefit of challenging the efficacy of NCIP, questioning the certification modality and indeed rethinking assumptions about the need for ancestral domain titles to provide tenure security.
- 340. The logic of using lessons from implementation experience before scaling up is also evident. DAR reported to the CSPE that CONVERGE is regarded as scaling up lessons from NMCIREMP, directed towards agrarian reform community clusters and with a new value chain approach. The processing of CONVERGE preceded another major project proposal, the Inclusive Partnerships for Agricultural Competitiveness Project (IPAC), expected to be financed by the World Bank. IPAC also works with agrarian reform communities smallholder farmers and landless farmers in the targeted agrarian reform community clusters in 44 provinces. Whereas CONVERGE works with pre-identified commodities, IPAC will respond to proposals from cooperatives then give a matching grant. CONVERGE is more narrowly targeted than IPAC. While the two projects do not quite follow the same approaches, had CONVERGE been implemented to the original schedule, lessons from that experience might have informed DAR's planning with IPAC.
- 341. **Time delays.** Figure 3 and 6 in earlier section illustrated the planned and actual timing of events under the COSOP. **Delays have set back progress under the country programme and disrupted continuity of learning and implementation.** The whole programme and pipeline projects were subject to long delays. Initially, when consultation for the new COSOP started in 2004 it was suspended for: (i) the country programme management team to deal with the aftermath of the Indian Ocean Tsunami in Sri Lanka and Maldives; and (ii) during a domestic political crisis in the Philippines related to attempts to impeach President Arroyo. Introduction of the Results-based COSOP format in 2007 necessitated further consultations with the Government to align with the Medium Term Development Plan (2006-2010). Next, efforts were reprioritised to support a call by UN Secretary General to assist countries affected by the 2007-8 food price crisis (which led to RaFPEP). By this time the Medium Term Development Plan (2006-2010) was in its last stages just as the new COSOP was being approved. As it happens, the preparation and processing of CHARMP2 went ahead on schedule in

¹⁸¹ COSOP Maturity Assessment Template June 2009.

-

¹⁸⁰ The proposal for the Inclusive Partnerships for Agricultural Competitiveness Project (IPAC) was approved by NEDA Board in September 2016, at its first board meeting under the new administration.

- 2008. The approval of INREMP and processing of CONVERGE and FishCORAL were then held up by the newly instituted Investment Coordination Committee process. The COSOP finalization was delayed by about three years and the three projects by three to four years each. These delays are principal factors behind the underperformance of the programme.
- 342. **Effectiveness assessment.** The COSOP strategic objectives as set out in Strategic Objective 1, 2 and 3 have not been met. Consequently, from an objective-based assessment, this would lead to the rating of moderately unsatisfactory for effectiveness. However, as noted above, the CSPE considers that the way the strategic objectives and directions of the programme was described in the COSOP document was unsatisfactory, comprising of no more than a summary of results from the project portfolio. In particular, it takes no account of the programme dimension, which brings in non-lending services: grants, knowledge management and working with partners. The performance of the programme viewed from this wider perspective, as encapsulated in the theory of change developed by the CSPE is somewhat better. Much of this improvement arises from the committed support from the IFAD country office, specifically, the country programme officer and assistant, who have fostered a stimulating environment of learning and cross-project mutual support. The effectiveness of the country strategy (broader than the COSOP document) and programme is therefore assessed as moderately satisfactory (4).

C. Overall assessment: country strategy and programme performance

- 343. The country programme was designed with an orientation to appropriate policy and strategy frameworks and built on previous experience to a fair degree. The approach to targeting was not well thought through, mainly driven by geographical targeting and with the stated intention of directing investment to the 20 poorest provinces being not practical. The interaction between lending and non-lending services was relatively good, but the opportunities and potential had not been well reflected, in the COSOP and this may have contributed to knowledge management and policy dialogue being focused on aspects of implementation process rather than development results. Ultimately, effectiveness is poorly reflected in survey results and was compromised by delays both to the COSOP and to project implementation.
- 344. If the country strategy and programme performance was to be assessed solely based on the COSOP document, it would not be rated better than moderately unsatisfactory. But the performance viewed from a wider perspective, taking into consideration the efforts and advances made, especially outside and between each individual project, overall, it is assessed as moderately satisfactory (4).

Table 20

Country strategy and programme performance assessment

Relevance	4
Effectiveness	4
Overall	4

Key points

- Presentation of the country strategy underplays the added value of the programme through not explaining the linkages between lending and non-lending services.
- The programme was well aligned to Government and IFAD's plans and strategies, but targeting was poorly designed and to some extent impractical.
- The programme strategic objectives were narrowly focused on project outcomes, with indicators that overlook aspects of food security, and innovative features with potential for lesson-learning.
- Some progress was made towards Strategic Objective 2, but results for Strategic Objective 1 have been delayed and there is no progress at all towards Strategic Objective 3.
- Long delays in COSOP development and its pipeline project processing are principal factors behind the underperformance of the programme.

VII. Conclusions and recommendations

A. Conclusions

- 345. Over the period of the evaluation, IFAD's support to the Philippines changed mainly in two ways. Firstly, a shift in emphasis from predominantly area-based interventions with participatory planning, towards a more mixed portfolio with sectoral focus across a wide geographical area and with more prominence of value-chain and microentrepreneur interventions. This responded well to national development objectives that emphasised economic growth and employment. The coverage of rather wide geographical areas in some projects was also a response to the Government's priority on "the poorest provinces".
- 346. Secondly, adoption of a more knowledge-driven partnership strategy under which direct investment in loan-financed projects in partnership with the Government, supported by some selected regional grants, would deliver innovative programmes targeted at different groups in poor rural communities. Structured annual programmes of knowledge management and joint programme reviews were to provide substantive material for policy dialogue, with the aim of successful investments being scaled up by the Government and/or development partners.
- 347. During the period covered by the evaluation, the Philippines has experienced steady economic growth. The IFAD lending term changed from highly concessional to intermediate terms in 2008, and then to ordinary terms for the most recent loans. The Philippines is now classified as a lower middle-income country. However, it is a shared view that poverty in particular in rural areas has persisted, and that further efforts are need for a broader-based and inclusive growth.
- 348. The country programme presents a contrasting tale of innovation and delay; process has prevailed over progress. The country presence with competent staff enabled close follow-up on the country programme and excellent networking with partners in certain sections, which brought success to knowledge management. The attention to the value added beyond financing investment projects has become even more relevant as IFAD seeks to find ways to engage with middle-income countries, given that the Philippines is not short of financial resources (domestic or external). But substantial delays in both implementation and the entry of new projects to the portfolio, combined with poor understanding about project results, diminished the learning to be fed into policy engagement processes and scaling up from IFAD's support. With the belated start-up of pipeline projects, the portfolio is only now settling into the new investments foreseen in the 2009 COSOP.
- 349. The country programme was a good fit with national plans and IFAD's strategic frameworks, with a strong orientation towards alleviating rural poverty. But design details did not always match strategic intentions. Targeting relied heavily on the Government's list of "the poorest provinces", an aim that was in fact not practicable. Identification and/or monitoring of beneficiaries lacked clarity, whether of farmers on irrigation schemes (i.e. owner-cultivators, tenants or sharecroppers), the nature of microentrepreneurs to be supported, or quite how job creation would occur. NMCIREMP and CHARMP2 both relied on working through groups in a participatory manner, but their relative roles and potential, as an organizing conduit or to sustain a viable enterprise, were not always clear, Irrigators' associations are a notable exception. In CHARMP2, the project interventions intended to improve access to finance had to be re-structured during implementation. Widely spread geographical coverage, multitude of activities and the low intensity of investment creates potential challenges to demonstrate how poverty can be alleviated and generate lessons for policy and scaling up.
- 350. There are a range of noteworthy and visible achievements, despite imperfect or poor evidence about the contribution to outcomes. Highlights

- are in support to irrigated agriculture (in particular, under RaFPEP-IRPEP), improved rural infrastructure (roads, footbridges, footpaths, water, community-purpose buildings), improved participation of communities in development planning and implementation and strengthening their organizations (though with varied performance for different types of organizations), and to a lesser extent, microenterprise development (RuMEPP). A significant achievement was the greater involvement of indigenous peoples in development processes and local governance.
- 351. The evidence is mixed for other areas such as natural resource management or improved linkages to markets. While RuMEPP was, from the viewpoint of outputs, successful in disbursing microcredits, there was little confirmation that the project induced improvement in financial services and products for them to be more responsive to the needs of the target group. The earlier success on supporting the development of ADSDPPs and the issuance of CADTs for indigenous peoples, hailed as a pioneer initiative in CHARM1 and NMCIREMP, has faced challenges in CHARMP2, holding back implementation of this specific activity. It should also be noted that the objectives and design of support in this area would warrant careful reflection in each different specific context.
- 352. A combination of a long gestation period, delayed implementation and weak generation of evidence means that the country programme has not moved forward from the pioneering work in Northern Mindanao and the Cordillera to develop effective policy lessons from participatory, community-based initiatives that recognise the importance of land tenure security as an important facet of development. There is little new evidence to update the rationale in the 2009 COSOP to tackle issues of indigenous people, control over land and water resources, and marginalized and poor communities in coastal locations.
- 353. **Good performance and good practices have arisen** *across* **and** *between* **projects.** Strengths are evident particularly in the performance of knowledge management, collaboration between the loans and the grants, the promotion of gender equality and women's empowerment, the projects' support to empowerment of beneficiaries and their organizations, support to "convergence" and collaboration of different initiatives and government partners. Knowledge management was an integrated part of the country programme. There were clear objectives, and structured mechanisms, which IFAD, with a critical role of the country programme officer, used to good effect.
- 354. **Non-lending activities played to strengths in Philippines society**. Close interaction and sharing of implementation experiences reflect a relatively strong civil society sector, good communications and well educated middle managers. The presence and role of the IFAD county office has been instrumental in facilitating these activities.
- 355. The original objectives for policy dialogue were overambitious and relied too much on the expectation that issues emerging from the ACPoR and KLM would be channelled into a higher level dialogue. In the absence of a regular national forum, IFAD needed to create opportunities but few examples have been found. Without a routine mechanism, the policy linkage objectives in the COSOP were unrealistic. Country programme management was rather inward-looking. Policy discussions were more about tools and techniques than higher-level strategic issues. There was little engagement with other multilateral agencies except for cofinancing with the Asian Development Bank, or bilateral donors and little leverage over government systems. IFAD emerges as a small but trusted implementation partner for government but not an animated advocate to a middle income country.
- 356. **Both monitoring and evaluation have under-performed.** Monitoring has generated data about implementation, but in too many projects there are inconsistences even over basic information such as numbers of beneficiaries. Evaluation studies have failed to deliver reliable findings about outcomes. Reports

display a mixture of poor conceptualization, weak or inappropriate survey designs and inattention by management to fundamental issues such as incomes, equity and food security. Countless opportunities have been missed to use participatory planning as baseline data and to develop case studies of complex issues such as livelihood group experience and natural resource management. More substantive findings could have changed the nature and scope of IFAD's policy engagement with higher levels of government and other development partners.

B. Recommendations

- 357. Provided below are key recommendations for consideration by IFAD and the Government of the Philippines. All these recommendations are to be considered in the following contextual issues: the new Government in place as of July 2016 and its emerging new policy direction; the country's status as a MIC; post-conflict situation in Mindanao; and the exposure to disaster risks.
- 358. Recommendation 1: Carefully reflect on IFAD's comparative advantage relative to the country's needs in the new country strategy. The process for strategy development should take into consideration the following: (i) given the size of IFAD, the country is not particularly in need of external financing, but rather looks for knowledge; and (ii) in presence of other partners with larger resource envelopes for the agriculture and rural sector, it is important to identify and agree on strategic issues and areas where IFAD's support and expertise could add value. The new country strategy should reflect IFAD's specificity and comparative advantage, in terms of the target group (e.g. indigenous peoples, fisher folks) and/or thematic areas with a clear pro-poor orientation, with a view to generating knowledge and lessons to inform investments by the Government and other partners for scaling up.
- 359. Engagement with indigenous peoples in a proactive manner has been clearly one of the areas where IFAD has accumulated experience and comparative advantage, not only in the Philippines but at corporate level. Taking into consideration earlier achievements and with prevailing institutional challenges, there is an opportunity to revisit and strategically reflect on future support in this area. Land tenure remains a potential source of conflict and a key issue for the rural poor, and the new country strategy needs to consider ways to upgrade IFAD's support in this area at ground level, as well as at policy level in collaboration with other partners.
- 360. The IFAD model of learning from project results and using information to support government policy should be an explicit element of the strategy. The strategy should discuss the opportunities for diverse types of support, apart from investment financing, for example, e.g. reimbursable technical assistance, facilitating knowledge-sharing with other countries. IFAD's programme of regional grants can support this and should be included in the strategy.
- 361. Furthermore, given the exposure of the country and the rural poor to natural disasters, the country strategy should include a vulnerability and risk assessment and a disaster preparedness country brief, relative to its strategic objectives and foreseen support.
- 362. **Recommendation 2: Enhance diagnostic analysis of the potential target group and targeting.** The new COSOP will be partly defined by the delayed entries to the portfolio of CONVERGE and FishCORAL. Within their target locations there is scope to improve the identification of potential beneficiaries and how to reach them. First, there should be good quality diagnosis of different groups within the potential target population, a differentiated approach to reach them, and monitoring on the outreach, beneficiary profiles and the targeting performance. Issues of food security and inclusiveness should be more strongly built into targeting. Second, a more strategic approach to increase intensity of investment (either under a specific project or by creating synergies between projects) in targeted locations should be pursued where possible, to enhance the likelihoods of

- palpable impact. The latter might involve an agreement on some geographic focus in confined areas (building on experience in Mindanao, Visayas and CAR).
- 363. Recommendation 3: Strengthen leverage for policy engagement by improving the quality of knowledge and evidence. Building on generally good performance in knowledge management, an implementation strategy should be developed to improve the quality of evidence from monitoring and evaluation across the portfolio as a whole. This could include working more closely with NEDA and the Department of Budget Management in support of the national results-based M&E initiative, and supporting M&E by the implementing line departments as well as LGUs and other stakeholders at local level. Project designs should be accompanied by clear theories of change and should plan for analytical work and self-assessments. Consideration could be given to identifying and working with an organization to manage monitoring, evaluation and learning across the portfolio and bring consistency and rigour to evaluation design.
- 364. The established ACPoR and KLM-Policy Engagement processes should bring in other development partners and commission comparative analysis of implementation issues and performance beyond IFAD-supported projects. In addition, the IFAD country office should be resourced to increase support to national policy and strategy issues.
- 365. Recommendation 4. Strengthen partnerships with other development partners to support the new Government. Good performance to date in working with government agencies, research organizations and civil society should be consolidated and expanded to other development partners. Relationships with some of the grant recipients with clear potential for value addition and linkage should be brought into the mainstream of the country strategy and programme.
- 366. Closer links can be established with multilateral and bilateral agencies. This does not necessarily have to be in the form of cofinancing, also given the Government's recent policy on reviewing project proposals separately from possible financing sources (see paragraph 72). Working through the country office, IFAD should work with other development partners in the rural sector to strengthen the exchange of information with the Government with a focus on the areas of its comparative advantage and the Government's priorities. There are also opportunities for IFAD to work with other Rome-based agencies to provide advisory support on issues such as food production and food security, gender equality and women's empowerment in agriculture and rural development, and contingency planning for disaster risk reduction. The new COSOP provides an opportunity to initiate this process.
- 367. The close association with civil society should continue, maintaining their interaction through the ACPoR and KLM-Policy Engagement. Opportunities should be sought to develop schemes with the private sector to help support value chain investments by farmers.

Definition of the evaluation criteria used by IOE

Criteria	Definition *	Mandatory	To be rated
Rural poverty impact	Impact is defined as the changes that have occurred or are expected to occur in the lives of the rural poor (whether positive or negative, direct or indirect, intended or unintended) as a result of development interventions.	Х	Yes
	Four impact domains		
	 Household income and net assets: Household income provides a means of assessing the flow of economic benefits accruing to an individual or group, whereas assets relate to a stock of accumulated items of economic value. The analysis must include an assessment of trends in equality over time. 		No
	 Human and social capital and empowerment: Human and social capital and empowerment include an assessment of the changes that have occurred in the empowerment of individuals, the quality of grass-roots organizations and institutions, the poor's individual and collective capacity, and in particular, the extent to which specific groups such as youth are included or excluded from the development process. 		No
	 Food security and agricultural productivity: Changes in food security relate to availability, stability, affordability and access to food and stability of access, whereas changes in agricultural productivity are measured in terms of yields; nutrition relates to the nutritional value of food and child malnutrition. 		No
	 Institutions and policies: The criterion relating to institutions and policies is designed to assess changes in the quality and performance of institutions, policies and the regulatory framework that influence the lives of the poor. 		No
Project performance	Project performance is an average of the ratings for relevance, effectiveness, efficiency and sustainability of benefits.	X	Yes
Relevance	The extent to which the objectives of a development intervention are consistent with beneficiaries' requirements, country needs, institutional priorities and partner and donor policies. It also entails an assessment of project design and coherence in achieving its objectives. An assessment should also be made of whether objectives and design address inequality, for example, by assessing the relevance of targeting strategies adopted.	Х	Yes
Effectiveness	The extent to which the development intervention's objectives were achieved, or are expected to be achieved, taking into account their relative importance.	Х	Yes
Efficiency	A measure of how economically resources/inputs (funds, expertise, time, etc.) are converted into results.	Х	Yes
Sustainability of benefits	The likely continuation of net benefits from a development intervention beyond the phase of external funding support. It also includes an assessment of the likelihood that actual and anticipated results will be resilient to risks beyond the project's life.	X	Yes
Other performance criteria			
Gender equality and women's empowerment	The extent to which IFAD interventions have contributed to better gender equality and women's empowerment, for example, in terms of women's access to and ownership of assets, resources and services; participation in decision making; work load balance and impact on women's incomes, nutrition and livelihoods.	X	Yes
Innovation and scaling up	The extent to which IFAD development interventions: (i) have introduced innovative approaches to rural poverty reduction; and (ii) have been (or are likely to be) scaled up by government authorities, donor organizations, the private sector and others agencies.	X	Yes
Environment and natural resources management	The extent to which IFAD development interventions contribute to resilient livelihoods and ecosystems. The focus is on the use and management of the natural environment, including natural resources defined as raw materials used for socio-economic and cultural purposes, and ecosystems and biodiversity - with the goods and services they provide.	x	Yes
Adaptation to climate change	The contribution of the project to reducing the negative impacts of climate change through dedicated adaptation or risk reduction measures	Х	Yes

Criteria	Definition *	Mandatory	To be rated
Overall project achievement	This provides an overarching assessment of the intervention, drawing upon the analysis and ratings for rural poverty impact, relevance, effectiveness, efficiency, sustainability of benefits, gender equality and women's empowerment, innovation and scaling up, as well as environment and natural resources management, and adaptation to climate change.	Х	Yes
Performance of partners			
• IFAD	This criterion assesses the contribution of partners to project design, execution, monitoring and reporting, supervision and implementation	Х	Yes
Government	support, and evaluation. The performance of each partner will be assessed on an individual basis with a view to the partner's expected role and responsibility in the project life cycle.	X	Yes

^{*} These definitions build on the Organisation for Economic Co-operation and Development/Development Assistance Committee (OECD/DAC) Glossary of Key Terms in Evaluation and Results-Based Management; the Methodological Framework for Project Evaluation agreed with the Evaluation Committee in September 2003; the first edition of the Evaluation Manual discussed with the Evaluation Committee in December 2008; and further discussions with the Evaluation Committee in November 2010 on IOE's evaluation criteria and key questions.

Ratings of IFAD lending portfolio in the Republic of the Philippines^a

Criteria	NMCIREMP	RuMEPP	CHARMP2	RaFPEP- RaSSFiP ^b	RaFPEP- IRPEP ^b	RaFPEP ^b	INREMP	CONVERGE	FishCORAL	Overall portfolio
Rural poverty impact	5	4	4	(n.a.)	(5)	5	n.p.	n.p.	n.p.	4
Project performance										
Relevance	5	4	4	(3)	(5)	4	4	5	4	4
Effectiveness	5	4	4	(3)	(5)	4	n.p.	n.p.	n.p.	4
Efficiency	4	4	4	(3)	(5)	4	n.p.	n.p.	n.p.	4
Sustainability of benefits	5	4	4	n.a	(5)	5	n.p.	n.p.	n.p.	5
Project performance ^c	4.75	4	4	(3)	(5)	4.25	n.p.	n.p.	n.p.	4.25
Other performance criteria										
Gender equality and women's empowerment	6	5	5	(3)	(6)	5	n.p.	n.p.	n.p.	5
Innovation and scaling up	4	4	4	n.a.	(4)	4	n.p.	n.p.	n.p.	4
Environment and natural resources management	4	3	4	n.a	(4)	4	n.p.	n.p.	n.p.	4
Adaptation to climate change	4	n.p	4	n.a.	(4)	4	n.p.	n.p.	n.p.	4
Overall project portfolio achievement ^d	5	4	4				n.p.	n.p.	n.p.	4

^a Rating scale: 1 = highly unsatisfactory; 2 = unsatisfactory; 3 = moderately unsatisfactory; 4 = moderately satisfactory; 5 = satisfactory; 6 = highly satisfactory; n.p. = not provided; n.a. = not applicable.

b Two sub-projects under RaFPEP (RaSSFiP and IRPEP) were rated separately to provide combined ratings for RaFPEP, given that this was financed by one IFAD loan.

^c Arithmetic average of ratings for relevance, effectiveness, efficiency and sustainability of benefits.

^d This is not an average of ratings of individual evaluation criteria but an overarching assessment of the project, drawing upon the rating for rural poverty impact, relevance, effectiveness, efficiency, sustainability of benefits, gender, innovation and scaling up, environment and natural resources management and adaption to climate change.

Ratings of the country strategy and programme: Republic of the Philippines

	Rating
Overall project portfolio achievement	4
Non-lending activities	
Policy dialogue	4
Knowledge management	5
Partnership-building	4
Overall non-lending activities	4
Performance of partners	
IFAD	4
Government	5
Country strategy and programme performance	
Relevance	4
Effectiveness	4
Overall – country strategy and programme performance	4

IFAD-supported lending operations in the Philippines approved since 1978

				IFAD			Соор				Current	
Proj ID	Project name	Project sector	Total project cost (US\$)	financing (US\$)	Cofinancer amount (US\$)	Government (US\$)		Approval date	Signing date	Entry into force	Completion date	Closing date
800	Magat River Multipurpose Project II	IRRIG	62 000 000	10 000 000	21 000 000	31 000 000	IBRD	12/12/1978	26/01/1979	25/04/1979	31/12/1984	30/06/1985
084	Smallholder Livestock Development Project	LIVST	12 700 000	2 612 000	2 640 000	2 046 000	ADB	17/12/1981	22/06/1982	01/10/1982	31/03/1989	30/09/1989
108	Communal Irrigation Development Project	IRRIG	121 800 000	7 720 000	71 100 000	38 700 000	IBRD	15/09/1982	16/11/1982	29/03/1983	31/12/1990	30/06/1991
196	Highland Agriculture Development Project	AGRIC	26 900 000	3 567 000	18 800 000	3 500 000	ADB	03/12/1986	22/01/1987	21/08/1987	30/06/1993	31/12/1993
302	Visayas Communal Irrigation and Participatory Project	IRRIG	21 700 000	15 141 600	UNDP 0.62 m DISOP 0.8 m	4 466 400	UNOPS	14/04/1992	18/05/1992	25/08/1992	30/06/1999	31/12/1999
486	Cordillera Highland Agricultural Resource Management Project	AGRIC	9 200 000	9 240 000	19 060 000	11680000	ADB	06/12/1995	06/03/1996	04/12/1996	31/12/2004	30/06/2005
505	Rural Micro-Enterprise Finance Project	CREDI	64 800 000	14 720 000	20 010 000	25 000 000	ADB	18/04/1996	08/05/1996	04/12/1996	01/08/2002	31/12/2002
1066	Western Mindanao Community Initiatives Project	RURAL	18 200 000	15 500 000	-	2 306 300	UNOPS	23/04/1998	29/04/1998	25/03/1999	30/06/2007	31/12/2007
1137	Northern Mindanao Community Initiatives and Resource Management Project (NMCIREMP)	RURAL	21 600 000	14 805 000	-	3 007 000	-IFAD	06/12/2001	08/04/2002	01/04/2003	30/06/2009	31/12/2009
1253	Rural Microenterprise Promotion Programme (RuMEPP)	CREDI	27 500 000	19 129 788	-	654 672	IFAD	19/04/2005	11/11/2005	31/10/2006	31/12/2013	30/06/2014
1395	Second Cordillera Highland Agricultural Resource Management Project (CHARMP2)	RURAL	66 400 000	27 119 766	ADB 10 m (not materialized), OPEC Fund for International Development 10 m	14 286 935	IFAD	24/04/2008	04/06/2008	14/11/2008	31/12/2016	30/06/2017
1475	Integrated Natural Resources and Environmental Management Project (INREMP)	AGRIC	148 600 000	20 000 235	ADB 100 m Climate Change Fund of ADB 1.41 m, Gobal Environment Facility 25 m	18 282 554	ADB	13/12/2012	12/04/2013	12/04/2013	30/06/2020	31/12/2020
1485	Rapid Food Production Enhancement Programme (RaFPEP)	AGRIC	42 200 000	15 900 459	European Commission 13 m, FAO 500 000	13 620 000	IFAD	17/12/2008	02/09/2009	09/11/2009	31/12/2016	30/06/2017
1547	Convergence on Value Chain Enhancement for Rural Growth and Empowerment Project (CONVERGE)	RURAL	52 530 000	25 010 000	-	9 590 000	IFAD	15/09/2015	26/10/2015	26/10/2015	30/04/2023	30/06/2023
1548	Fisheries, Coastal Resources and Livelihood Project (FishCORAL)	FISH	43 000 000	29 956 000	-	11 761 000	IFAD	15/09/2015	26/10/2015	26/10/2015	31/12/2020	30/06/2021

IFAD-supported grants in, or covering, the Philippines under implementation after 2010

A. Grants directly cofinancing loans

Grant number	Related loan-financed projects	Signing date	Completion date (loan- financed projects)	Financing amount
1000002577	Rural Microenterprise Promotion Programme	11/11/2005	31/12/2013	500 000
1000003084	Second Cordillera Highland Agricultural Resource Management Project (CHARMP2)	04/06/2008	31/12/2016	561 000
1000003084 (European Commission)	Rapid Food Production Enhancement Project (RaFPEP) – Rapid Seed Supply Financing Project (RaSSFiP)	02/09/2009	31/12/2016	13 140 000 (Euro 9 596 210)

B. Country-specific grants

Grant Number	Grant title	Grant recipient	Signing date	Completion date	Financing amount (US\$)
1000002848	AIMS: an area-based information management system, Northern Mindanao, Philippines	Saturnino Urios University	14/06/2007	31/03/2009	107 992
1000003277	Effects of biofuels on agricultural development, food security, poverty and the environment: Philippines	Southeast Asian Regional Centre for Graduate Study and Research in Agriculture (SEARCA)	05/02/2009	31/03/2011	200 000
1000003851	Technical Assistance on Institutional Strengthening of Results-based Monitoring and Evaluation for the National Economic and Development Authority and Implementing Agencies of the Philippines	National Economic and Development Authority (NEDA)	19/11/2010	30/06/2013	200 000
2000000382	Rapid Response to Post Typhoon Haiyan Agriculture Rehabilitation Programme (HARP)	Government of the Philippines	27/01/2014	30/06/2015	4 050 000
2000000854	Technical Support to the Ex-post Impact evaluations using mixed methods approaches of the Rural Microenterprise Promotion Programme (RuMEPP)	De La Salle University	14/12/2014	31/12/2015	240 000
2000000159	Scaling up initiatives in Mobilizing Migrant Resources towards Agriculture Development in the Philippines	Atikha Overseas Workers and Communities Initiative Inc.	04/12/2014	31/12/2016	500 000

c. Global/regional grants that cover the Philippines

	bbai/ regional gran			I- F	IFAD	
Grant number	Grant title	Grant recipient	Signing date	Closing date	Financing (US\$)	Countries involved
1000000099	Medium Term Cooperation Programme with Farmers Organizations in the Asia and the Pacific Region: Southeast Asia sub-programme (MTC I)	Self Employed Women's Association (SEWA)	17/06/2009	31/12/2012	1 083 000	Cambodia, China, India, Indonesia, Lao PDR, Myanmar, Nepal, Philippines, Sri Lanka and Viet Nam
1000001711	Program for Accelerating the Financial Empowerment of Poor Rural Communities in Asia and the Pacific through Rural Finance Innovations	Asia-Pacific Rural and Agricultural Credit Association	11/01/2007	30/09/2012	1 200 000	Most countries in the Asia region
1000002830	Programme for Knowledge Networking for Rural Development Asia/Pacific (ENRAP II)	International Development Research Centre	14/04/2007	31/03/2011	1 085 000	Most countries in the Asia region
1000002907	Programme for linking the poor to Global Regional markets: pro-poor development of biofuel supply chains	International Crops Research Institute for the Semi-Arid Tropics	03/12/2007	30/06/2011	1 500 000	China, Colombia, India, Mali, the Philippines and Viet Nam
1000003086	Programme on Rewards for Use of and Shared Investment in Pro-poor Environmental Services (RUPES II)	World Agroforestry Centre	15/10/2008	31/03/2013	1 500 000	Nepal, India, Philippines, Indonesia, Viet Nam, China, Cambodia, Mongolia, Thailand
1000003087	Regional capacity-building and knowledge management for gender equality	FAO	09/01/2009	31/12/2011	1 500 000	24 countries (divided into Year 1 and Year 2) in all regions (Asia, Africa, Latin America, Central Europe, etc.)
1000003253	Empowering smallholder farmers in the market (ESFIM)	International Federation of Agricultural Producers	04/05/2009	31/12/2012	1 000 000	10 countries in Africa, Latin America and Asia including Philippines
1000003375	Enabling Poor Rice Farmers to Improve Livelihoods and Overcome Poverty in South and Southeast Asia through the Consortium for Unfavourable Rice Environments (CURE I)	IRRI	28/07/2009	31/03/2014	1 500 000	Bangladesh, Nepal, India, Philippines, Indonesia, Viet Nam, Laos, Cambodia, Myanmar and Thailand
1000003615	Advancing the international land coalition's strategic framework: putting a pro-poor land agenda into practice at the national, regional and global levels	International Land Coalition	26/02/2010	30/06/2011	1 070 000	Kenya, Malawi, Zimbabwe, India, Philippines, Dominican Republic (then changed for Bolivia)
1000003832	Improving Livelihoods and Overcoming Poverty in the Drought-Prone Lowlands of South-East Asia	IRRI	16/12/2010	31/12/2014	1 200 000	Cambodia, Indonesia, Myanmar, Philippines, Thailand
1000003895	Root and Tuber Crops Research and Development Programme for Food Security in Asia and Pacific Region	International Potato Center (CIP)	22/03/2011	30/09/2015	1 450 000	Bangladesh, China, Philippines, Indonesia, India

					IFAD Einanaina	
Grant number	Grant title	Grant recipient	Signing date	Closing date	Financing (US\$)	Countries involved
1000004001	Indigenous Peoples Assistance Facility (IPAF) – Asia and the Pacific	TEBTEBBA	27/07/2011	31/12/2014	466 620	In Asia, Bangladesh, India Laos, Nepal, PNG, Solomon Islands, Philippines. Also Latin America and the Caribbean and Africa
1000004046	Catalysing commitment to propoor land governance	International Land Coalition	07/09/2011	31/03/2013	1 000 000	Bangladesh, Bolivia, Colombia and Philippines
1000004067	Disseminating CGIAR challenge programme on water and food innovations (CPWF) and adoption process for water and food, and piloting their mainstreaming in the IFAD portfolio	International Water Management Institute- Challenge Programme on water and food (IWMI- CP)	07/05/2012	31/12/2014	1 000 000	Bangladesh, Bhutan, Bolivia, Brazil, Burkina Faso, Cambodia, China, Colombia, Ecuador, Ethiopia, Ghana, India, Iran, Kenya, Laos, Nepal, Nicaragua, Niger, Peru, Philippines, South Africa, Tanzania, Thailand, Uganda, Vietnam and Zimbabwe
200000074	Medium Term Cooperation Programme with farmers' organizations in Asia and the Pacific, phase II (MTCP 2)	Asian Farmers' Association for Sustainable Rural Development (AFA)	04/09/2013	30/09/2018	2 000 000	Selected countries in Asia and the Pacific (Philippines in phase 1 2009-2012 AFA Phil as recipient)
200000094	Enabling Poor Rice Farmers to Improve Livelihoods and Overcome Poverty in South and Southeast Asia through the Consortium for Unfavourable Rice Environments (CURE 2)	IRRI	13/03/2014	31/03/2018	1 500 000	Nepal, India, Bangladesh, Philippines, Indonesia, Vietnam, Laos, Cambodia, Myanmar and Thailand
2000000099	Climate-smart, tree-based, co- investment in adaptation and mitigation in Asia	World Agroforestry Centre	13/03/2014	30/09/2017	1 500 000	Indonesia, Philippines, Vietnam
2000000493	Indigenous Peoples Assistance Facility (IPAF)	TEBTEBBA	14/10/2014	30/06/2018	525 600	Countries in Africa, Asia and the Pacific, and Latin America and the Caribbean
2000000511	Regional Programme on Remittances and Diaspora Investment for Rural development	Planet Finance Technical Advisory Services (PFTAS)	18/02/2015	31/03/2018	900 000	Pakistan, Philippines, Nepal, Sri Lanka

Key policy and legislative framework

Comprehensive Agrarian Reform Program

- 1. Initiated in 1988 the Comprehensive Agrarian Reform Program has been one of the most important elements in the Philippines agricultural policies. The Comprehensive Agrarian Reform Program aims to redistribute private and public agricultural lands to farmers and farmworkers who are landless for an equitable land ownership. The Department of Agrarian Reform (DAR) has been in charge of acquiring and redistributing an estimated 7.8 million hectares of land. CARPER, or the Comprehensive Agrarian Reform Program Extension with Reforms, is the 2009 amendatory law that extended the deadline of distributing agricultural lands to farmers for five years. As of December 31, 2013, the Government acquired and distributed 6.9 million hectares of land, equivalent to 88 per cent of the total land subject to the Comprehensive Agrarian Reform Program. Agrarian reform beneficiaries have been among the main target group for IFAD support.
- One of the issues raised with the Comprehensive Agrarian Reform Program implementation is that a majority of the certificate of land ownership award (CLOA) has been titles in a collective form (so-called "collective CLOA" versus individual CLOA), mostly CLOA in the name of all beneficiaries. Such form of collective titles was intended to be a transition mechanism to expedite the land acquisition process, to be followed by subdivision survey and generation of individual titles. The report by the World Bank (2009) indicated that about 71 per cent of all lands distributed under CLOA were collective. With slow progress in individualizing the titles, weak tenure security has been identified as one of the hindrances for farmers to access credit.

Revised Forestry Code (1975)

3. This is the primary forest law in effect, presiding over the protection, development and rehabilitation of forestlands. It stipulates that all lands with 18 per cent or higher gradient are considered inalienable and indispensable and shall be reserved as forests. Executive Order 263 (1995) defines community-based forestry management as the national strategy to achieve sustainable forestry and social justice.

Agriculture and Fisheries Modernisation Act (Republic Act No. 8435 of 1997)

4. A comprehensive legislation that provides blueprint for the sector's modernization and rural development. It focuses on food security, poverty alleviation, income enhancement, global competitiveness and sustainability. It was implemented through the Agriculture and Fisheries Modernization Programme (2001-2004).

Indigenous Peoples Rights Act (IPRA)

5. IPRA is a landmark legislation, which entered into force in 1997 to recognize, protect and promote the rights of indigenous peoples. The National Commission on Indigenous Peoples (NCIP) was created to establish implementing mechanisms and appropriate funds. With IPRA, the state shall recognize and promote all the rights of indigenous peoples within the framework of the 1987 Constitution, including:

(a) right to ancestral domains/ancestral lands; (b) rights to self-governance and empowerment; (c) social justice and human rights; and (d) cultural integrity.

Promotion and Development of Organic Agriculture in the Philippines

6. The executive order No. 481 (2005) declared the policy of the state to promote agriculture development and organic agriculture nationwide. The order aims to promote organic agriculture especially in rural farming communities.

¹ Department of Agrarian Reform website. Accessed February 2016.

Climate Change and Disaster Management

7. The Philippines passed the Climate Change Act of 2009 (Republic Act 9729) to incorporate climate change in Government policy formulation and establish the framework strategy for climate change. The National Framework Strategy on Climate Change was formulated in 2010 to ensure and strengthen the adaptation of the country's natural ecosystems and human communities to climate change, charting a cleaner development path for the country in the process. This is reinforced by the enactment of Republic Act 10121, the Philippine Disaster Risk Reduction and Management Act of 2010.

The National Convergence Initiative

8. The National Convergence Initiative aims to rationalize and improve the provision of agricultural services to farmers and provide a more broad-based approach to reduce rural poverty. The Government is pursuing the National Convergence Initiative to maximize resources available and synchronize the initiatives of the three departments engaged in rural development: DAR, the Department of Agriculture and the Department of Environment and Natural Resources (DENR). The objectives are to: (i) accelerate the completion of the Comprehensive Agrarian Reform Program Extension with Reforms; (ii) rationalize land use policies and strengthen the system of land property rights; (iii) promote sustainable agriculture and preserve the land resource base; (iv) enhance the investment climate for agribusiness; (v) promote sustainable upland development and forest management; and (vi) initiate adaptation and mitigation measures.

AFMA: Agriculture and Fisheries Modernization Act CARP: Comprehensive Agrarian Reform

CARPER: Comprehensive Agrarian Reform Programme Extension with Reforms

Programme

98

limited productive

assets

and associated

development

2009 COSOP Results Management Framework

		Original			Revised at MTR (2012)	
Strategic objectives	Outcome indicators (gender disaggregated)	Outputs indicators (gender disaggregated)	Policy dialogue agenda	Outcome indicators (gender disaggregated)	Output indicators (gender disaggregated)	Institutional/policy objectives
SO1. Upland poor households (HHs) in the 20 poorest provinces – particularly those with indigenous peoples and agrarian reform beneficiaries – have improved access to land and water resources and services and gainfully use these sustainably.	About 20 per cent of upland poor HHs possess appropriate land tenure instruments, of whom 50 per cent have increased their income by 15 per cent, and 50 per cent utilize one or more environmentally-sustainable practice 20 per cent of upland poor HHs report a secure source of water for irrigation and household use	No. of people trained in environmentally sustainable and gendersensitive farming and climate change impacts No. of land tenure instruments facilitated and issued Coverage and availability of portable water for home use No. of small-scale infrastructure, e.g. km of access or farmer to market roads development	Resolution of resource use conflicts in existing laws Climate change implications of upland farming practices Policies/issues not included in current convergence framework of the rural development sector	In CAR target areas and compared with 2010: - Reduction in the number of HHs with annual average income (in real terms) of less than PHP 60,000 to 23 per cent in line with the PDP national target. In INREMP targeted upper river basins: - 25 per cent of the land is under science based land use systems.	In CAR target areas: - 8 Ancestral Domain Titles secured for indigenous peoples. - 170 People's Organizations sustainably manage subprojects. -Forest cover successfully increased by 10,000 ha. - 20 per cent increase in produce sales and 10 per cent increase in real unit prices reported by project beneficiaries after interventions. - 30 per cent increase in the traffic counts on project improved roads. In INREMP targeted upper river basins: - 10 per cent increase in revenue of LGUs and People's Organizations from watershed-based activities through payment for environmental services. - 15 per cent increased incomes from livelihood investments for beneficiaries.	- Climate change implications for upland farming practices. - Emerging policy issues related to the National Convergence Initiative. - National Government: LGU cost-sharing policy.

		Original			Revised at MTR (2012)	
Strategic objectives	Outcome indicators (gender disaggregated)	Outputs indicators (gender disaggregated)	Policy dialogue agenda	Outcome indicators (gender disaggregated)	Output indicators (gender disaggregated)	Institutional/policy objectives
SO2. The entrepreneurial poor in selected rural areas, particularly in the Visayas, and northern and western, southern and eastern, and central Mindanao, have improved access to markets and rural financial and other services (seeds and irrigation) to improve the value chains of agribusiness systems benefiting poor farmers, fisher folk, marginalized groups, women and rural entrepreneurs. [The above wording in the COSOP MTR report was revised somewhat from the original Strategic Objective 2, which only indicated " pursue, maintain and enhance farm related, offfarm/non-farm and/or microenterprise undertakings" in place of the parts underlined above.]	20 per cent of targeted entrepreneurial poor have access to rural credit/micro-finance facilities sustainable practice 20 per cent of upland poor HHs report a secure source and markets 20 per cent of entrepreneurial poor have diversified/expanded their economic undertakings 20 per cent of beneficiaries engaged in agri-based and environment-friendly livelihood endeavors possess improved capacities	No. of entrepreneurial poor famrers and women provided with microcredit No. of viable microenterprises established or strengthened Adaption rate of improved technologies No. & ha of communal irrigation systems constructed/rehabilitated No. of post-harvest facilities constructed/rehabilitated & no. of farmers benefiting No. of relevant national or local policies and/or regulations updated	Terms and conditions of credit delivery Restrictions on microenterprises (e.g. prohibitive minimum capital requirements and collateral loan loss provision) There is SMEs agenda but no microenterprise agenda	In RuMEPP target areas: -50,000 new jobs generated 10,000 of the assisted micro enterprises increase their profitability and are operational after three years. In the 11 areas targeted by Project CONVERGE: - Average income of 32,000 participating smallholders increased in (constant 2,000 prices) by 10 per cent. In RaSSFiP and IRPEP target areas: - Minimum of 10 per cent increase in overall rice	In RuMEPP target areas: - 75 microfinance institutions have lent to 35,000 new micro enterprise borrowers. - 80 per cent of microentrepreneurs trained use the training provided. In the 11 areas targeted by Project CONVERGE: - Participating businesses have created new jobs for 1,000 HHs. - 10,000 target group HHs have improved access to rural infrastructure and production/ processing facilities. - > 30 per cent of the members of the management committees (people's organizations, etc.) are women and >15 per cent indigenous peoples. In RaSSFiP target areas: - 803,000 bags of certified rice seed distributed.	- Conditions under which microfinance institutions operate e.g. minimum capital requirements, collateral, loan loss provision etc. - Policies affecting the establishment and operation of microenterprises. National Government:LGU cost sharing policy. - Emerging policy issues related to the NCI.
				production compared with the baselines on 803,750 ha for RaSSFIP areas and 11,150 ha for IRPEP	In IRPEP target areas: - At least 80 per cent irrigation service fee collection by IAs in CISs,	seeds to paddy farmers Climate change

		Original			Revised at MTR (2012)	
Strategic objectives	Outcome indicators (gender disaggregated)	Outputs indicators (gender disaggregated)	Policy dialogue agenda	Outcome indicators (gender disaggregated)	Output indicators (gender disaggregated)	Institutional/policy objectives
				irrigation schemes.	and 90 per cent by IAs in NISs. - Women account for at least 30 per cent of IA leaders. - 100 per cent of rehabilitated and restored areas are receiving irrigation water and are double cropped annually. - 50 per cent of farmer members' rice production are sold through the IAs.	implications for irrigation schemes. - CIS rationalized amortization scheme.
SO3.* Selected marginalized and poor communities dependent on coastal resources in Bicol, Eastern Visayas, Northern Mindanao, and ARMM have Sustainable access to fisheries and other productive resources in coastal areas, and utilize sustainable coastal resource management practices and diversify livelihood opportunities to meet their basic needs, particularly, food.	5 per cent increase in local fish stock in targeted coastal areas Fish catch per unit of effort increased by 20 per cent 20 per cent of target beneficiaries, including women headed HHs, feed their families three meals a day 20 per cent of fisherman adapt sustainable and environment-friendly fishing techniques	Municipal waters delineated as sanctuaries No. of ha of degraded areas restored No. of fish farms established & fishers trained in improved fishing techniques No. of approved Coastal Resource Management (CRM) plans implemented No. of small-scale infrastructure constructed No. of sustainable enterprise and livelihoods developed to reduce reliance on fishing	Ensure budget allocation for CRM activities Full implementation of the Fishery Code Encroachment on fishing grounds Access rights to inland water bodies and municipal waters Review of policy on foreshore lease and development	- 5 per cent increase in local fish stock in targeted coastal areas; - Fish catch per unit of effort increased by 25 per cent; - 50 per cent of target beneficiaries, including women headed HHs, feed their families three meals a day; - 50 per cent drop in apprehensions due to increased compliance with regulations on resource management; - 25 per cent of project targeted fishermen adopt sustainable and environment friendly fishing techniques.	- Municipal waters delineated as sanctuaries; - No. of ha of degraded areas restored; - No. of fish farms established and fisher folk trained in improved fishing techniques; - No. of approved Coastal Resource Management plans implemented; - No. of small-scale infrastructure constructed (e.g. rock causeways); - No. of sustainable enterprises and livelihoods developed to reduce reliance on fishing.	- Ensure budget allocation for coastal resource management activities Full implementation of the Fishery Code Encroachment on fishing grounds Access rights to municipal waters Review of policy on foreshore lease and development -Ridge to reef natural resources management framework and operationalization.

^{*} The 2009 COSOP indicated that all indicators for Strategic Objective 3 would be revised following the design of CoRFIP which is the only project that will contribute to Strategic Objective 3.

COSOP April 2009 draft (poverty ranking) ^a	COSOP Sep 2009 to Executive Board ^b	NSCB Rank 2009	Province	Region	NMCIREMP	RuMEPP	CHARMP2	RaFPEP RaSSFiP	RaFPEP IRPEP	INREMP	CONVERGE	FishCORAL
	Ranking not available. 20 provinces indicated "X")							Regions V, VI, VIII, X	VI, VIII & X	River basins: Chico; Wahig-Inabanga; Lake Lanao; Upper Bukidnon		
19	Χ	1	Zamboanga del Norte,	IX							Х	
13	Χ	2	Agusan del Sur	Caraga	Х	X				X		
17	Х	3	Eastern Samar	VIII		X						Х
		4	Surigao del Norte	Caraga		X					Χ	Χ
7	Χ	5	Lanao del Sur	ARMM						Х		Х
16	Χ	6	Saranggani	XII		X						
		7	Zamboanga Sibugay	IX							Х	
2	X	8	Masbate	V		X						Х
		9	Davao Oriental	XI								
		10	Surigao del Sur	Caraga	Х	X					X	Х
6		11	Maguindanao	ARMM								Х
		12	Northern Samar	VIII		X		Х				
8	Х	13	Sultan Kudarai	XII								
		14	Apayao	CAR			Х					
		15	Camarines sur	V		X						Х
12	X	16	Lanao del Norte	Х				Х				

COSOP April 2009 draft (poverty ranking) ^a	COSOP Sep 2009 to Executive Boarb	NSCB Rank 2009	Province	Region	NMCIREMP	RuMEPP	CHARMP2	RaFPEP RaSSFiP	RaFPEP IRPEP	INREMP	CONVERGE	FishCORAL
	Ranking not available. 20 provinces indicated "X")							Regions V, VI, VIII, X	VI, VIII & X	River basins: Chico; Wahig-Inabanga; Lake Lanao; Upper Bukidnon		
14	Χ	17	Mt. Province	CAR			Х			Х		
15	Χ	18	Abra	CAR		X	Х					
		19	Misamis Occidental	Χ								
		20	Agusan del Norte	Caraga	X	X					X	Χ
		21	Bukidnon	Χ	Х			Х		Х	Х	
		22	Aklan	VI					Х			
18	Χ	23	Bohol	VII						Х		
1	Х	24	Sulu	ARMM								Χ
		25	Western Samar	VIII		X		X				Х
		26	Antique	VI				X	X			
5	Χ	27	Romblon	IV-B								
10	Χ	28	Camarines Norte	V								
		29	Biliran	VIII		X						
		31	Albay	V		X						Χ
		32	Southern Leyte	VIII								
		34	Sorsogon	V		X						Χ
		35	Leyte	VIIII		Χ		Х				Х
3	Χ	36	Tawi-Tawi	ARMM								
		38	Basilan	ARMM								X

COSOP April 2009 draft (poverty ranking) ^a	COSOP Sep 2009 to Executive Board	NSCB Rank 2009	Province	Region	NMCIREMP	RuMEPP	CHARMP2	RaFPEP RaSSFiP	RaFPEP IRPEP	INREMP	CONVERGE	FishCORAL
	Ranking not available. 20 provinces indicated "X")							Regions V, VI, VIII, X	VI, VIII & X	River basins: Chico; Wahig-Inabanga; Lake Lanao; Upper Bukidnon		
20	Χ	40	Marinduque	IV-B								
		43	Zamboanga del Sur	IX							Х	
		44	South Cotabato	XII		X						
		47	Misamis Oriental	Χ	Х					X	Х	
		49	Kalinga	CAR		X	Х			X		
4	Χ	50	Ifugao	CAR		Х	Х					
11	Χ	52	Capiz	VI					X			
		53	Negros occidental	VI					X			
		55	Catanduanes	V		Х						
9	X	61	Camiguin	Χ								
		62	lloilo	VI					X			
		69	Guimaras	VI					X			
		80	Benguet	CAR			X					

^a COSOP full version, April 2009 draft (only draft available). Appendix VII – National Statistical Coordination Board (NSCB, document not detailed).

^b COSOP Executive Board version, September 2009.

Region numbers/acronyms and names by island group

	Island group: Luzon	•	Island group: Visayas		Island group: Mindanao	
NCR	National Capital Region	VI	Western Visayas	IX	Zamboanga Peninsula	
I	Ilocos Region	NIR/XVIII	Negros Island Region	X	Northern Mindanao	
CAR	Cordillera Administrative Region	VII	Central Visayas	XI	Davao Region	
II	Cagayan Valley	VIII	Eastern Visayas	XII	Soccsksargen	
III	Central Luzon			XIII	Caraga	
IV-A	Calabarzon			ARMM	Autonomous Region in Muslim Mindanao	
IV-B	Mimaropa					
V	Bicol Region					

Overview of loan-financed projects basic information: target group, objectives and components

AR: appraisal report

DD: design document (what used to be called appraisal report)

EB: report submitted to the Executive Board FA: financing agreement

LF: logical framework – normally in both the EB document and AR/DD

Target group, expected beneficiaries	Objectives and outcomes	Components and sub-components	Project areas
NMCIREMP	CSPE comment : The goal statement focuses on reducing the vulnerability and for objectives in AR mentions "increased incomes". It is interesting to see the reference document stated "special emphasis will be given to replicable systems of improved also had what was called "replication indicator", i.e. "Government and non-govern project for replication on a wider scale by 2007."	e to "providing models of replication" in one of a griculture and natural resource management	the objectives. The EB " and LF (EB document)
FA: "The poor and disenfranchised segments of communities resident in the Project Area including (but not limited to) indigenous peoples, marginal fishing families, agrarian reform beneficiary communities, upland dwellers and landless workers." EB: "The poor and disenfranchised communities including indigenous peoples, marginal fisher families, agrarian reform beneficiaries, landless workers, upland dwellers and women"	FA: Goal: "reduction of vulnerability and the enhancement of food security among the Target Group." Purposes: "enabling the Community Institutions in approximately 270 barangays in the Project Area to plan, execute and monitor diverse activities for sustainable productivity enhancement of their natural resource endowment and for expanding livelihoods opportunities" EB: Overall goal: "to reduce the vulnerability and enhance the food security of about 58 500 low-income households (310 000 people) living in the project area. This will be achieved by: (i) promoting/strengthening community institutions of indigenous people, poor upland farmers, agrarian reform beneficiaries, poor fisher families and women's SHGs, making them self-reliant and capable of undertaking their own development activities; (ii) promoting the conservation and improvement of their natural resource base; (iii) improving village infrastructure; (iv) facilitating the representation of indigenous peoples in local councils and the issuance of certificates of ancestral land titles/domain titles to them; and (v) enhancing the responsiveness of LGUs and other service providers to the diversified needs of the community institutions." (AR) Strategic goal: "the vulnerability of the targeted households (indigenous peoples, coastal and lake fishermen, agrarian reform beneficiaries and upland farmers) in the project area is reduced and their food security enhanced." Objectives: (i) poor households in the project area are able to sustain increased food production and household incomes from all sources; (ii) community institutions in all the sitios of the 270 priority barangays, including those in 21 CADC areas, are able to improve the productivity of their natural resources in ways that are sustainable and expand their livelihood opportunities so as to achieve food security, increased incomes and provide models for replication; and (iii) security of tenure by legitimate indigenous peoples over their ancestral domains is obtained and requisite processes ar	1. Community institutions and participatory development 2. Community investments (small rural infrastructure and a reserve fund for micro-finance operations) 3. NRM 4. Support services and studies (provision of socio-economic services, marketing and enterprise development, focused studies that will contribute to reducing the incidence of poverty and increasing HH food and income security in the longer-term, and institutional support to national agencies working in the project area) 5. Support for indigenous people (representation, CADTs/ certificates of ancestral land titles, ADSPPs) 6. Project management	270 barangays in Regions X (Caraga) and XIII (Northern Mindanao)

Target group, expected beneficiaries	Objectives and outcomes	Components and sub-components	Project areas
group (EB) (a) "RaSSFiP "poor paddy farmers in regions 5, 6, 8 and 10, which will otherwise have a deficit in certified inbred seeds for the dry season of 2009"; (b) IRPEP: "target irrigators' associations working on not less than 5,000 ha of CISs selected from the focus provinces of the 2009-2013 Rice Self-Sufficiency Plan, including but not limited to regions 8 and 10, that requested system rehabilitation and mobilized counterpart funds."	RaSSFiP objective: to secure the supply of paddy seeds for CISs in the RaSSFiP Area for the year 2009/2010 cropping seasons. IRPEP objective: to improve productivity and production of irrigated paddy on selected CISs in the IRPEP Area, by strengthening IAs, the rehabilitation of CISs, the provision of farm inputs, marketing and processing facilities. (EB) Overall goal: sustainable food security for paddy farming households in targeted provinces. RaSSFiP objective: increased paddy production in targeted provinces of regions 5, 6. 8 and 10, and other provinces under the 2009-2013 Rice Self-Sufficiency Plan, during the 2009/2010 cropping seasons. IRPEP objective: to improve irrigated paddy productivity and production on selected CISs in the focus provinces under the Rice Self-Sufficiency Plan. (LF/EB) Purpose: to increase production of paddy farmers in CISs and surrounding rain fed areas in targeted provinces" (logframe). (Separate "key objectives" were set for each sub-project)	RaFPEP IRPEP 1. Strengthening irrigators' associations (IAs) 2. Provision of production inputs and related services 3. Rural infrastructure improvement 4. Provision of marketing and processing facilities 5. Programme management	10 (Northern Mindanao) (in reality, RaSSFiP seems to have covered 12-13 regions?) IRPEP: "Including but not limited to Regions 8 and 10" (design report) – criteria were there but they were to be firmed up in PIM.
INREMP			
(EB) "will benefit approximately 220,000 people, the majority from vulnerable and marginalized sectors. The project will also have a particular focus on indigenous peoples and resource-poor communities" (FA) referring to the ADB financing agreement, neither IFAD nor ADB FA with description of target group "Will benefit approximately 220,000 people"		 River basin/watershed management and investment plans Smallholder and institutional investments in conservation and economic productivity enhancement in the forestry, agriculture and rural development sectors Strengthening of river basin and watershed management capacity and related governance mechanisms Project management and support services In addition, activities mainstreaming climate change mitigation to be financed by the Climate Change Fund and the Global Environment Facility. 	Four priority river basins, selected on the basis of their biophysical condition, socioeconomic and conservation values, and state of degradation: (i) Chiko River Basin in CAR; (ii) Wahig-Inabanga River Basin on Bohol Island; (iii) Lake Lanao River Basin in ARMM; and (iv) Upper Bukidnon River Basin in Bukidnon.
CONVERGE			
(EB) " agrarian reform beneficiaries, other smallholders, under- or unemployed rural youth, indigenous peoples, women, and business development partners, including eligible peoples' organizations" (FA) "will directly benefit 300,512 farmer beneficiaries composed of 38,724 agrarian reform beneficiaries and 261,788 other rural workers in 11 agrarian reform community	(EB) Overall goal: contribute to the reduction of poverty incidence in the 10 target provinces of Regions IX, X and Caraga. (FA) Overall goal: contribute to the reduction of poverty incidence in 10 provinces of Regions IX, X and CARAGA through the promotion of sustainable livelihoods activities based on key commodities, e.g. rice, rubber, coffee, cassava and coco, sugar, that are deemed competitive in the Project Area. (EB) Development objective: to enable agrarian reform beneficiaries and other smallholder farmers in the 10 target provinces of Regions IX, X and Caraga to become highly productive and competitive entrepreneurs and contribute to the achievement of broad-based rural economic growth.	 Four components Participatory value chain analysis and planning Integrated smallholder agricultural and rural enterprise development Subdivision of collective certificates of landownership award and facilitation of land transfer programme Project management M&E and KM [there are discrepancies in the component 	Ten provinces in Region IX (Zamboanga del Norte, Zamboanga del Sur and Zamboanga Sibugay), Region X (Misamis Oriental, Camiguin and Bukidnon) and CARAGA (Agusan del Norte, Agusan del Sur, Surigao del Sur and Surigao del Norte)

108

Target group, expected beneficiaries	Objectives and outcomes	Components and sub-components	Project areas
clusters in 10 provinces in Regions IX, X and CARAGA." (LF/EB) "35,000 households and 100 people's organizations in 112 agrarian reform communities"	(FA) Objectives: enable agrarian reform beneficiaries and other smallholders in 10 provinces of Regions IX, X and CARAGA to become highly productive and competitive entrepreneurs and contribute to the achievement of broad-based rural economic growth.	description: FA and EB include component 3., but not in the design document nor LF attached to EB document. It is possible that the design document dated March 2015 was not updated].	Project will target 91 Agrarian reform communities and 50 municipalities in 10 provinces
FishCORAL			
(FA): "The project to contribute to reducing the incidence of poverty of approximately 724,000 people or 188,000 households" (LF/EB) "60 per cent of the targeted 90,596 poor households in the Project area: (a) Increased ownership of household assets by 20 per cent of baseline, and (b) decreased child malnutrition (ages 0-5 years) by 4 per cent from baseline of 24.4 per cent."	(EB, FA, DD) Goal: to contribute to reduction of poverty in the target coastal communities of the targeted bays/ecosystems by 5 per cent from the mean poverty incidence of 42 per cent. (EB, FA, DD) Development objectives are to realize (a) annual income of participating fishing community households increase by 10 per cent from baseline; and (b) employment of women engaged in IGAs increased to 40 per cent from the baseline of 20 per cent. (FA in line).	Three components: 1. Coastal resource management 2. Livelihood development 3. Project management and coordination	11 bays/gulfs from Regions 5, 8 and 13 in Luzon and Visayas, and ARMM. The targeted bays are located in 14 provinces with 103 municipalities or cities bordering the bays/gulfs and 1,098 coastal villages/barangays.

^a The household asset index is used as an indicator of relative poverty (or wealth) in the project area. Malnutrition is an indicator of hunger. It is worth emphasizing that an IFAD project does not need to have explicit "nutrition interventions" (such as nutrition education or the prevention of micronutrient deficiencies) to influence nutrition status. The factors determining nutrition status are multi-sectoral. Any project activities that increase household income or improve household conditions related to food, health, or caring practices have the potential to decrease chronic malnutrition.

b Reduction of incidence of child malnutrition and poverty are Results and Impact Management System (RIMS) indicators of IFAD. They are the mandatory anchor indicators that should be included in all IFAD assisted projects regardless of project type. The RIMS anchor indicators of impact are linked to the Millennium Development Goals (which have been recognized by 189 countries and all of the United Nations agencies) and form a basis for donor harmonization on impact assessment.

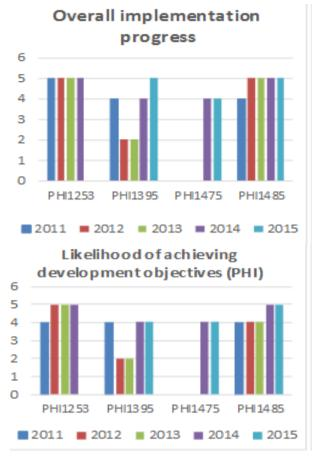
Project status report ratings for selected projects 2011-2015¹

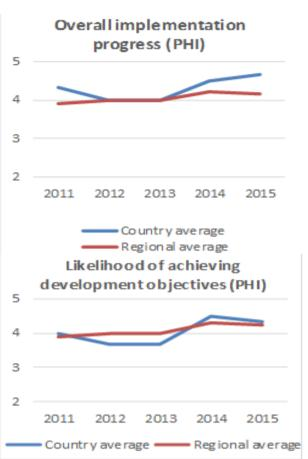
1) Quality of project management

1253 = NMCIREMP; 1395 = CHARMP2; 1475 = INREMP; 1485 = RaFPEP



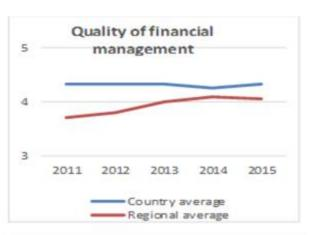
¹ Prepared by APR in October 2015 for the report on the Philippines Portfolio Review 2010-2014.

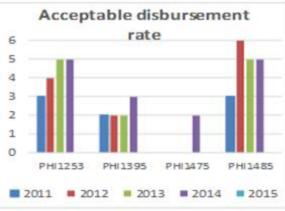


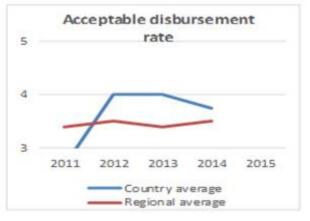


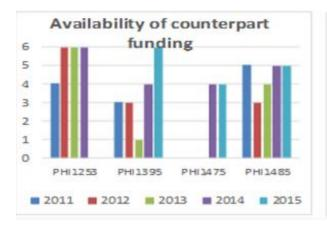
2) Quality of financial management

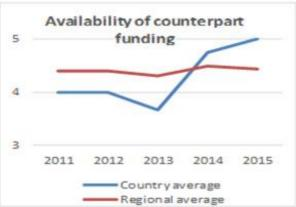


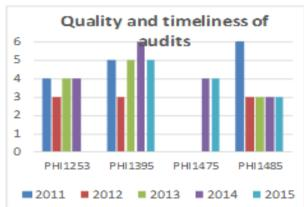




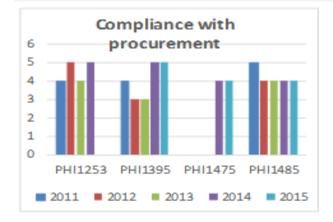




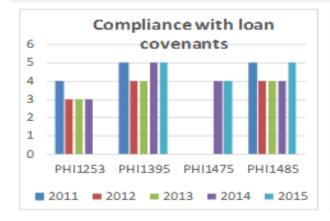


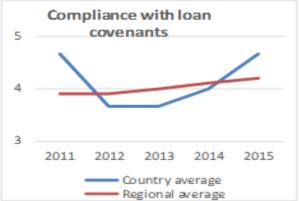




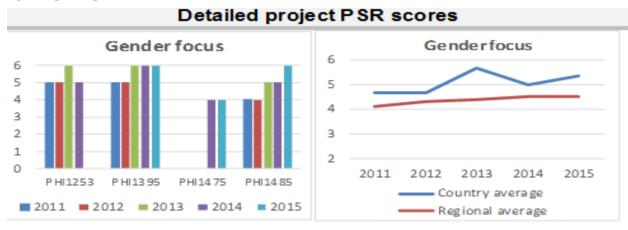


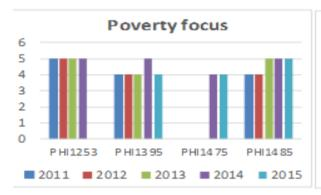


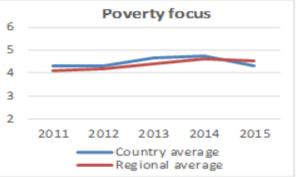


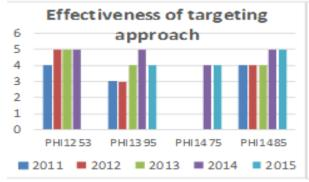


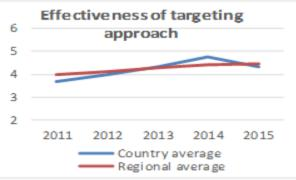
3) Targeting

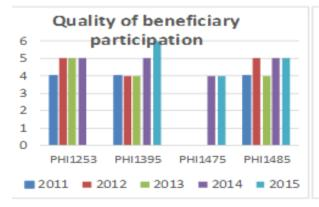


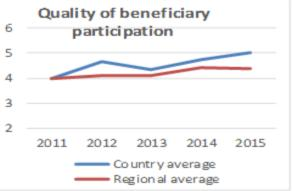








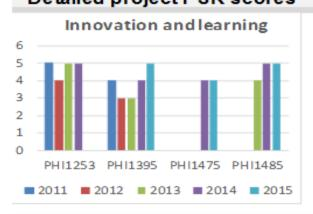


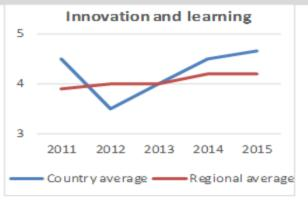


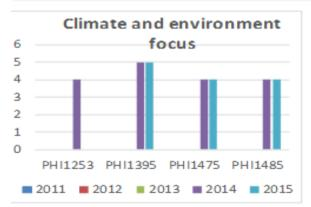
4) Quality of results

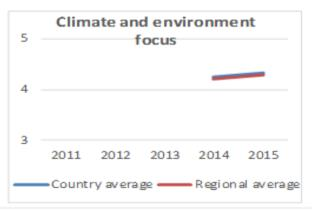
Detailed project PSR scores

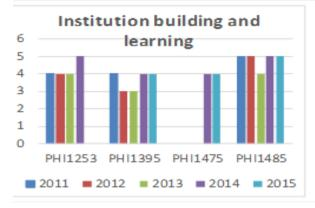
Average country scores

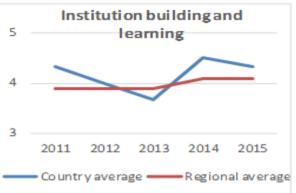


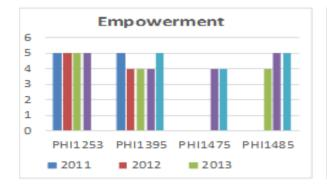


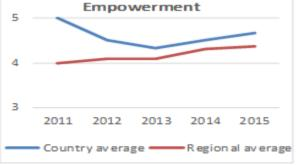












Philippines – loan-financed projects baseline studies, surveys and impact assessments

Document type	Date	Prepared by	Survey methodology	Sample size	Sampling approach	Areas/themes
CHARMP2	-	.			-	
RIMS baseline study	Sept. 2010	Multi-Sectoral Management and Development Corporation	Data was gathered through the use of the RIMS questionnaire (structured questionnaire); Team. 49 including the encoders. The team was divided into two groups consisting of a research associate, three research supervisors, three research assistants and enumerators; Training. One-day orientation of the enumerators on the use of the survey questionnaire was conducted in each province; Data collection: two survey teams were organized to handle three provinces each; Data entry and analysis. Before data entry, the questionnaires passed through rounds of checking and cleaning to ensure completeness and consistencies of the information in all parts of the questionnaire. The data generated was then entered into the IFAD-RIMS prescribed program.	900 households (HHs); 4,780 HHs' members (2,448 males and 2,332 females)	Sampling universe: project area of CHARMP2, which covers 37 municipalities and 170 barangays; The sampling technique in the IFAD RIMS Practical Guidance for Impact Surveys was adopted. This involved a two-stage sampling methodology in which the first stage is the selection of the 30 sample barangays and the second stage is the random selection of the 30 farm HHs for every barangay.	The RIMS questionnaire covers the following items: HH socioeconomic information; survey questions (type of housing; drinking water supply; sanitation, food security; other asset-related questions); anthropometry. It was used to gather and analyse information/data on the following: Asset index (relative poverty/wealth) (HH wealth distribution, type of assets owned; type of animals owned); child malnutrition; food security (hungry seasons); other socioeconomic indicators (source of drinking water; type of sanitation; fuel used for cooking; literacy).
Mid-Term RIMS Study	Feb. 2012	The Planning Monitoring and Evaluation Unit was responsible for the overall supervision and coordination of the study which was implemented by a team of consultants ^c	Use of RIMS questionnaire and organization of Focus Group Discussions for outcome survey; Team: consisting of four consultants and 85 community mobilization officers deployed in CHARMP 2 areas; Training for CHARMP2 Programme Coordination Office, Provincial supervisors, community mobilization officers and the survey lead team including: (a) orientation on RIMS, (b) review and leveling off on the RIMS instrument, and (c) role playing on the administration of the instrument. Data collection. The capacity/willingness of the enumerators were optimized to conduct the survey in their respective community assignments. Daily debriefing was done to monitor flow of activities and identify constraints. Upon the completion of the required number of HH respondents, the accomplished questionnaires were secured and transmitted to the Lead Team; Data entry and analysis. Accomplished questionnaires were subjected to data/cleaning. Few "call-backs" were undertaken to verify answers.	900 HHs	In defining the sample, the procedure stipulated in the IFAD RIMS: Practical Guidance for Impact Surveys of January 2005 was followed; As such, the first step started with the establishment of the sampling universe, which is the overall coverage area of the CHARMP 2. ^e The second involved a two-stage sampling technique wherein (a) 30 clusters were selected and (b) from these clusters, 30 sample HHs were randomly selected. ^f	The survey enabled to gather and analyse information/data on the following: Asset index (Relative Poverty/Wealth) (HH wealth distribution; HHs involved in cultivating farmland and tools used; assets owned by HH; type of animals owned; floor material and number of sleeping rooms; fuel used for cooking); child malnutrition and relationships of malnutrition with: gender of HH heads; literacy of HH heads; wealth index of HHs; HHs exposed to hungry season; food security; other socioeconomic indicators (female/male literacy; access to safe water; adequate sanitation).

Document type	Date	Prepared by	Survey methodology	Sample size	Sampling approach	Areas/themes
Analysis of RUMEPP Mid-Term Outcome Survey Results	Nov. 2011	Larry N. Digal, Consultant	Survey conducted using a questionnaire. Methods used in the paper to analyse effects on performance indicators before and after RUMEPP implementation at midterm include: (i) comparison of frequency counts and means/averages; (ii) test on significance of means (differences in means/averages eg ttest); (iii) relating factors affecting performance through cross tabulations, correlation and regression analysis	Survey conducted among 550 recipients from the six regions and 19 provinces.	In identifying survey respondents for microfinance credit and support (MCS), microenterprises who have availed of microfinance loans from Small Business Corporation accredited microfinance institution for at least two cycles of borrowing were given the highest priority. For microenterprise promotion and development (MEPD), the highest priority was given to microenterprises who have participated in at least two business development service activities/trainings. Convergence respondents who have borrowed for two cycles and participated in at least two business development service activities/trainings were given the highest priority.	Main items covered in the questionnaire: General information (sector; nature of business; level of development; date when the business was established; business registration details); Measures of business activity (average annual sales; average annual costs of sales; average annual operating/overhead costs; business assets size; market for products; No of women employed); business development service particulars; extent of business development service adoption (reasons or constraints for the non – adoption, or low level of adoption of the business development service concepts/technologies acquired from trainings); Effects of business development service on firm's business; General evaluation of the conduct of business development services; Training/activities by the providers Credit particulars Credit affordability, effect on business General credit awareness
Analysis of End-of- Program Outcome Survey Results	March 2013	Enrique E. Lozari, Consultant	Using a modified pre-test/post-test evaluation design, ⁰ the survey was undertaken to determine whether RuMEPP made a difference in the lives of its target microenterprises by comparing the state of some of their known attributes before they obtained assistance from the programme against their current status; The survey design was meant to assess specific outcomes identified in the RuMEPP logical framework matrix; While there was no control groups to be examined, findings from a supplementary qualitative survey to be administered to RuMEPP's client microenterprises were used to understand the extent to which RuMEPP contributed to changes in the outcome indicators affecting its target groups (see annex 1). The survey did not cover all outcome statements included in the RuMEPP logical framework matrix. The excluded parts were to be assessed at some later time using statistics obtained from public records or from internal records maintained by the RuMEPP PMO. ^p		The survey was administered to microenterprises that have received MCS, MEPD and both MCS and MEPD services from RuMEPP since the start of the programme. A sample microenterprises were selected from the list of RuMEPP's microenterprise clients using a two-stage stratified random sampling method. The stratifications were done on the basis the microenterprises' location (RuMEPP reaches 19 provinces all of the country) and type of services received, i.e. MCS, MEPD or both MCS and MEPD.	The survey instrument included questions meant to elicit the respondents' opinion as to the degree by which changes in their operations can be attributed to the assistance by RuMEPP. These questions, which the author believed could generate more effective measures of attribution, were analysed in lieu of the econometric approach used in previous studies. The outcome study measured changes vis-à-vis the baseline situation in key indicators of the Programme logical framework and of the RIMS (see attachment). The standard questionnaire covered the following main areas/themes: (i) general information; (ii) measure of business activity (e.g. average annual sales; volume and sales value; average annual direct cost of sales; average annual indirect costs; asset size; marketing outlets or branches); (iii) business

Document type	Date	Prepared by	Survey methodology	Sample size	Sampling approach	Areas/themes
						development service particulars (e.g. evaluation of business development service; reasons or constraints for non-adoption or low level of adoption of the concepts or technologies imparted by the RuMEPP business development service events; effects of adopting them to firm's business? (iv) Credit particulars (e.g. the effect of RuMEPP's credit on business).
Impact evaluation	2016	IFAD, Strategy and Knowledge Department, based upon the econometric analysis of primary HH survey data from project and control enterprise owners, collected by De La Salle University in 2015.	The analysis of data collected by DLSU was re-elaborated by adopting a different methodology compared to the previous study. In particular, the following criticalities were found in the methodology by the DLSU: The sampling strategy involved randomly selecting districts from within each region stratum, and randomly selecting municipalities from within each district stratum. From within each municipality, barangays (villages) were selected with probability proportional to their number of registered microenterprises; With regard to the project participants, these were only selected from those registered as participating in both project components; There were a large amount of project beneficiaries that did not engage with both of the project components, meaning that this sample is not fully representative of the project population; Few control HHs could be found that had owned a microenterprise during the baseline period but did not own one at the time of data collection. This meant that no appropriate counterfactual are available for similar HHs whose business had ceased during the project's lifetime, leading to 214 of the sampled project HHs being dropped from analysis and only current business owners being retained for comparison. This leaves a final sample of 1,303.	Based on the sampling design, 775 RuMEPP beneficiaries (treatment group) were randomly selected and 742 for non-RuMEPP respondents (control group). The survey was conducted in 4 regions covering 14 provinces. 9	The sampling of the survey used the program beneficiary list as the frame for selecting the respondents. A complex stratified multi-stage design was used for sampling.	

^a The barangay population in the 2007 National Census and Statistics Office (NCSO) Population was used in the construction of the sampling frame.

^b The selection of the sample HHs in the sampled barangays followed the following procedures: (i) Get from the barangay officials the total number of HHs in the sample barangay; (ii) Calculate the sampling interval using the formula: total number of HH/30; (iii) Get the sum of the first two digits of the serial number of any peso bill. The sum of the two digits should be smaller than the sampling interval. If higher, get another peso bill. The sum of first two digits shall be the random start.

^c The Planning Monitoring and Evaluation Unit prepared the survey design/instruments and schedule of activities. It identified sample barangays for the Project Outcome Survey and coordinated with Provincial Coordinators for the identification of key informants. The consultants oriented the enumerators on the RIMS instrument, facilitated Focus Group Discussions for the outcome survey, analysed RIMS data and prepared the report. The community mobilization officers served as enumerators.

d Strategically, the community mobilization officers acted as enumerators; thus, they were not trained on the basics of entry to the community, community mobilization and integration.

The updated population of the 170 barangays (sampling universe) based on the latest Philippine census on population and HH (as of 1 May 2010) was used as sampling frame. The Walk (RW) was found as the most appropriate technique to be used in the selection of HHs within the cluster.

- ⁹ Disproportionate because the sample size used is not determined by the size of the population being observed. This allows equal representation for every barangay. Probability because randomness had to be ensured for every sampling stage.
- ^h Team leader, Irrigation and Post Harvest Engineer, Institutional Development Specialist, Seed Specialist, Gender Specialist and Econometrician/Statistician
- The Part 2 and Part 3 surveys were designed to generate primary and first-hand (farmer HH) information as basis in evaluating the progress of the RaFPEP in terms of outputs, outcomes and impacts as indicated in the updated Programme Logical Framework and appropriate indicators in IFAD's RIMS with reference also to the Project's Detailed Design; and to determine the current socio-economic situation of target beneficiary farmers (women and men) of RaSSFiP and IRPEP and their HHs including their capacity and needs that can be addressed by the projects.
- At stage 1, the 30 sample CIS was allocated to the five study provinces (Northern Leyte, Northern Samar, Western Samar, Bukidnon and Lanao Norte) in Regions 8 and 10 in proportion to the total number of CIS situated within the covered province. Before selecting the CIS to be surveyed, all CIS in each province were first classified into 'small' or 'large' systems according to the number of farmers listed within the CIS. The CIS to be surveyed was identified based on the information on the peace and order situation in the CIS, and accessibility as gathered from the pretest.
- k At stage 2, sample farmer HHs were drawn for each selected CIS using stratified random sampling. Farmers were classified first based on their membership/non membership in IAs, and then according to location within the CIS (upstream, midstream, downstream). Based on constructed listings following the stratification, sample farmers were drawn at random for each subcategory within the selected CIS. The size of the sample for each category was proportionate to the share of total number of farmers in the subcategory to the total allocated sample size in the CIS.
- Community situation and rice production, marketing situation, rice production support systems, irrigation associations (IA) situation, communal irrigation systems situationer.
- ^m CAR (Abra, Kalinga, Ifugao); Bicol (Albay, Camarines Sur, Catanduanes, Masbate and Sorsogon); Eastern Visayas (Biliran, Eastern Samar, Leyte, Northern Samar and Samar); Caraga (Agusan del Norte, Agusan del Sur, Surigao del Norte and Surigao del Sur) and SOCCSKSARGEN (Sarangani and South Cotabato).
- ⁿ Instead of taking adjacent HHs as members of the sample, a few houses were skipped in sampling, by say two or three houses. The choice was arbitrary, but skipping two houses when the sample size needed is only 10 would have already required an enumerator to walk an entire stretch of 30 houses. The modification was introduced to avoid having respondents that all come from the same family.
- ^o A typical pretest-posttest survey is done at two periods: (i) before the start of intervention, where respondents are assessed for baseline information, and (ii) after the intervention, where program recipients are assessed for outcomes. In this current survey, the respondents were asked to recall their baseline information at the same time they were asked to provide their current status. The process was guided, supervised and validated by RuMEPP provincial coordinators to mitigate recall bias.
- P A typical pretest-posttest survey is done at two periods: (i) before the start of intervention, where respondents are assessed for baseline information, and (ii) after the intervention, where program recipients are assessed for outcomes. In this current survey, the respondents were asked to recall their baseline information at the same time they were asked to provide their current status. The process was guided, supervised and validated by RuMEPP provincial coordinators to mitigate recall bias.
- ^qDue to the devastating effect of super typhoon Yolanda, Region 8 was excluded from the survey.
- Detailed information on the development of the sampling method is specified in the document (pages 7-10).

RuMEPP supplementary qualitative survey

Programme-level outcomes and targ	ets
10,000 MEs demonstrate increased profitability and sustained operations 3 years after receiving initial support.	What % share of the respondents reported increased profitability from their baseline levels? What % share of these respondents attributed the improvement to their having availed of services from RuMEPP? What % share of the respondents believed that their business lifespan have increased from their baseline levels? What % share of these respondents attributed the improvement to their having availed of services from RuMEPP?
10,000 MEs generate 50,000 new jobs	What % share of the respondents reported increased levels of employment from their baseline levels? What % share of these respondents attributed the improvement to their having availed of services from RuMEPP?
15,000 MEs graduate from their current levels to the next higher level	What % share of the respondents reported increased level of development from their baseline levels? What % share of the respondents reported increased asset sizes from their baseline levels? What % share of these respondents attributed the improvement to their having availed of services from RuMEPP?
Component-level outcomes and targ	ets: Micro Enterprise Promotion and Development (MEPD
10% annual increase in the number of new, registered MEs in the Programme areas	Not included in this survey / assessment
At least 80% of MEs trained adopt the BDS knowledge, skill, technology imparted to them	What % share of the respondents who availed of MEPD services reported that they have adopted the BDS knowledge, skill, technology imparted to them?
MEs increase their sales by 5% annually through expanded markets and diversified product lines	What % share of the respondents reported increased level of annual sales from their baseline levels? What % share of these respondents attributed the improvement to their having availed of services from
Component level outcomes and term	RuMEPP? What % share of the respondents reported increased number of marketing outlets from their baseline levels? What % share of these respondents attributed the improvement to their having availed of services from RuMEPP?
	ets: Microfinance Credit and Support (MCS)
40 MFIs improve their performance and/or their operational efficiency 10 MFIs improve their productivity	Not included in this survey / assessment.
level and lending performance after 7 years 75 MFIs servicing MEs in Programme areas with 10 setting up branches in target provinces after 7 years	Not included in this survey / assessment Not included in this survey / assessment
SBGFC's microfinance operations become profitable	Not included in this survey / assessment
Component-level outcomes and target 15,000 MEs provided with BDS able	
to avail of the credit services of MFIs	Data is already available

BDS = business development service; ME = microenterprise; MFI = microfinance institution.

List of key persons met

Government (in Manila)

- Melody B. Abarquez, Project and Evaluation Officer, RaFPEP Programme Coordination Office
- Francis Joseph Abello, Water Management Specialist, National Project Coordination Office, DENR
- Maria Cecilia Socorro M. Abogado, Supervising Budget Management Specialist, BMB for FSEPCCMS, DBM
- Eddie Abugan, Project Preparation Division, Foreign-Assisted and Special Projects Service, DENR
- Nelson A. Ambat, International Finance Group, Department of Finance
- Lee T. Arroyo, OIC Executive Director, National Commission on Indigenous Peoples (NCIP)
- Socrates Bartolo, Project Management Division, FSPS, DENR
- Nikki Ann Bermudez, Monitoring and Evaluation staff, NEDA
- Nikkin Beronilla, Policy Monitoring and Social Technology Services, National Anti-Poverty Commission
- Conrad Bravante, Jr., Chief, Project Management Division, Foreign-Assisted and Special Projects Service, DENR
- Aralyn C. Buenafrancisca, Director, Resource Generation Management Services, Department of Trade and Industry
- Patricia Cainghog, M&E Specialist, National Project Coordination Office, DENR
- Rolly Carbon, Project Monitoring and Evaluation Division, Foreign-Assisted and Special Projects Service, DENR
- Percival Cardona, Head Planning, National Project Coordination Office, DENR
- Milva L. Carinan, Agriculture, Natural Resources and Environment Staff, NEDA
- Mariano Catan, Project Coordinator, Irrigated Rice Production Enhancement Project (IRPEP) RaFPEP, National Irrigation Administration
- Leovina Cayao, Head Administration and Finance, National Project Coordination Office, DENR
- Jerry T. Clavesillas, Director III, Bureau of Small and Medium Enterprise Development (BSMED), Department of Trade and Industry
- Violeta S. Corpus, Officer-in-Charge, Monitoring and Evaluation Section, NEDA
- May P. Cruz, Resource Generation Management Services, Department of Trade and Industry
- Lilibeth C. Cuadra, Chief, Budget and Management Specialist, Budget and Management Bureau, Economic Development Sector, DBM
- Jesse T David, Monitoring and Evaluation Staff, NEDA
- Mr Virgilio R. de Los Reyes, Secretary, Department of Agrarian Reform (DAR)
- Edilbert de Luna, Assistant Secretary, Department of Agriculture
- Arnel V. De Mesa, National Deputy Project Director, Philippine Rural Development Project, Department of Agriculture

Ariel Erasga, Social Development Specialist, National Project Coordination Office, DENR

Patrocinio Jude H. Esquerra III, Undersecretary, National Anti-Poverty Commission

Ada A. Estrada, Division Chief, Special Project Coordination and Management Assistance Division (SPCMAD), Department of Agriculture

Dinna Marie R. Estrada, Senior Budget Management Specialist, Performance Monitoring and Evaluation Bureau, DBM

Leo L. Gallego, CDO IV, National Irrigation Administration (IRPEP Institutional Strengthening component)

Dominador Gomez, Regional Commissioner for Western and Northern Mindanao, NCIP (former NMCIREMP staff)

Vilma Gorospe, Assistant Director, Budget and Management Bureau (BMB) for Food Security, Ecological Protection and Climate Change Management Sector (FSEPCCMS), DBM

Mary Edestin Henson, DENR

Stella C. Laureano, Director, International Finance Group, Department of Finance

Aleli F. Lopez-Dee, Monitoring and Evaluation Staff, NEDA

Maria Luisa R. Magbojos, Public Investment Staff, NEDA

Zenaida Cuison Maglaya, Undersecretary, Regional Operations Group, Department of Trade and Industry

Renato P. Manantan, Regional Executive Director, Negros Island Region (ex-RaFPEP Programme Coordinator)

Calixto M. Mangilin, Jr., Public Investment Staff, NEDA

Dinna Manlangit, Monitoring & Evaluation Staff, NEDA

Donalyn Minimo, International Finance Group, Department of Finance

Christopher Morales, Director, Field Operations, Department of Agriculture

Jessica Munoz, Bureau of Fisheries and Aquatic Resources

Rizalyn Nepomoceno, Finance Specialist, National Project Coordination Office, DENR

Herman Z. Ongkiko, Undersecretary, Foreign Assisted and Special Projects, DAR

Mildred F. Ople, Executive Assistant III, DBM

Atty. Emerson Palad, Undersecretary for Operations, Agribusiness and Marketing, Department of Agriculture

Laura Pascua, Undersecretary, Budget Policy and Strategy, Department of Budget Management (DBM)

Chelsie Ann Pascual, Project Development Officer, RaFPEP Programme Coordination Office

Arsenia Perez, Department of Agriculture

Ma. Susana G. Perez, Project Development Officer/Desk Officer for IFAD-Assisted Projects, Department of Agrarian Reform

Joy Perico, Administrative Assistant III, National Project Coordination Office, DENR

Lucienne S. Pulgar, DAR Project Management Service

Sofia Quillope, Project Development Officer, RaFPEP Programme Coordination Office, Department of Agriculture Mark Lester R. Reid, Project and Evaluation Officer, RaFPEP Programme Coordination Office

Maricar Roco, BSMED, Department of Trade and Industry

Chndyli Tara Roger, BSMED, Department of Trade and Industry

Johanna San Pedro, Project Development Specialist, National Project Coordination Office, DENR

Rhonel M. Santos, Monitoring & Evaluation Staff, NEDA

Nheden Amiel D. Sarne, Agriculture, Natural Resources and Environment Staff, NEDA

Ester Aida G. Simbajon, SPCMAD, Department of Agriculture

Eda B. Soriano, Department of Environment and Natural Resources (DENR)

Elvira P. Tan, Division Chief, BSMED, Department of Trade and Industry

Ted T. Terrenal, Chief Budget and Management Specialist, DBM

R. G. Tungpalan, Deputy Director General, National Economic Development Authority (NEDA)

Evelyn L. Valeriano, SPCMAD, Department of Agriculture

Russelle E. Vinoya, Budget Management Specialist I, DBM

International and donor institutions

Praveen Agrawal, Representative and Country Director, World Food Programme

Karen Chua, Southeast Asia Department, ADB

Jose Luis Fernandez, FAO Representative

Carolina V. Figueroa-Geron, Lead Rural Development Specialist, World Bank

Marco Gatti, Principal Evaluation Specialist, Independent Evaluation Department, ADB

Frauke Jungbluth, Sector Coordinator, World Bank

Marzia Mongiorigi-Lorenzo, Unit Head, Project Administration, Environment, Natural Resources and Agriculture Division, Southeast Asia Department, ADB

Kumiko Ogawa, Project Formulation Advisor (SMEs Business Support and Agriculture), Japan International Cooperation Agency

Aristeo A. Portugal, Assistant FAO Representative (Programme)

Maria Theresa G. Quinones, Senior Operations Officer, World Bank

Yuko Tanaka, Senior Representative, Japan International Cooperation Agency

Su Chin Teoh, Country Specialist Southeast Asia Department, ADB

Jinfeng Zhang, Director, Environment, Natural Resources and Agriculture Division, Southeast Asia Department, Asian Development Bank (ADB)

Non-governmental organizations and associations

Dave de Vera, Executive Director, Philippine Association for Intercultural Development (PAFID)

Estrella Dizon-Añonueva, Executive Director, ATIKHA Overseas Workers and Communities Initiative Inc.

Connie G Hina, Chief Technical Director, ACCESS Advisory

Marlene Ramirez, Secretary General, Asia Partnership for the Development of Human Resources in Rural Asia (AsiaDHRRA)

Elena V Rebagay, Policy advisory Officer, Asian Farmers' Association for Sustainable Rural Development (AFA)

Raoul Soctrates Banzuela, National Confederation of Small Farmers' and Fishers' Organizations (PAKISAMA)

Research and training institutions

Kharmina Paolo A. Anit, Researcher, World Agroforestry Centre (ICRAF)

Arma Betuso, Senior Research Associate, International Potato Centre

Regine Joy P Evangelista, Researcher, World Agroforestry Centre (ICRAF)

Digna Orduña Manzanilla, Scientist (Social Science) and Coordinator, Consortium for Unfavorable Rice Environments (CURE), International Rice Research Institute (IRRI)

IFAD staff

Yolando Arban, Country Programme Officer, APR

Vivian Azore, Country Programme Assistant, APR

Tawfiq El-Zabri, Programme Officer, APR

Benoit Thierry, ex-Country Programme Manager for the Philippines, APR

Omer Zafar, Country Programme Manager, APR

Other resource persons

Tony Quizon, consultant

Cordillera Administrative Region (31 March - 6 April 2016)

CHARMP2 Project Support Office, Regional Field Office, Department of Agriculture

Janice Agrifino, IKMU Staff

Nympha Akilith, Planning Monitoring and Evaluation Officer

Joyce Anaydos, Planning Monitoring and Evaluation Officer

George Astudillo, CWCFMA - Forester

Arvin Balageo, Budget Unit Staff

Crislyn Balangen, IKMU Staff

Rose Balio, PC-Benguet Admin Staff

Judelyn Bangnan, Budget Unit Staff

Jake Beta-A, CHARM 2- Admin

Joel Briones, Planning Monitoring and Evaluation Officer

Chester Cayabas, AAIGA component - Rural Finance Officer

Bal Claver, Community Watershed Conservation, Forest Management and Agro-forestry (CWCFMA) component - Coordinator

Reagan Codmos, CWCFMA- Forester

Daniel T. Dalilis, Project Admin Officer

Robert Domoguen, Information and Knowledge Management Unit (IKMU) Coordinator

Cameron P. Odsey, Project Manager, CHARMP2

Francisco Mayapit, Rural Infrastructure Development - Engineer

Michelle Mendoza

Aida Pagtan, Social Mobilization and Participatory Investment Planning component - Coordinator

Charles Picpican, Planning, Monitoring and Evaluation - Coordinator

Sonny Salvacion, Rural Infrastructure Development component - Assistant Coordinator

Isabel Tejo, Planning Monitoring and Evaluation Officer

Leonora Verzola, Agriculture, Agribusiness and Income Generating Activities (AAIGA) component - Coordinator

Maribel Vicente, Admin-Procurement Officer

Jon Ray Waking, AAIGA Staff

CHARMP2 Provincial Coordination Offices (PCOs)

Merand Adehong, Community Development Facilitator, PCO Mount Province

Jornalyn Aglipay, Provincial Agribusiness Facilitator, PCO Kalinga

Consuelo Aligo, PCO Kalinga

Sheina Babkeg, Roving Bookkeeper - PCO Mount Province

Cynthia Rose Backian, Community Development Facilitator, PCO Benguet

Teofilo Badival, AP Benguet, PCO Benguet

Randy Baguitan, Provincial Rural Infrastructure Engineer, PCO Mount Province

Rose Balio, Admin Staff, PCO Benguet

Felicitas Balmores, Institutional Development Officer, PCO Kalinga

Pablo Bayubay, Provincial Supervisor, PCO Kalinga

Isabel Compas, Provincial Agribusiness Facilitator, PCO Kalinga

Greil Danglose, Community Development Facilitator, PCO Mount Province

Aida David, Provincial Agribusiness Facilitator, PCO Mount Province

Victor Degay Jr., Roving Bookkeeper - PCO Mount Province

Mary Ann Fianza, Provincial Rural Infrastructure Engineer, PCO Benguet

Ruben Ganagan, Community Development Facilitator, PCO Kalinga

Dennis Guisoben, AP, PCO Kalinga

Joderick T. Guron, Assisting Professional, PCO Mount Province

Florence Manegdeg, Provincial Supervisor, PCO Mount Province

Benny Mangili, Provincial Agribusiness Facilitator, PCO Benguet

Erniella Napadao, Admin Asst. PCO Mount Province

Gabriel Pacio, Provincial Coordinator - Benguet

Harel A. Padcayan, Admin, PCO Kalinga

Edgar Pandosen, Assisting Professional, PCO Mount Province

Merry Mae Pay-ONG, RB - PCO Kalinga

Beverly Pekas, Provincial Coordinator, Mount Province

April Cyprene Potpoten, Institutional Development Officer, PCO Mount Province

Mir Hazen Sallaya, Provincial Rural Infrastructure Engineer, PCO Kalinga

Patrick Shontogan, PCO Benguet

Aguinaldo Sicnawa, Community Development Facilitator, PCO Kalinga

Rosemarie Tesoro, Provincial Coordinator - Abra Province

Sherry Lyne Tomin, Institutional Development Officer, PCO Benguet

Digna Villanueva, Provincial Coordinator - Apayao

Dolores Wesley, Community Development Facilitator, PCO Benguet

National Commission on Indigenous Peoples

Engr. Bruno Almora, Provincial Engineer, NCIP Benguet Province

Emilia Challongen, Community Affairs Officer, NCIP-CAR Regional Office

Virginia A. Sally, Officer-in-Charge, NCIP Mountain Province

Bayabas (barangay), Sablan (Municipality), Benguet Province (1 April 2016)

Marilyn Albuto, MCWASA, Inc., Monglo, Bayabas

Cornelio Almacen, Barangay Kagawad (Barangay Councillor), LGU-Bayabas

Agustina B. Ambes, Amoric President, Monglo Bayabas

Susana Amboy, Calamay Waterworks, Bayabas, Sablan

Norma Anacioco, KMPC Member, Bulala, Bayabas

Ramon Anacioco, MAO, LGU-Sablan

Suhana Anacioco, KMPC Member, Bulala, Bayabas

Teofilo Anacioco, Punong Barangay (Barangya Captain), Bayabas, Sablan

Arthur C. Baldo, Municipal Mayor, Sablan

Leonor Baron, Amoric TREAS., Bayabas, Sablan

Alexious Bartolome, MCWASA, Inc., Monglo Bayabas

Lolita Bentres, Provincial Agriculturalist, Provincial LGU Benguet

Alma Billy, BBTUFA SEC., Bayabas, Sablan

Michelle Busacay, Municipal Engineer, LGU-Sablan

Helen Cachero, BBTUFA B.M., Bayabas, Sablan

Jerome Calado, PT, Sablan

Cristia Cales, Bayabas Swine Raisers, Bayabas, Sablan

Margaret Cales, Batufa, Bayabas, Sablan

Jeffrey T. Camposaho, MCWASA, Inc., Monglo Bayabas

Jefferson Carame, Barangay Kagawad (Barangay Councillor), Monglo Bayabas

Nicomedes L. Catiguing, Municipal Planning and Development Coordinator, LGU-Sablan

Charles A Ciano, AA IV, Bayabas, Sablan

Marciana Ciano, KMPC Member, Bulala, Bayabas

Ricardo S. Ciano, KMPC Member, Bulala, Bayabas

Wilson Cosme, W/PLGU Benguet, PLGU Benguet

Jefferson Holmar, W/PLGU Benguet, PLGU Benguet

Ermita V. Igme, Amoric Member, Bayabas, Sablan

Julius Lawana, AFA Member, Tinekey, Bayabas

Benjamin Lorena, Bawasa, Calamay

Elmer Macalingay, Businessman (near Baguio)

Prescilla Marcos, Amoric SEC., Bayabas, Sablan

Mario Madayag, AA-VI, LGU-Sablan

Froda Lyn Namoro, Treas Barangay

Juanito Pegado, Barangay Kagawad (Barangay Councillor), Batawil

Andrew Quilino, CAWSO PRES., Bayabas, Sablan

Arlene Quinoan, KMPC Member, Bulala, Bayabas

Glory Tacay, Bayabas Swine Raisers, Bayabas, Sablan

Gilbert Wakat, Goat Raisers Group, Bayabas, Sablan

Meeting with Provincial Management Group, Benguet Province (1 April 2016)

Kolbel H. Acquilapat, LGU-Kibungan

Novina B. Alex, BIPFA Member

Bruno H. Almora Jr., NCIP Benguet

Maria Luisa Baban, Provincial Planning and Development Office

Rose Badival, Provincial Planning and Development Office

Romy Balangay, Provincial Planning and Development Office

Jose Ballagan, Bila Irrigators Community Water Sanitation Association (BICWASA),
President

I-IDIA B Bandro, BIPFA Member

Bila (Barangay), Bokod (Municipality), Benguet Province (2 April 2016)

Peter T. Begawen Jr., LGU Kapangan

Lolit Bentres, Office of Provincial Agriculture, Benguet

Gerardo Beray, MAO, Bokod

Ray S. Beray, LGU Bokod

Evelyn Betres, BIPFA Member

Vincent Biadno

Marlon Binay-An, Barangay LGU

Oliver Binay-AN

Ella M. Calao-AN, Kapya LIG

Gelline P. Calao-AN, BICWASA LIG

Nicomedes Caliquing, MPDC-Sablan

Johnny Carlos, LGU Buguias

E. Camhit, Kapangan

Tuho Chapdian, Provincial Planning and Development Coordinator

Balbina Cobiaran, BIPFA Member

Cornelio Colyong, LGU-Bakun

Agustina Dolteo, BIPFA Member Leo Emilio, Bila Indigenous People Farmers Association (BIPFA), President Mike P. Epie, Provincial Planning and Development Office

Aurea Esmil, BIPFA Member

Aurora Esmil, BIPFA Member

Strawberry Esmil, Community Member

Erlinda Espara, BIPFA /Aduyon Bila Association (ABA)

Maylen Espara, Community Member

Fronus Felix, Bila Bokod

Rubelyin Felix, Provincial Planning and Development Office

Alpha Gattuc, BGY SEC

Valentina A. Jacinto, Kapya LIG

Dalisay Jackfrey, Community Member

Johnny L. Jose, Office of Provincial Agriculture, Benguet

Purita Julian, Provincial Veterinarian, Benguet

Julus TO Kollin, PLGU Benguet

Bernice Labenio, BIPFA Member

Daisy Labenio, BIPFA Member

Concepcion P. Lictag, KTMPC

Crescencia Lozano, LGU Bakun

Colin Lumbican, Provincial Agribusiness Facilitator

Agustina Madilat, BIPFA Member

Diana Magallano, Provincial Planning and Development Office

Rosaline P. Marino, BIPFA Member

Elvira Martin, Bila Bokod

Rita Maxion, BIPFA Member

Andres Noel Mensi, LGU Bokod

Estela Montes, BIPFA Member

Imelda Pacya, BIPFA Member

Gleceria Q. Plan, Community Member

Albert Polkero, Agroforestry People's Organization, Member

Delfin S. Rufino, MA, LGU-Buguias

Cherry Sano, LGU Atok

Maximo Sumale, Benguet Environment and Natural Resource Office, Benguet

Genie Sumali, BIPFA Member

Albia Tampoc, BIPFA Member

Jona Tampoc, BIPFA Member

Nelson Tampoc, Irrigators' Association, President

Leon Tayambong, Community Member

Warina Thomas-Baldazan, Community Member

Kabayan (Municipality), Benguet Province (2 April 2016)

Jocelyn Abad, KFTA Adaoay

Laurence T. Alingoy, ABCD Ambrosio Aguisan, KFFAI

Rita D. Alod, Kabayan Food Terminal Association (KFTA) Adaoay Albert Batanes, Office of Municipal Agriculture

Maurelia Aloste, Morning Shinner LIG

Felicitas P. Atos, KFTA Adaoay Shirley Alingay, GMPC Gusaran

Julie Badival, KFTA Adaoay

Cristina S. Balong, Bashoy

Rogel Kents D. Bastian, Community Development Officer

Sylvia Baucas, Pasco Producers of Coffee Association Inc. (Paprocoai)

Genny Binaliw, Municipal Agriculture Officer

Norma Binay-AN, ABCD

Nelia Budikey, GMPC Gusaran

Martina E. Bugtong, Bashoy Farmers Consumers Cooperative (BFCC) Bashoy

Marcelinda Caslangan, Association of Ballay Community Developers (ABCD)Rosalina Ebas, GMPC Gusaran

Marina Comia, KFTA Adaoay

Judileen Gayaso, LGU Poblacion

Susan Guinoran, BFCC Bashoy Rudy S. Kingay, Gusaran Multi-purpose Cooperative (GMPC), Gusaran Nora Mayomis, Pasco, Choschos, Besang, Dutac (Pachobedu) Group

Flora Lacquias, Morning Shinner LIG

Evita Lorenzo, Morning Shinner LIG

Carol Mablay, Nanang's Touch Group

Maresa Mablay, Nanang's Touch Group

Siana Maging, ABCD

Liza Mangurnong, Nanang's Touch Group

Felomina Masegman, GMPC Gusaran Berry Sangao Jr., Municipal Planning and Development Officer, Kabayan

Cristina Minas, Morning Shinner LIG

Nelly Minas, Morning Shinner LIG

Sario Pangasan, Bashoy Alicia Sinong, GMPC Gusaran

Cherry Songco, KFFAI

Maximo Sumale, Benguet Environment and Natural Resource Office, Provincial LGU, Benguet

Johnny Todiano, Kabayan Federation of Farmers Association Inc. (KFFAI)

Merlyn Torres, PPWD

Tessie Walac, Nanang's Touch Group

Gusaran Multi-purpose Cooperative, Gusaran, Kabayan, Benguet (2 April 2016)

Ginalyn B. Agne Pablo Alingay Jr. Emily Colas Analyn Comising

Loreta Comising Grace Domis
Ostina Ebas Josefa Kising
Marcelina P. Torren Vilma Torren

Sadsadan (Barangay), Bauko (Municipality), Mount Province (3 April 2016)

Alicia Agramos, SASDO

Alecia Allig, Sadsadan Organic Movers Organization (SOMO)

Jocelyn Balao-IN, SOMO Prescilla Bayag-O, SASDO

Julia O. Belien, SASDO

Maribel Besetan, SASDO

Rosita Billion, SASDO

Myrna Botiwtiw, Barangay Secretary

Norma Busay, SOMO

Maria Cabeli, SOMO Teodora Baliga, SASDO

Sylvia Catian, SASDO

Martin Dangpig, SASDO

Renato Dicawan, SASDO

Rosenda Dumarte, SASDO

Bruno Gadiyok, SASDO

Dorothy Habado, SASDO

Paula M. Ladsic, Sadsadan Advocate on Social Development Organization (SASDO)

Arian Langgato, SASDO

Brenda Layyag, SASDO

Romela Lumauig, SASDO

Rufina Madon-AN, SASDO

Rebecca Mangapal, SASDO

Mary Rose P. YA-OS, SASDO

Benigna Paladsik, SOMO

Pacita Pampanico, SASDO

Ely Rose P. Payacda, Office of Municipal Agriculture, Bauko

Jovita Pmapanico, SASDO

Evangeline B. Pomay-O, SASDO

Shirley Satsat, SASDO

Hazel Taynec, SASDO Teresita Wacnag, SASDO

Carolyn Wandalen, MA Bauko

Bayyo (Barangay), Bontoc (Municipality) (3 April 2016)

Agusta Akkang, Bayyo

Nelly Amsiwan, Bayyo

Andres B., Bayyo

Esperanza Backong, Bayyo

Pia Banooy, Bayyo

Gloria Akkong, Bayyo

Lidwina Ayochok, Bayyo

Mary Rose Backang, Bayyo

Joshua Backong, Bayyo

Gaspar Banoog, Bayyo

Marcia Basilan, Bayyo Concepci Binukodon, Bayyo

Afong Bontikey, Bayyo Layad Association
Flora Puyongan, Bontoc NCIP

Jonafe Damayan, Bayyo

Emy Dammit, Bayyo

Alfredo Gon-Ed, Bayyo

Angelita Kia-En, TANOD

Lorna Comising, Bayyo

Mitos Damayan, Bayyo

Wilson Dammit, Bayyo

Renato Falag-Ey, Bayyo

Marion Gun-Ed, Bayyo

Rosita Kuyao, Bayyo

Rossana Kor-Oyen, Bayyo

Marcena Lacri, Barangay Health Worker

Carraclita Largue Bayyo

Junelyn Lacwin, Bayyo Agoustina Angela

Carmelita Lengwa, Bayyo

Vilay, Bayyo

P. Lippad, Bayyo

Elias Longbian, Bayyo

Ana Marie Magwa, Bontoc NCIP

Narlin Obanan, Bayyo Layad Association

Alfreda Ngayya, Bayyo

Diana Peta, Bayyo

Lourdes B. Peta, Bayyo Layad Association

Jocelyn Songduan, TANOD Ursula Ubanan, Bayyo

_

Ruben Ullay, Bayyo

Kadaclan (ancestral domain), Barling (Municipality), Mount Province (4 April 2016)

A. Adcamaig, Lunas Tribal Women Belha Afidchao, Lunas

Alma Alipit, Chupac Legoria Cagyao, Lunas Tribal Women

Clefton Cayaspen, Lunas Agroforestry Melinda Cedullo, Lunas IPMR

Dionie Chungalan, Elder Genesis Chungalan, LGU

Loid Dag-A, Lunas Agroforestry Hilario Fiorogat, Colco IPMR

Grace Kinomon, IPMR Atongya Lagmayao, Lunas Tribal Women

Tito Lomoyog, Lupon, OGO-OG

Saty F. Manao, Lunas Corfingon Nachuli, IPR- OGO-OG

Jonita Patacsil, Lunas Tribal Women

July Pilapil, Lunas Tribal Women

Patrick Pulagan, Barangay Official, Chupac Virginia A. Sally, NCIP-R.O.

Connie Wangdali, PLGU

Ashley Lamaton Sr., IP V President

Barlig municipality, Mount Province (4 April 2016)

Johnny Agpad, Takimchag

Angelica Andawey, FAFAI, Auditor

Grace Apsong, Macalana People's Organization

Roselin Backian, FAFAI SEC Precille Emmodias, MPDC rep.

Enriqueta Focad, Chawaba-SEC

Baltazar Kubaron, People's Organization, member

Magdalena Lapayan, People's Organizations President

Danilo Lucas, Municipal Engineer

Cleofe Nasungan, People's Organizations Secretary

Rogelio Ngaya, Macalana People's Organization

Ceferino Oryan, Municipal LGU Barlig

Toribo A., Punong Barangay (Barangay Captain) - Fiangtin Barangay

Adelyn Watchorna, Halfway Sun People's Organization

Primitiva Witawit, Halfway Sun People's Organization

Bontoc Provincial Management Group (4 April 2016)

Jennifer Aguilang, Provincial LGU Maria AP-Apid, MA-Sagada Julieta Basco, Provincial LGU Heidi Bete, Provincial LGU

Eugene Colian, Provincial LGU Johnny Harry Comafu, Provincial LGU

Lausan, PA

Eva Mila Fana-ANG, Provincial LGU

Fructosa Marrero, MA Sabangan

Jose F. Lampesa, MPDC-Sadanga

Aida Lingbanan, Provincial LGU

Aida P. Sulipa, MLGU Tadian

Carolyn Wandalen, Municipal LGU Bauko

Belong-Manubal (Barangay), Tinglayan (Municipality), Kalinga Province (5 April 2016)

Krissencia Aclinon Alice Agtalon, Belong Legumes

Delia Agtaron Margie Appag

Norma Appag Lingayo Appas, Belong Grace Arca Jesusa Agyao, Man-Ubal

Marilyn Bacot Aurelia Baggiw
Bruce Baggiw, People's Organization Judy Anne Baggiw

President Judy Affile Baggiw

Tollapang Baggiw, Coffee - Belong

Taliman Baggiw, Belong Aida Bangor, Belong

Narciso Balut, Beans LIG Rigina Bucalen

Liggao Banatao Freddie Dunol, Belong

Ignacio Docasao, Belong Swine LIG Marcelina Dawagan, Belong Ginger Ramos Edao, Belong Remco Mamac, Bernabe Emmong

Agar Iswag

Esabel Kilao, Beans LIG

Asic Labaddan, Beans LIG

Tamy Lan-Agan, Punong Barangay

(Barangay Captain)

Eddie Layao, Belong

Sabas Lopez

Eneda Lupa, Beans LIG

Fagkiw Nawa, Belong Coffee

Capsin Ofod, Belong

Baggiw Onawa, Belong

Aclinon Onga, Belong

Ceasar Ongyao, Belong

Rea Ongyao, Belong

Teresa Patang-I, People's Organization,

President

Ricardo Tinson, Belong

Rose Ulao, Man-Ubal

Wilfreda Wacas, Belong Legumes

Belong

Japyee Farsing

Onga Kasi

Armie Labaddan, Belong

Rodel Labaddan, Belong

Mary Layao, Belong

Christina Tiw-An, Belong

Avelina Liw-Agan, Barangay Treasurer

Betty Irene Wacas

Onlayao Lupa, People's Organizations

Member Tiresa Lupang

Nestor Ogngar

Cecilia Onawa, Belong

Judith Onga, Beans LIG

Laisylyn Ongyao, Swine Raiser

Ensa Patang-I, Ginger LIG

Tasing Piclet, Ginger LIG

Ammao Regiemar, Belong

Kassam Ucod

Lubuagan Municipal LGU (5 April 2016)

Natividad Acosta, Swine LIG Treasurer, Mabilong

Ailleen Melody E. Alya-On, MPDC, Municipal Action Officer

Leonida Alya-ON, People's Organizations President Mabongtot Coffee Growers -Upper UMA

Teddy Bastag, Mabilong Coffee Growers

Charisma O. Dickpus, Municipal LGU Lubuagan

Amerigo Gumilam, OIC -MLGU Agriculture Office

Whistle Luces, Irrigators' Association, Mabilong

Angela Omnas, People's Organizations President Agroforestry -Upper UMA

Freddie Pagyao, Irrigators' Association, Mabilong

Virginia SAGA-OC, People's Organizations Treasurer, MAGMAG-AN UPper Blacksmith

Imelda Tallog, Scoda Secretary, Mabilong

Ebort Tumacdang, Irrigators' Association, Mabilong

Kalinga Provincial Management Group (6 April 2016)

Arcely Abayen, Provincial Planning and Development Office staff

Juliana Aclam, APA

Victor Aglipay, MPDC, Pasil

Alice Busiley, Provincial Planning and Development Office Kalinga

Lolita Camma, Provincial Planning and Development Office Kalinga

Emmanuel Castro, Provincial Planning and Development Office Kalinga

Clodelia Dannang, Provincial Planning and Development Office Kalinga

Antonio Gammod, MPDC, Tanudan

Ailleen Melody E. Alya-On, MPDC, Municipal Action Officer, Lubuagan Municipality

Ronald Merin, ENRO

Flordeliza G. Moldero, OIC PPDC

Ronel Salon, Provincial Planning and Development Office staff

Dominador Tumbali, Refo Committee

Region X (Northern Mindnao) (8-13 April 2016)

DAR Region X (Cagayan de Oro) (8 April 2016)

Eddie C. Agac-ac, Assistant Regional Director for Technical Advisory Support Services DAR Region X

Teresita Depenoso, Assistant Regional Director for Operations, DAR Region X

Catalino Dimarucut, Engineer II, DAR Bukidnon Province

Engr. Dodoy Cansancio, Senior Agrarian Reform Programme Officer, DAR Region X

Engr. Arsenio Ladera, Chief Agrarian Reform Programme Officer, DAR Misamis Oriental Province

Z. Macadindang, Provincial Agrarian Reform Programme Officer II, Misamis Oriental Province

Faisa A. Mambuay, Regional Director, DAR Region X

Engr. Norberto R. Paquingan, Provincial Agrarian Reform Officer II, DAR Bukidnon Province

Phoebe I. Noval, Chief Agrarian Reform Programme Officer, DAR Bukidnon Province

Lelia R. Oriella

Henry Salada, Engineer II, DAR Misamis Oriental Province

Cecille Veloso, OIC Chief Agrarian Reform Programme Officer, DAR Region X

National Irrigation Administration (NIA), Region X

Belna M. Acobo, NIA - Bukidnon IMO, Supervising Irrigators Development Officer/IRPEP IAS / Gender incharge

Jimmy L. Apostol, NIA - Region X, Acting Regional Manager

Al S. Capundag, NIA - Bukidnon IMO, IRPEP Project in-charge/ Pangantucan CIS

Oscar S. Capundag, Jr., NIA - Bukidnon IMO, Institutional Development Officer -A/ assigned in Danggawan CIS

Aguinaldo Y. Cruz, NIA - Bukidnon IMO, Acting Division Manager

Kienzel Glenn B. Perez, NIA - Bukidnon IMO, Institutional Development Officer -A/ assigned in Sawaga-simaya CIS

Aiko M. Guillero, NIA - Region X, Sr. Computer Services Programmer/IRPEP M&E in charge

Vicente Q. Haro, Jr., NIA - Bukidnon IMO, IRPEP Project in-charge/ Sawaga-Simaya CIS

Elpidio D. Lucernas, Jr., NIA - Bukidnon IMO, Sr. Engineer - A/IRPEP Rural infra in charge

Artemia A. Madrid, NIA - Bukidnon IMO, Eng'g assistant - A/IRPEP Rural infra project monitoring in charge

Neraldine N. Peniones, NIA - Bukidnon IMO, Clerk Processor-B/IRPEP M&E Incharge, Bukidnon IMO

Sarah S. Ramos, NIA - Region X, Institutional Development Officer - A/IRPEP irrigators' association development component and gender focal person

Ruel M. Siem, NIA - Bukidnon IMO, Institutional Development Officer-A/assigned in Pangantucan CIS

Leonila E. Tenestrante, NIA - Region X, Acting Division Manager, Engineering and Operation Division

Abelardo C. Yandug, NIA - Bukidnon IMO, Institutional Development Officer -A/assigned in Pangantucan CIS

Irrigators' Associations met

BARFIA / Pangantukan CIS, Pangantukan

Danggawan Irrigators' Association/Danggawan CIS, Maramag

LASSCIA/Sawaga-Simaya CIS, Malaybalay

SILFIA / La Fortuna CIS, Impasug-ong

Region VI (Western Visayas) (14-16 April 2016)

National Irrigation Administration staff - Region VI

Randy C. Alipis, Acting Division Manager, IMO, NIA-Antique

Joy A. Babiera, Regional IA Strengthening Coordinator, NIA-Region VI

Ma. Elena T. Basco, Regional IRPEP Coordinator, NIA-Region VI

Harni B. Jungco, Engineer A, Irrigation Management Office (IMO), NIA-Antique

Ian Kirby C. Magtulis, IDO-A, IMO, NIA-Antique

Ann Gille Millamena, Admin Aide 1, IMO, NIA-Antique

Irvin Millondaga, Engineer B, IMO, NIA-Antique

Mae Gwendolyn D. Opiña, IDO-A, IMO, NIA-Antique

Luis Soven Jr., Institutional Development Officer (IDO-A), NIA-Antique

Christine Joy V. Villovan, Engineering Assitant B, IMO, NIA-Antique

Region VIII (Eastern Visayas) (14-16 April 2016)

Ruth B Abadiano, AG II, Region VIII, Department of Agriculture

Leah Advento, Institutional Development Officer, NIA

Jennifer A. Andoque, Institutional Development Officer, NIA

Edwin T. Briones, Sr. IDO A, Leyte IMO, NIA

Rosalinda Caballes, Auditor, Manloy-Barayong Irrigators Association Inc.

Teodoro V. Cinco, President, Sta. Elena Irrigators Service Association

Clinia Cinco-Eusores, Supervising GOO, NFA Region VIII

Alejandro Culibar, OIC, Eastern-Western IMO, NIA

Monalisa J. Cuna, Sr. IDO, Eastern-Western IMO, NIA

Noel Dosmanos, Engineer A, Northern Samar IMO, NIA

Jenet C. Duma, Secretary, Sta. Elena Irrigators Service Association

Charisa Q. Egcasenza, Senior Processor, Accounting A, NIA

Teresita O. Elona, Treasurer, Sta. Elena Irrigators Service Association

Edita V. Enderez, IA Strengthening, Coordinator, NIA Region VIII

Damio Flores, Treasurer, Manloy-Barayong Irrigators Association Inc.

Rizalina Gallarde, Principal Engineer A, Eastern-Western IMO, NIA

Erwin G. Gerilla, Engineer A, Leyte IMO, NIA

J Alvin Juntilla, Vice President, Sta. Elena Irrigators Service Association

ohn F. Llanto, IRPEP Coordinator, NIA Region VIII

Irmingardo G. Lumpas, Supervising IDO, NIA

Catherine G. Macanip, Sr. Engineer A, Leyte Irrigation Management Office (IMO), NIA

Rodel G. Macapañas, SSRS, Region VIII, Department of Agriculture

Karen C. Mades, Research Assistant B, NIA

Jesus A. Magayon, President, Loog CIS

Dalmacio L. Pajanustan, TS III, Agricultural Training Institute, Region VIII

Carlota L. Palce, Vice President, Manloy-Barayong Irrigators Association Inc.

Jose P. Picorro, Research Assistant B, NIA

Romeo G. Quiza, Regional Manager, NIA Region VIII

Leo Reamillo, Secretary, Manloy-Barayong Irrigators Association Inc.

Violeto N. San Pedro, President, Manloy-Barayong Irrigators Association Inc.

Jaime Udtohan, Institutional Development Officer, NIA

Presentacion L. Yee, IRPEP M&E Evaluation Coordinator, NIA Region VIII

Florie Ann N. Ymana, IDS Chief, NIA

Fisher folks and BFAR Meeting, Bislig Barangay, Tanauan (municipality), Leyte Province

Conchita Almeriya, Member, BALSA

Maria Luz Caonte, President, Bislig Aqualeaders Servants Association (BALSA)Susan Miranda, AT-Fisheries, LGU-Tanauan

Iris Estrada, SEC, BALSA

Sin Forosa-Casilan, Auditor, BALSA

Juanita Lerios, BOD, BALSA

Merlyn Nueva, VP, BALSA

Ronwaldo, Member, BALSA

Marietta Silvio, Member, BALSA

Bureau of Fisheries and Aquatic Resource (BFAR), Region VIII

Juan Albaladejo, Regional Director, BFAR Region VIII

Rodolfo Contio, Fisheries Livelihood Tech/National Stock Assessment Coordinator, BFAR Region VIII

Nelia Gabon, Provincial Fisheries Officer, BFAR Leyte

Josteris Granali, Assistant Regional Director, BFAR Region VIII

Viodela Pen, CRM Section Chief/Asst Fish Coral Focal Person, BFAR Region VIII

Bibliography

IFAD documents (General)

- 2005. Country Technical Note on Indigenous Peoples' Issues: Republic of the Philippines.
- 2006. IFAD Strategic Framework 2007-2010, Enabling the rural poor to overcome poverty, Executive Board, 89th session, Rome, 10-14 December 2006.
- 2006. IFAD policy on targeting.
- 2008. IFAD's response to the food price increases (REPL.VIII/3/R.4).
- 2011. IFAD Strategic Framework 2011-2015.
- 2011. Evaluation Policy.
- 2015. Evaluation Manual Second Edition.

Annual Portfolio Review reports: Asia and the Pacific Division

Documents related to IFAD country programme in the Philippines and projects

- 1999. Republic of the Philippines: Country Strategic Opportunities Paper.
- 2009. Republic of the Philippines: Country Strategic Opportunities Programme.
- 2010. Country programme review: 2010-2014.
- 2012. Mid-term review of COSOP.
- Annual Country Programme Review workshop proceedings/reports.
- Northern Mindanao Community Initiative and Resource Management Project: project completion report; immediate impact assessment report.
- Rural Microenterprise Promotion Programme (RuMEPP): appraisal report; financing agreements and amendments; supervision mission reports; mid-term report; project completion report.
- Second Cordillera Highland Agricultural Resource Management Project: technical review committee report; appraisal report; financing agreements and amendments; supervision mission reports; mid-term report; baseline survey report (2010); RIMS survey report (at MTR, 2012); outcome survey report 2015.
- Rapid Food Production Enhancement Programme (RaFPEP): joint ADB/FAO/IFAD/World Food Programme fact finding and initial programme design mission aide memoire (June 2008); quality assurance review meeting minutes; appraisal report; financing agreements and amendments; monitoring validation mission reports (RaSSFiP); supervision mission reports (IRPEP).
- Integrated Natural Resource Management Project (INREMP): project design report: design completion, September 2011; quality assurance meeting record.
- Convergence on Value Chain Enhancement for Rural Growth and Empowerment Project (CONVERGE): project design document.
- Fisheries, Coastal Resources and Livelihood Project (FishCORAL): detailed design document.
- Moving up innovations to scale. IFAD, Manila. 2014.
- A decade of sharing and learning: IFAD knowledge and Learning Market in the Philippines (not dated).

IFAD evaluation reports

- 2002. Rural Micro-enterprise and Finance Project: Interim Evaluation.
- 2007. Cordillera Highland Agricultural Resource Management Project: completion evaluation.
- 2012. Northern Mindanao Community Initiative and Resource Management Project (NMCIREMP): Project performance assessment.
- 2015. Corporate-level evaluation: IFAD's engagement in fragile and post-conflict states and situations.
- 2016. Rural Microenterprise Promotion Programme: Project Performance Evaluation.

Government of the Philippines

Department of Agriculture Annual Report 2013.

Department of Budget and Management of the Republic of the Philippines, Sectoral distribution of Public Expenditures 2011-2013.

Philippines Department of Agriculture, Annual Report 2014.

Government of the Philippines. Philippines Development Plan 2011-2016.

National Economic and Development Authority, Philippine Development Plan 2011-2016, Mid-Term Update.

National Economic and Development Authority. Mindanao Strategic Development Framework 2010-2020.

National Economic and Development Authority, ODA Portfolio Review Report. 2015.

Philippines Statistics Authority, population projections.

Philippines Statistics Authority, Special Report - Highlights of the 2012 Census Of Agriculture. 2012.

Philippines Statistics Authority website. Accessed in February 2016.

National Statistical Coordination Board, press release "Fishermen, Farmers and Children remain the poorest basic sectors".

2000 Census of Population and Housing, conducted by the National Statistics Office.

National Statistical Coordination Board, 2012 Full Year Official Poverty Statistics. 2013.

Other documents

Aquino, Albert P., Princess Alma B. Ani and Meliza A. Festejo. 2013. <i>An Overview of</i>
Policies and Public Sector Investments in Philippine Agriculture. Food and Fertilize
Technology Centre for the Asia and Pacific Region: Agricultural Policy Articles.

Asian Development Bank. 2007. Country Diagnostics Studies Philippines: Critical Development Constraints Economics and Research Department.
2006. Paper: Public Accountability In Official Development Assistance: The Philippines' Delivering On Commitments And Achieving Results.
2009. Poverty in the Philippines: Causes, Constraints, and Opportunities.
2013. Civil Society Briefs – Philippines.

_____. 2013. Country Operations Business Plan: Philippines 2013-2015

Broad-based Strategies for Food Security and the Changing World Food Markets: Food Security Strategies Forum (13-14 March 2012). Documented by Rapid Food Production Enhancement Programme (April 2012).

Food and Agriculture Organization of the United Nations (FAO). 2015. The Impact of Natural Hazards and Disasters on Agriculture and Food Security and Nutrition: A Call for Action to Build Resilient Livelihoods, May 2015.

Inocencio, Arlene, David Cristina and Briones Roehelano (not dated). A Rapid Appraisal of the Irrigation Programme of the Philippine Government.

International Labour Organization. 2014. Gender Equality in the Philippines.

Organisation for Economic Cooperation and Development (OECD), OECD Investment Policy Reviews: Philippines 2016, Philippine reform environment: Successes and challenges.
2016. Economic Outlook for Southeast Asia, China and India 2016: Enhancing Regional Ties.
Investment Policy Reviews: 2016 Philippine reform environment: Successes and challenges.
Social Institutions and Gender Index 2014.
United Nations Convention against Corruption. 2012. UN Convention Against Corruption Civil Society Review: Philippines, 2012.
United Nations Development Programme (UNDP), country pages.
Human Development Report 2014.
Human Development Report, 2013.
Economic and Social Commission for Asia and the Pacific, Overview of Natural Disasters and their Impacts in Asia and the Pacific 1970-2014.
World Bank, World Development Indicators.
2005. The Mindanao Conflict in the Philippines: Roots, Costs, and Potential Peace Dividend, Paper 24, February 2005.
2007 Technical Working Paper: Philippines: Agriculture Public Expenditure Review 2007.
2007. Philippines Agriculture: Public Expenditure Review, 2007.
2009. Technical Working Paper: Land Reform, Rural Development and Poverty in the Philippines: Revising the Agenda.
Independent Evaluation Group. 2013. The World Bank Group and the Global Food Crisis: An Evaluation of the World Bank Group Response. June 2013.
2014. Analytical and Advisory Assistance for Agriculture and Rural Development in the Philippines (Agricultural Productivity and Agribusiness): a Synthesis Paper (2011) reported in document 74097-PH Project Appraisal Document for the Philippines Rural Development Project, July 2014.
2016. Philippine Economic Update Moving Full Speed Ahead: Accelerating Reforms to Create More and Better Jobs, April 2016.
2014. Country Partnership Strategy for the Republic of the Philippines (2015-2018).
World Economic Forum. 2015. Global Gender Gap Report.

World Food Programme (WFP). 2016. Country Brief, March 2016.





Independent Office of Evaluation



Independent Office of Evaluation
International Fund for Agricultural Development
Via Paolo di Dono, 44 - 00142 Rome, Italy
Tel: +39 06 54591 - Fax: +39 06 5043463
E-mail: evaluation@ifad.org
www.ifad.org/evaluation

www.twitter.com/IFADeval

You

www.voutube.com/IFADevaluation



IFAD internal printing services